

Red Bull Ring International GT Open Free Practice - 3



Cls	<u>N°</u>	Entrant/Team	<u>Nat</u>	<u>Driver 1</u>	<u>Nat</u>	<u>Driver 2</u>	<u>Nat</u>	<u>Vehicle</u>	Cat	Cls	<u>Laps</u>	<u>Best</u>	<u>Time</u>	<u>Gap</u>	Interval	Km/h
1	91	Team Baron Motorsport	AUT	Ernst Kirchmayr	TUA	Philipp Baron	TUA	Ferrari 488 GT3 Evo	AM	1	23	11	1:30.084			172.8
2	65	Team Motopark	DEU	Heiko Neumann	DEU	Timo Rumpfkeil	DEU	Mercedes AMG GT3 2020	AM	2	20	15	1:30.377	0.293	0.293	172.3
3	911	GetSpeed	DEU	Axel Blom	E E	Steve Jans	ž	Mercedes AMG GT3 2023	PROAM	1	21	10	1:30.398	0.314	0.021	172.2
4	777	Olimp Racing	Pol	Marcin Jedliński	P.O.	Karol Basz	- Po	Audi R8 LMS 2018	PROAM	2	21	15	1:30.532	0.448	0.134	172.0
5	38	Kessel Racing		Nicolò Rosi	₩ ₩	Niccolò Schirò	€	Ferrari 296 GT3	PROAM	3	18	17	1:30.647	0.563	0.115	171.8
6	8	Il Barone Rampante	Ę	Giuseppe Cipriani	€			Lamborghini Huracan GT3 EVO	AM	3	16	11	1:30.667	0.583	0.020	171.7
7	27	AF Corse	Ę	Marco Pulcini	≝	Eddie Cheever III	Ę	Ferrari 296 GT3	PROAM	4	26	14	1:30.822	0.738	0.155	171.4
8	786	GetSpeed	DEU	Kiki Sak Nana	ž ž	Adam Osieka	DEU	Mercedes AMG GT3 2023	AM	4	27	5	1:31.079	0.995	0.257	170.9
9	25	AF Corse	Ę	Alessandro Cozzi	€	Giorgio Sernagiotto	€	Ferrari 296 GT3	AM*	5	16	8	1:31.187	1.103	0.108	170.7
10	66	Greystone GT	88 N N N N N N N N N N N N N N N N N N	Stewart Proctor	1	Lewis Proctor	5	McLaren 720S GT3	PROAM	5	26	22	1:31.345	1.261	0.158	170.4
11	88	AF Corse	₫	Gino Forgione	₩ #	Andrea Montermini	Ĕ	Ferrari 488 GT3 MY 2020	AM*	6	24	22	1:31.353	1.269	0.008	170.4
12	84	Altitude Racing by Optimum Motorsport	SBR NA	Andrew Gilbert	100	Fran Rueda	© as	McLaren 720S GT3	PROAM	6	24	5	1:31.399	1.315	0.046	170.3
13	5	Olimp Racing	N N	Stanislaw Jedliński	Z Z	Krystian Korzeniowski	<u> </u>	Ferrari 296 GT3	AM	7	22	2	1:31.496	1.412	0.097	170.2
14	54	CBRX by SPS	DEU	Dexter Müller	# #	Yannick Mettler	# #	Mercedes AMG GT3	PROAM	7	25	24	1:32.497	2.413	1.001	168.3
15	007	Street-Art Racing	BEL	Jahid Fazal-Karim	AP.	Pascal Bachmann	# #	Aston Martin GT3 AMR MY2019	AM	8	24	21	1:32.675	2.591	0.178	168.0
16	33	Bonaldi Motorsport	Ę	Miloš Pavlović	SR SR	Sanporn Jao-Javanil	垂	Lamborghini Huracan GT3 EVO2	PROAM	8	23	16	1:32.817	2.733	0.142	167.7
17	61	AF Corse	Ĕ	Jean-Claude Saada	nsa	Conrad Grunewald	nsa	Ferrari 488 GT3 MY 2020	AM*	9	25	14	1:33.058	2.974	0.241	167.3

* PENALTIES

CAR 84 TIME 1:32.398 DELETED TRACK LIMITS AT T 9

CAR 88 TIME 1:33.255 DELETED TRACK LIMITS AT T 10 + NEXT LAP

CAR 66 TIME 1:35.954 DELETED TRACK LIMITS AT T 9

CAR 27 TIME 1:32.731 DELETED TRACK LIMITS AT T 9

CAR 786 TIME 1:31.450 DELETED TRACK LIMITS AT T 9

CAR 911 TIME 1:31.146 DELETED TRACK LIMITS AT T 9

CAR 54 TIME 1:35.535 DELETED TRACK LIMITS AT T 9

CAR 27 TIME 1:39.065 DELETED TRACK LIMITS AT T 9

CAR 007 TIME 1:33.295 DELETED TRACK LIMITS AT T 9

CAR 33 TIME 1:36.247 DELETED TRACK LIMITS AT T 9

CAR 54 TIME 1:35.108 DELETED TRACK LIMITS AT T 9

CAR 91 TIME 1:31.317 DELETED TRACK LIMITS AT T 9

CAR 84 TIME 1:31.759 DELETED TRACK LIMITS AT T 9

CAR 38 TIME 1:32.721 DELETED TRACK LIMITS AT T 9

CAR 61 TIME 1:34.318 DELETED TRACK LIMITS AT T 9

Track Temp: 36.2 °C Air Temp: 26.5 °C Humidity: 44 % Track Status: DRY Published at:....

Race Director: Neus Santamaría Sanromà

DPB-0819-ESP/CAT

Timekeeper:

Luis García JOB-1605-ESP/M



















Red Bull Ring International GT Open Free Practice - 3 Provisional Results



Race Director: Neu	sus Santamaría Sanromà				Ti	mekeeper:	0	Luis García	
Published at:		Track Temp:	36.2 °C	Air Temp:	26.5 °C	Humidity:	44 %	Track Status:	DRY
CAR 25 TIME 1:31.413 DELETED TRACK LIMITS AT T	9								
CAR 84 TIME 1:32.966 DELETED TRACK LIMITS AT T									
CAR 54 TIME 1:33.458 DELETED TRACK LIMITS AT T									
CAR 38 TIME 1:30.608 DELETED TRACK LIMITS AT T									
CAR 27 TIME 1:31.802 DELETED TRACK LIMITS AT T									
CAR 84 TIME 1:33.272 DELETED TRACK LIMITS AT T									
CAR 88 TIME 3:31.471 DELETED TRACK LIMITS AT T									
CAR 007 TIME 1:32.489 DELETED TRACK LIMITS AT 1									
CAR 61 TIME 1:34.827 DELETED TRACK LIMITS AT T									
CAR 27 TIME 1:32.119 DELETED TRACK LIMITS AT T									
CAR 84 TIME 3:11.740 DELETED TRACK LIMITS AT T									
CAR 777 TIME 1:32.184 DELETED TRACK LIMITS AT 1									
CAR 54 TIME 1:34.483 DELETED TRACK LIMITS AT T	9								
CAR 25 TIME 1:37.059 DELETED TRACK LIMITS AT T	1								
CAR 38 TIME 1:32.103 DELETED TRACK LIMITS AT T									
CAR 007 TIME 1:34.836 DELETED TRACK LIMITS AT 1	Т9								
CAR 27 TIME 1:33.069 DELETED TRACK LIMITS AT T	9								
CAR 777 TIME 1:33.757 DELETED TRACK LIMITS AT 1	Т9								
CAR 786 TIME 1:31.169 DELETED TRACK LIMITS AT 1	T 9								
CAR 007 TIME 1:32.983 DELETED TRACK LIMITS AT 1	Т9								
CAR 27 TIME 1:32.019 DELETED TRACK LIMITS AT T	9								
CAR 777 TIME 1:33.412 DELETED TRACK LIMITS AT 1	Т9								
CAR 54 TIME 1:33.374 DELETED TRACK LIMITS AT T	9								
CAR 8 TIME 1:31.600 DELETED TRACK LIMITS AT T 9	3								
CAR 25 TIME 1:32.579 DELETED TRACK LIMITS AT T	9								
CAR 27 TIME 1:38.705 DELETED TRACK LIMITS AT T	9								
CAR 61 TIME 1:35.021 DELETED TRACK LIMITS AT T	9								
CAR 33 TIME 1:43.062 DELETED TRACK LIMITS AT T	.9								
CAR 777 TIME 1:34.718 DELETED TRACK LIMITS AT 1	Т9								
CAR 8 TIME 1:32.103 DELETED TRACK LIMITS AT T 9	9								
CAR 786 TIME 1:31.207 DELETED TRACK LIMITS AT 1	Т9								
CAR 61 TIME 1:33.725 DELETED TRACK LIMITS AT T	.9								
CAR 88 TIME 1:32.858 DELETED TRACK LIMITS AT T	9								
CAR 777 TIME 1:31.461 DELETED TRACK LIMITS AT 1									
CAR 8 TIME 1:31.801 DELETED TRACK LIMITS AT T 9	9								
1.020 III.									





DPB-0819-ESP/CAT

















Red Bull Ring
International GT Open
Free Practice - 3
Provisional Results



CAR 61 TIME 1:33.717 DELETED TRACK LIMITS AT T 9 CAR 88 TIME 1:31.725 DELETED TRACK LIMITS AT T 9 CAR 38 TIME 1:30.604 DELETED TRACK LIMITS AT T 9 CAR 54 TIME 1:33.141 DELETED TRACK LIMITS AT T 9 CAR 38 TIME 1:30.724 DELETED TRACK LIMITS AT T 9 CAR 33 TIME 1:33.654 DELETED TRACK LIMITS AT T 9 CAR 25 TIME 1:31.611 DELETED TRACK LIMITS AT T 9 CAR 27 TIME 2:49.856 DELETED TRACK LIMITS AT T 9 CAR 8 TIME 1:30.936 DELETED TRACK LIMITS AT T 9 CAR 88 TIME 1:38.876 DELETED TRACK LIMITS AT T 9 CAR 911 TIME 1:31.117 DELETED TRACK LIMITS AT T 9 CAR 38 TIME 1:30.659 DELETED TRACK LIMITS AT T 9 CAR 84 TIME 1:32.354 DELETED TRACK LIMITS AT T 9 CAR 25 TIME 1:31.253 DELETED TRACK LIMITS AT T 9 CAR 54 TIME 2:40.353 DELETED TRACK LIMITS AT T 9 CAR 54 TIME 1:33.104 DELETED TRACK LIMITS AT T 9 CAR 84 TIME 1:31.842 DELETED TRACK LIMITS AT T 9 CAR 25 TIME 1:30.938 DELETED TRACK LIMITS AT T 9 CAR 27 TIME 1:30.786 DELETED TRACK LIMITS AT T 9 CAR 8 TIME 1:31.856 DELETED TRACK LIMITS AT T 9 CAR 25 TIME 1:33.685 DELETED TRACK LIMITS AT T 9 CAR 33 TIME 1:35.331 DELETED TRACK LIMITS AT T 9 CAR 25 TIME 1:31.384 DELETED TRACK LIMITS AT T 9 CAR 27 TIME 1:32,213 DELETED TRACK LIMITS AT T 9 CAR 8 TIME 1:30.901 DELETED TRACK LIMITS AT T 9 CAR 88 TIME 1:40.376 DELETED TRACK LIMITS AT T 9 CAR 54 TIME 1:32.509 DELETED TRACK LIMITS AT T 9 CAR 777 TIME 1:30.756 DELETED TRACK LIMITS AT T 9 CAR 777 TIME 1:30.278 DELETED TRACK LIMITS AT T 9 CAR 33 TIME 1:33.753 DELETED TRACK LIMITS AT T 9 CAR 84 TIME 1:32.534 DELETED TRACK LIMITS AT T 9 CAR 777 TIME 1:30.429 DELETED TRACK LIMITS AT T 9 CAR 27 TIME 1:30.592 DELETED TRACK LIMITS AT T 9 CAR 61 TIME 1:33.065 DELETED TRACK LIMITS AT T 9 CAR 27 TIME 1:30.628 DELETED TRACK LIMITS AT T 9 Track Temp: 36.2 °C Air Temp: 26.5 °C Humidity: 44 % Track Status: DRY Published at:....

1 001101100 01.....

Race Director:

Neus Santamaría Sanromà

DPB-0819-ESP/CAT

Timekeeper:

Luis García





















Red Bull Ring International GT Open Free Practice - 3



CAR 33 TIME 2:48.202 DELETED TRACK LIMITS AT T 9

CAR 27 TIME 1:30.807 DELETED TRACK LIMITS AT T 10 + NEXT LAP

CAR 91 TIME 1:31.710 DELETED TRACK LIMITS AT T 9

CAR 911 TIME 1:30.225 DELETED TRACK LIMITS AT T 9

CAR 33 TIME 1:33.396 DELETED TRACK LIMITS AT T 9

CAR 91 TIME 1:36.369 DELETED TRACK LIMITS AT T 9

CAR 84 TIME 2:13.196 DELETED TRACK LIMITS AT T 9

CAR 5 TIME 1:37.169 DELETED TRACK LIMITS AT T 9

CAR 007 TIME 1:37.165 DELETED TRACK LIMITS AT T 9

CAR 65 TIME 7:09.455 DELETED TRACK LIMITS AT T 9

CAR 27 TIME 1:30.963 DELETED TRACK LIMITS AT T 9

CAR 007 TIME 1:34.139 DELETED TRACK LIMITS AT T 9

CAR 33 TIME 1:33.945 DELETED TRACK LIMITS AT T 10 + NEXT LAP

CAR 5 TIME 1:40.554 DELETED TRACK LIMITS AT T 9

CAR 65 TIME 1:32.198 DELETED TRACK LIMITS AT T 9

Track Temp: 36.2 °C Air Temp: 26.5 °C Humidity: 44 % Track Status: DRY Published at:....

Race Director: Neus Santamaría Sanromà

DPB-0819-ESP/CAT







Timekeeper:



Luis García











Red Bull Ring International GT Open Free Practice - 3 Provisional Results by Category



		AM															
Cls	<u>Nº</u>	Entrant/Team	<u>Na</u>	nt Driver 1	<u>Nat</u>	Driver 2	<u>Na</u>	<u>t</u>	<u>Vehicle</u>	Cat	Cls	<u>Laps</u>	Best	Time	<u>Gap</u>	Interval	Km/h
1	91	Team Baron Motorsport		₹ Ernst Kirchmayr	AUT	Philipp Baron		AUT	Ferrari 488 GT3 Evo	AM	1	23	11	1:30.084			172.8
2	65	Team Motopark		∄ Heiko Neumann	DEU	Timo Rumpfkeil		DEU	Mercedes AMG GT3 2020	AM	2	20	15	1:30.377	0.293	0.293	172.3
3	8	Il Barone Rampante		Giuseppe Cipriani	€				Lamborghini Huracan GT3 EVO	AM	3	16	11	1:30.667	0.583	0.290	171.7
4	786	GetSpeed		Kiki Sak Nana	HA H	Adam Osieka		DEU	Mercedes AMG GT3 2023	AM	4	27	5	1:31.079	0.995	0.412	170.9
5	25	AF Corse		≦ Alessandro Cozzi	€	Giorgio Sernagiotto		Ĕ	Ferrari 296 GT3	AM*	5	16	8	1:31.187	1.103	0.108	170.7
6	88	AF Corse		Gino Forgione	₩ #	Andrea Montermini		Ę	Ferrari 488 GT3 MY 2020	AM*	6	24	22	1:31.353	1.269	0.166	170.4
7	5	Olimp Racing		ชี Stanislaw Jedliński	₩ 7	Krystian Korzeniowski		Z Z	Ferrari 296 GT3	AM	7	22	2	1:31.496	1.412	0.143	170.2
8	007	Street-Art Racing			FR.	Pascal Bachmann	+	CHE	Aston Martin GT3 AMR MY2019	AM	8	24	21	1:32.675	2.591	1.179	168.0
9	61	AF Corse		≦ Jean-Claude Saada	w w	Conrad Grunewald		USA	Ferrari 488 GT3 MY 2020	AM*	9	25	14	1:33.058	2.974	0.383	167.3
		PROAM															
Cls	N°	Entrant/Team	Na	nt <u>Driver 1</u>	Nat	<u>Driver 2</u>	Na	<u>t</u>	<u>Vehicle</u>	<u>Cat</u>	Cls	<u>Laps</u>	Best	Time	<u>Gap</u>	Interval	Km/h
1	911	GetSpeed		Axel Blom	ž.	Steve Jans	-	ă	Mercedes AMG GT3 2023	PROAM	1	21	10	1:30.398			172.2
2	777	Olimp Racing		☑ Marcin Jedliński	豆	Karol Basz		전	Audi R8 LMS 2018	PROAM	2	21	15	1:30.532	0.134	0.134	172.0
3	38	Kessel Racing	+	ซี Nicolò Rosi	# # #	Niccolò Schirò		¥.	Ferrari 296 GT3	PROAM	3	18	17	1:30.647	0.249	0.115	171.8
4	27	AF Corse		≦ Marco Pulcini	Ę	Eddie Cheever III		Щ	Ferrari 296 GT3	PROAM	4	26	14	1:30.822	0.424	0.175	171.4
5	66	Greystone GT		Stewart Proctor	# # # # # # # # # # # # # # # # # # #	Lewis Proctor		AB BB	McLaren 720S GT3	PROAM	5	26	22	1:31.345	0.947	0.523	170.4
6	84	Altitude Racing by Optimum Motorsport		Andrew Gilbert		Fran Rueda	.0	ESP	McLaren 720S GT3	PROAM	6	24	5	1:31.399	1.001	0.054	170.3

* PENALTIES

CAR 84 TIME 1:32.398 DELETED TRACK LIMITS AT T 9

54 CBRX by SPS

33 Bonaldi Motorsport

CAR 88 TIME 1:33.255 DELETED TRACK LIMITS AT T 10 + NEXT LAP

CAR 66 TIME 1:35.954 DELETED TRACK LIMITS AT T 9

CAR 27 TIME 1:32.731 DELETED TRACK LIMITS AT T 9

CAR 786 TIME 1:31.450 DELETED TRACK LIMITS AT T 9

CAR 911 TIME 1:31.146 DELETED TRACK LIMITS AT T 9

CAR 54 TIME 1:35.535 DELETED TRACK LIMITS AT T 9

CAR 27 TIME 1:39.065 DELETED TRACK LIMITS AT T 9

CAR 007 TIME 1:33.295 DELETED TRACK LIMITS AT T 9

CAR 33 TIME 1:36.247 DELETED TRACK LIMITS AT T 9

CAR 54 TIME 1:35.108 DELETED TRACK LIMITS AT T 9

Track Temp: 36.2 °C Air Temp: 26.5 °C Humidity: 44 % Track Status: DRY Published at:....

Yannick Mettler

Sanporn Jao-Javanil

Neus Santamaría Sanromà Race Director:

DPB-0819-ESP/CAT

Dexter Müller

Miloš Pavlović



Timekeeper:





JOB-1605-ESP/M

Luis García











Mercedes AMG GT3

Lamborghini Huracan GT3 EVO2

PROAM

PROAM

25

23

24

1:32.497

1:32.817

2.099

2.419

1.098

168.3

0.320 167.7



Red Bull Ring International GT Open



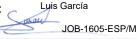
	Free Practice - 3
Red Bull Ring 4.326 m	Provisional Results by Category
	ELETED TRACK LIMITS AT TO

CAR 91 TIME 1:31.317 DELETED TRACK LIMITS AT T 9 CAR 84 TIME 1:31.759 DELETED TRACK LIMITS AT T 9 CAR 38 TIME 1:32.721 DELETED TRACK LIMITS AT T 9 CAR 61 TIME 1:34.318 DELETED TRACK LIMITS AT T 9 CAR 8 TIME 1:31.801 DELETED TRACK LIMITS AT T 9 CAR 777 TIME 1:31.461 DELETED TRACK LIMITS AT T 9 CAR 88 TIME 1:32.858 DELETED TRACK LIMITS AT T 9 CAR 61 TIME 1:33.725 DELETED TRACK LIMITS AT T 9 CAR 786 TIME 1:31,207 DELETED TRACK LIMITS AT T 9 CAR 8 TIME 1:32.103 DELETED TRACK LIMITS AT T 9 CAR 777 TIME 1:34.718 DELETED TRACK LIMITS AT T 9 CAR 33 TIME 1:43.062 DELETED TRACK LIMITS AT T 9 CAR 61 TIME 1:35.021 DELETED TRACK LIMITS AT T 9 CAR 27 TIME 1:38.705 DELETED TRACK LIMITS AT T 9 CAR 25 TIME 1:32.579 DELETED TRACK LIMITS AT T 9 CAR 8 TIME 1:31.600 DELETED TRACK LIMITS AT T 9 CAR 54 TIME 1:33.374 DELETED TRACK LIMITS AT T 9 CAR 777 TIME 1:33.412 DELETED TRACK LIMITS AT T 9 CAR 27 TIME 1:32.019 DELETED TRACK LIMITS AT T 9 CAR 007 TIME 1:32.983 DELETED TRACK LIMITS AT T 9 CAR 786 TIME 1:31.169 DELETED TRACK LIMITS AT T 9 CAR 777 TIME 1:33.757 DELETED TRACK LIMITS AT T 9 CAR 27 TIME 1:33.069 DELETED TRACK LIMITS AT T 9 CAR 007 TIME 1:34.836 DELETED TRACK LIMITS AT T 9 CAR 38 TIME 1:32.103 DELETED TRACK LIMITS AT T 9 CAR 25 TIME 1:37.059 DELETED TRACK LIMITS AT T 1 CAR 54 TIME 1:34.483 DELETED TRACK LIMITS AT T 9 CAR 777 TIME 1:32.184 DELETED TRACK LIMITS AT T 9 CAR 84 TIME 3:11.740 DELETED TRACK LIMITS AT T 9 CAR 27 TIME 1:32.119 DELETED TRACK LIMITS AT T 9 CAR 61 TIME 1:34.827 DELETED TRACK LIMITS AT T 9 CAR 007 TIME 1:32.489 DELETED TRACK LIMITS AT T 9 CAR 88 TIME 3:31.471 DELETED TRACK LIMITS AT T 9 CAR 84 TIME 1:33.272 DELETED TRACK LIMITS AT T 9 CAR 27 TIME 1:31.802 DELETED TRACK LIMITS AT T 9 Track Temp: 36.2 °C Air Temp: 26.5 °C Humidity: 44 % Track Status: DRY Published at:....

Race Director:

Neus Santamaría Sanromà

DPB-0819-ESP/CAT























Red Bull Ring International GT Open



	<u> </u>	Free Practice - 3
Bull Ring	4.326 m.	Provisional Results by Category
D 00 TIME 4 00	000 DEI	ETED TRACK LIMITO AT TO

CAR 38 TIME 1:30.608 DELETED TRACK LIMITS AT T 9							
CAR 54 TIME 1:33.458 DELETED TRACK LIMITS AT T 9							
CAR 84 TIME 1:32.966 DELETED TRACK LIMITS AT T 9							
CAR 25 TIME 1:31.413 DELETED TRACK LIMITS AT T 9							
CAR 61 TIME 1:33.717 DELETED TRACK LIMITS AT T 9							
CAR 88 TIME 1:31.725 DELETED TRACK LIMITS AT T 9							
CAR 38 TIME 1:30.604 DELETED TRACK LIMITS AT T 9							
CAR 54 TIME 1:33.141 DELETED TRACK LIMITS AT T 9							
CAR 38 TIME 1:30.724 DELETED TRACK LIMITS AT T 9							
CAR 33 TIME 1:33.654 DELETED TRACK LIMITS AT T 9							
CAR 25 TIME 1:31.611 DELETED TRACK LIMITS AT T 9							
CAR 27 TIME 2:49.856 DELETED TRACK LIMITS AT T 9							
CAR 8 TIME 1:30.936 DELETED TRACK LIMITS AT T 9							
CAR 88 TIME 1:38.876 DELETED TRACK LIMITS AT T 9							
CAR 911 TIME 1:31.117 DELETED TRACK LIMITS AT T 9							
CAR 38 TIME 1:30.659 DELETED TRACK LIMITS AT T 9							
CAR 84 TIME 1:32.354 DELETED TRACK LIMITS AT T 9							
CAR 25 TIME 1:31.253 DELETED TRACK LIMITS AT T 9							
CAR 54 TIME 2:40.353 DELETED TRACK LIMITS AT T 9							
CAR 54 TIME 1:33.104 DELETED TRACK LIMITS AT T 9							
CAR 84 TIME 1:31.842 DELETED TRACK LIMITS AT T 9							
CAR 25 TIME 1:30.938 DELETED TRACK LIMITS AT T 9							
CAR 27 TIME 1:30.786 DELETED TRACK LIMITS AT T 9							
CAR 8 TIME 1:31.856 DELETED TRACK LIMITS AT T 9							
CAR 25 TIME 1:33.685 DELETED TRACK LIMITS AT T 9							
CAR 33 TIME 1:35.331 DELETED TRACK LIMITS AT T 9							
CAR 25 TIME 1:31.384 DELETED TRACK LIMITS AT T 9							
CAR 27 TIME 1:32.213 DELETED TRACK LIMITS AT T 9							
CAR 8 TIME 1:30.901 DELETED TRACK LIMITS AT T 9							
CAR 88 TIME 1:40.376 DELETED TRACK LIMITS AT T 9							
CAR 54 TIME 1:32.509 DELETED TRACK LIMITS AT T 9							
CAR 777 TIME 1:30.756 DELETED TRACK LIMITS AT T 9							
CAR 777 TIME 1:30.278 DELETED TRACK LIMITS AT T 9							
CAR 33 TIME 1:33.753 DELETED TRACK LIMITS AT T 9							
CAR 84 TIME 1:32.534 DELETED TRACK LIMITS AT T 9							
Published at:	Track Temp: 36.2 °C	Air Temp:	26.5 °C	Humidity:	44 %	Track Status:	DRY

Published at:....

Neus Santamaría Sanromà

DPB-0819-ESP/CAT





Race Director:



















Red Bull Ring International GT Open Free Practice - 3



Bull Ring 4.326 m. Provisional Results by Category

CAR 777 TIME 1:30.429 DELETED TRACK LIMITS AT T 9 CAR 27 TIME 1:30.592 DELETED TRACK LIMITS AT T 9 CAR 61 TIME 1:33.065 DELETED TRACK LIMITS AT T 9 CAR 27 TIME 1:30.628 DELETED TRACK LIMITS AT T 9 CAR 33 TIME 2:48.202 DELETED TRACK LIMITS AT T 9 CAR 27 TIME 1:30.807 DELETED TRACK LIMITS AT T 10 + NEXT LAP CAR 91 TIME 1:31.710 DELETED TRACK LIMITS AT T 9 CAR 911 TIME 1:30.225 DELETED TRACK LIMITS AT T 9 CAR 33 TIME 1:33.396 DELETED TRACK LIMITS AT T 9 CAR 91 TIME 1:36.369 DELETED TRACK LIMITS AT T 9 CAR 84 TIME 2:13.196 DELETED TRACK LIMITS AT T 9 CAR 5 TIME 1:37.169 DELETED TRACK LIMITS AT T 9 CAR 007 TIME 1:37.165 DELETED TRACK LIMITS AT T 9 CAR 65 TIME 7:09.455 DELETED TRACK LIMITS AT T 9 CAR 27 TIME 1:30.963 DELETED TRACK LIMITS AT T 9 CAR 007 TIME 1:34.139 DELETED TRACK LIMITS AT T 9 CAR 33 TIME 1:33.945 DELETED TRACK LIMITS AT T 10 + NEXT LAP CAR 5 TIME 1:40.554 DELETED TRACK LIMITS AT T 9 CAR 65 TIME 1:32.198 DELETED TRACK LIMITS AT T 9

Race Director:

Neus Santamaría Sanromà

DPB-0819-ESP/CAT

DPB-0819-ESP/CAT

DPB-0819-ESP/CAT

DPB-0819-ESP/CAT

DPB-0819-ESP/CAT





















Red Bull Ring International GT Open Free Practice - 3 Provisional Results by Class



		International GT Open														
Cls	<u>N°</u>	Entrant/Team	Nat	Driver 1	<u>Nat</u>	<u>Driver 2</u>	<u>Nat</u>	<u>Vehicle</u>	Cat	Cls	<u>Laps</u>	<u>Best</u>	<u>Time</u>	<u>Gap</u>	<u>Interval</u>	Km/h
1	91	Team Baron Motorsport		Ernst Kirchmayr	AUT	Philipp Baron	AUT	Ferrari 488 GT3 Evo	GT3	1	23	11	1:30.084			172.8
2	65	Team Motopark		Heiko Neumann	DEU	Timo Rumpfkeil	DEU	Mercedes AMG GT3 2020	GT3	2	20	15	1:30.377	0.293	0.293	172.3
3	911	GetSpeed		Axel Blom	N.	Steve Jans	- LUK	Mercedes AMG GT3 2023	GT3	3	21	10	1:30.398	0.314	0.021	172.2
4	777	Olimp Racing		Marcin Jedliński	호	Karol Basz	정	Audi R8 LMS 2018	GT3	4	21	15	1:30.532	0.448	0.134	172.0
5	38	Kessel Racing	+	Nicolò Rosi	# #	Niccolò Schirò	€	Ferrari 296 GT3	GT3	5	18	17	1:30.647	0.563	0.115	171.8
6	8	Il Barone Rampante		Giuseppe Cipriani	€			Lamborghini Huracan GT3 EVO	GT3	6	16	11	1:30.667	0.583	0.020	171.7
7	27	AF Corse	į	Marco Pulcini	₫	Eddie Cheever III	€	Ferrari 296 GT3	GT3	7	26	14	1:30.822	0.738	0.155	171.4
8	786	GetSpeed		Kiki Sak Nana	₽¥	Adam Osieka	DEU	Mercedes AMG GT3 2023	GT3	8	27	5	1:31.079	0.995	0.257	170.9
9	25	AF Corse	,	≦ Alessandro Cozzi	₹	Giorgio Sernagiotto	€	Ferrari 296 GT3	GT3*	9	16	8	1:31.187	1.103	0.108	170.7
10	66	Greystone GT		Stewart Proctor	GBR	Lewis Proctor	GBR	McLaren 720S GT3	GT3	10	26	22	1:31.345	1.261	0.158	170.4
11	88	AF Corse	,	Gino Forgione	# # # # # # # # # # # # # # # # # # #	Andrea Montermini	€	Ferrari 488 GT3 MY 2020	GT3*	11	24	22	1:31.353	1.269	0.008	170.4
12	84	Altitude Racing by Optimum Motorsport		Andrew Gilbert	a a a	Fran Rueda	es de la composition della com	McLaren 720S GT3	GT3	12	24	5	1:31.399	1.315	0.046	170.3
13	5	Olimp Racing		Stanislaw Jedliński	PQL	Krystian Korzeniowski	POL	Ferrari 296 GT3	GT3	13	22	2	1:31.496	1.412	0.097	170.2
14	54	CBRX by SPS		Dexter Müller	# # # # # # # # # # # # # # # # # # #	Yannick Mettler	풍	Mercedes AMG GT3	GT3	14	25	24	1:32.497	2.413	1.001	168.3
15	007	Street-Art Racing		Jahid Fazal-Karim	FRA	Pascal Bachmann	불	Aston Martin GT3 AMR MY2019	GT3	15	24	21	1:32.675	2.591	0.178	168.0
16	33	Bonaldi Motorsport		≦ Miloš Pavlović	SRB BRB	Sanporn Jao-Javanil	至	Lamborghini Huracan GT3 EVO2	GT3	16	23	16	1:32.817	2.733	0.142	167.7
17	61	AF Corse		≦ Jean-Claude Saada	es a	Conrad Grunewald	485U	Ferrari 488 GT3 MY 2020	GT3*	17	25	14	1:33.058	2.974	0.241	167.3

* PENALTIES

CAR 84 TIME 1:32.398 DELETED TRACK LIMITS AT T 9

CAR 88 TIME 1:33.255 DELETED TRACK LIMITS AT T 10 + NEXT LAP

CAR 66 TIME 1:35.954 DELETED TRACK LIMITS AT T 9

CAR 27 TIME 1:32.731 DELETED TRACK LIMITS AT T 9

CAR 786 TIME 1:31.450 DELETED TRACK LIMITS AT T 9

CAR 911 TIME 1:31.146 DELETED TRACK LIMITS AT T 9

CAR 54 TIME 1:35.535 DELETED TRACK LIMITS AT T 9

CAR 27 TIME 1:39.065 DELETED TRACK LIMITS AT T 9

CAR 007 TIME 1:33.295 DELETED TRACK LIMITS AT T 9

CAR 33 TIME 1:36.247 DELETED TRACK LIMITS AT T 9

CAR 54 TIME 1:35.108 DELETED TRACK LIMITS AT T 9

CAR 91 TIME 1:31.317 DELETED TRACK LIMITS AT T 9

CAR 84 TIME 1:31.759 DELETED TRACK LIMITS AT T 9

CAR 38 TIME 1:32.721 DELETED TRACK LIMITS AT T 9

Race Director: Neus Santamaría Sanromà

DPB-0819-ESP/CAT

MICHELIN







Track Temp: **36.2 °C** Air Temp: **26.5 °C** Humidity:



Timekeeper:





JOB-1605-ESP/M

44 % Track Status: DRY

Luis García



Published at:....







Red Bull Ring
International GT Open
Free Practice - 3
Provisional Results by Class



CAR 61 TIME 1:34.318 DELETED TRACK LIMITS AT T 9							
CAR 8 TIME 1:31.801 DELETED TRACK LIMITS AT T 9							
CAR 777 TIME 1:31.461 DELETED TRACK LIMITS AT T 9							
CAR 88 TIME 1:32.858 DELETED TRACK LIMITS AT T 9							
CAR 61 TIME 1:33.725 DELETED TRACK LIMITS AT T 9							
CAR 786 TIME 1:31.207 DELETED TRACK LIMITS AT T 9							
CAR 8 TIME 1:32.103 DELETED TRACK LIMITS AT T 9							
CAR 777 TIME 1:34.718 DELETED TRACK LIMITS AT T 9							
CAR 33 TIME 1:43.062 DELETED TRACK LIMITS AT T 9							
CAR 61 TIME 1:35.021 DELETED TRACK LIMITS AT T 9							
CAR 27 TIME 1:38.705 DELETED TRACK LIMITS AT T 9							
CAR 25 TIME 1:32.579 DELETED TRACK LIMITS AT T 9							
CAR 8 TIME 1:31.600 DELETED TRACK LIMITS AT T 9							
CAR 54 TIME 1:33.374 DELETED TRACK LIMITS AT T 9							
CAR 777 TIME 1:33.412 DELETED TRACK LIMITS AT T 9							
CAR 27 TIME 1:32.019 DELETED TRACK LIMITS AT T 9							
CAR 007 TIME 1:32.983 DELETED TRACK LIMITS AT T 9							
CAR 786 TIME 1:31.169 DELETED TRACK LIMITS AT T 9							
CAR 777 TIME 1:33.757 DELETED TRACK LIMITS AT T 9							
CAR 27 TIME 1:33.069 DELETED TRACK LIMITS AT T 9							
CAR 007 TIME 1:34.836 DELETED TRACK LIMITS AT T 9							
CAR 38 TIME 1:32.103 DELETED TRACK LIMITS AT T 9							
CAR 25 TIME 1:37.059 DELETED TRACK LIMITS AT T 1							
CAR 54 TIME 1:34.483 DELETED TRACK LIMITS AT T 9							
CAR 777 TIME 1:32.184 DELETED TRACK LIMITS AT T 9							
CAR 84 TIME 3:11.740 DELETED TRACK LIMITS AT T 9							
CAR 27 TIME 1:32.119 DELETED TRACK LIMITS AT T 9							
CAR 61 TIME 1:34.827 DELETED TRACK LIMITS AT T 9							
CAR 007 TIME 1:32.489 DELETED TRACK LIMITS AT T 9							
CAR 88 TIME 3:31.471 DELETED TRACK LIMITS AT T 9							
CAR 84 TIME 1:33.272 DELETED TRACK LIMITS AT T 9							
CAR 27 TIME 1:31.802 DELETED TRACK LIMITS AT T 9							
CAR 38 TIME 1:30.608 DELETED TRACK LIMITS AT T 9							
CAR 54 TIME 1:33.458 DELETED TRACK LIMITS AT T 9							
CAR 84 TIME 1:32.966 DELETED TRACK LIMITS AT T 9							
	T T 00.000	A · -	00 = 00	1.1 2.19	440/	T 1000	551
Published at:	Track Temp: 36.2 °C	Air Lemp:	26.5 °C	Humidity.	44 %	Track Status:	DRY



Race Director:



Neus Santamaría Sanromà

DPB-0819-ESP/CAT











Timekeeper:



Luis García





Red Bull Ring International GT Open



	Free Practice - 3
Red Bull Ring 4.326 m.	Provisional Results by Class
CAP 25 TIME 1:21 /12 DE	I ETED TDACK LIMITS AT TO

CAR 25 TIME 1:31.413 DELETED TRACK LIMITS AT T 9 CAR 61 TIME 1:33.717 DELETED TRACK LIMITS AT T 9 CAR 88 TIME 1:31.725 DELETED TRACK LIMITS AT T 9 CAR 38 TIME 1:30.604 DELETED TRACK LIMITS AT T 9 CAR 54 TIME 1:33.141 DELETED TRACK LIMITS AT T 9 CAR 38 TIME 1:30.724 DELETED TRACK LIMITS AT T 9 CAR 33 TIME 1:33.654 DELETED TRACK LIMITS AT T 9 CAR 25 TIME 1:31.611 DELETED TRACK LIMITS AT T 9 CAR 27 TIME 2:49.856 DELETED TRACK LIMITS AT T 9 CAR 8 TIME 1:30.936 DELETED TRACK LIMITS AT T 9 CAR 88 TIME 1:38.876 DELETED TRACK LIMITS AT T 9 CAR 911 TIME 1:31.117 DELETED TRACK LIMITS AT T 9 CAR 38 TIME 1:30.659 DELETED TRACK LIMITS AT T 9 CAR 84 TIME 1:32.354 DELETED TRACK LIMITS AT T 9 CAR 25 TIME 1:31.253 DELETED TRACK LIMITS AT T 9 CAR 54 TIME 2:40.353 DELETED TRACK LIMITS AT T 9 CAR 54 TIME 1:33.104 DELETED TRACK LIMITS AT T 9 CAR 84 TIME 1:31.842 DELETED TRACK LIMITS AT T 9 CAR 25 TIME 1:30.938 DELETED TRACK LIMITS AT T 9 CAR 27 TIME 1:30.786 DELETED TRACK LIMITS AT T 9 CAR 8 TIME 1:31.856 DELETED TRACK LIMITS AT T 9 CAR 25 TIME 1:33.685 DELETED TRACK LIMITS AT T 9 CAR 33 TIME 1:35.331 DELETED TRACK LIMITS AT T 9 CAR 25 TIME 1:31.384 DELETED TRACK LIMITS AT T 9 CAR 27 TIME 1:32.213 DELETED TRACK LIMITS AT T 9 CAR 8 TIME 1:30.901 DELETED TRACK LIMITS AT T 9 CAR 88 TIME 1:40.376 DELETED TRACK LIMITS AT T 9 CAR 54 TIME 1:32.509 DELETED TRACK LIMITS AT T 9 CAR 777 TIME 1:30.756 DELETED TRACK LIMITS AT T 9 CAR 777 TIME 1:30.278 DELETED TRACK LIMITS AT T 9 CAR 33 TIME 1:33.753 DELETED TRACK LIMITS AT T 9 CAR 84 TIME 1:32.534 DELETED TRACK LIMITS AT T 9 CAR 777 TIME 1:30.429 DELETED TRACK LIMITS AT T 9 CAR 27 TIME 1:30.592 DELETED TRACK LIMITS AT T 9 CAR 61 TIME 1:33.065 DELETED TRACK LIMITS AT T 9 Track Temp: 36.2 °C Air Temp: 26.5 °C Humidity: 44 % Track Status: DRY Published at:....

Race Director:

Neus Santamaría Sanromà

DPB-0819-ESP/CAT























Red Bull Ring International GT Open Free Practice - 3



Red Bull Ring 4.326 m. Provisional Results by Class

CAR 27 TIME 1:30.628 DELETED TRACK LIMITS AT T 9

ONIT 27 TIME 1:00:020 BELETEB TITATOR EMITTO AT 1 3

CAR 33 TIME 2:48.202 DELETED TRACK LIMITS AT T 9

CAR 27 TIME 1:30.807 DELETED TRACK LIMITS AT T 10 + NEXT LAP

CAR 91 TIME 1:31.710 DELETED TRACK LIMITS AT T 9

CAR 911 TIME 1:30.225 DELETED TRACK LIMITS AT T 9

CAR 33 TIME 1:33.396 DELETED TRACK LIMITS AT T 9

CAR 91 TIME 1:36.369 DELETED TRACK LIMITS AT T 9

CAR 84 TIME 2:13.196 DELETED TRACK LIMITS AT T 9

CAR 5 TIME 1:37.169 DELETED TRACK LIMITS AT T 9

CAR 007 TIME 1:37.165 DELETED TRACK LIMITS AT T 9

CAR 65 TIME 7:09.455 DELETED TRACK LIMITS AT T 9

CAR 27 TIME 1:30.963 DELETED TRACK LIMITS AT T 9

CAR 007 TIME 1:34.139 DELETED TRACK LIMITS AT T 9

CAR 33 TIME 1:33.945 DELETED TRACK LIMITS AT T 10 + NEXT LAP

CAR 5 TIME 1:40.554 DELETED TRACK LIMITS AT T 9

CAR 65 TIME 1:32.198 DELETED TRACK LIMITS AT T 9

Published at:...... Track Temp: 36.2 °C Air Temp: 26.5 °C Humidity: 44 % Track Status: DRY

Race Director: Neus Santamaría Sanromà

DPB-0819-ESP/CAT

Red B





Timekeeper:





JOB-1605-ESP/M

Luis García











5		Stanislaw Jedli	iński		Fe	errari 296 GT3	25		Alessandro Co	ozzi		Fe	errari 296 GT3
	AM	Krystian Korze	niowski			Olimp Racing		AM*	Giorgio Sernaç	giotto			AF Corse
Lap D	<u>Time</u>	Sector 1	Sector 2	Sector 3	T. Spd	Elapsed	Lap D	<u>Time</u>	Sector 1	Sector 2	Sector 3	T. Spd	Elapsed
1	17:07:56.394	17:06:45.998	40.799	29.597	227.3	17:07:56.394	1	17:11:00.387	17:09:49.349	42.007	29.031	226.8	17:11:00.387
2	<u>1:31.496</u>	22.776	40.509	<u>28.211</u>	232.2	17:09:27.890	2	1:33.045	22.701	41.298	29.046	233.2	17:12:33.432
3	1:33.818	22.559	41.328	29.931	233.2	17:11:01.708	3	1:37.182	22.728	41.491	32.963	233.7	17:14:10.614
4	1:36.665 P	22.613	<u>40.442</u>	33.610	233.7	17:12:38.373	4	1:32.579	22.779	41.134	28.666	233.2	17:15:43.193
5	3:57.287	2:35.655	48.448	33.184	222.2	17:16:35.660	5	1:37.059 P	22.830	41.163	33.066	232.7	17:17:20.252
6	1:39.902	24.016	43.014	32.872	229.7	17:18:15.562	6	4:06.866	2:56.249	42.032	28.585	226.4	17:21:27.118
7	1:41.335	23.918	45.366	32.051	229.7	17:19:56.897	7	1:31.413	22.616	40.540	28.257	233.2	17:22:58.531
8	1:48.088 P	23.848	42.434	41.806	229.7	17:21:44.985	8	<u>1:31.187</u>	22.718	<u>40.266</u>	28.203	233.2	17:24:29.718
9	3:54.499	2:32.831	50.604	31.064	209.7	17:25:39.484	9	1:31.611	22.571	40.823	28.217	233.7	17:26:01.329
10	1:37.246	24.135	42.604	30.507	229.2	17:27:16.730	10	1:31.253	22.789	40.335	28.129	233.7	17:27:32.582
11	1:37.413	23.856	42.574	30.983	230.2	17:28:54.143	11	1:31.360	22.732	40.369	28.259	233.7	17:29:03.942
12	1:36.842	23.913	42.234	30.695	229.2	17:30:30.985	12	1:30.938	22.534	40.310	<u>28.094</u>	233.7	17:30:34.880
13	1:38.854	23.773	42.730	32.351	230.2	17:32:09.839	13	1:33.685	22.420	41.268	29.997	235.2	17:32:08.565
14	1:37.105	23.559	42.088	31.458	231.7	17:33:46.944	14	1:31.384	22.652	40.300	28.432	233.7	17:33:39.949
15	1:36.823	23.894	42.258	30.671	230.2	17:35:23.767	15	1:31.504	22.552	40.550	28.402	233.7	17:35:11.453
16	1:37.051	23.693	42.724	30.634	231.2	17:37:00.818	16	1:35.832 P	22.709	40.540	32.583	234.2	17:36:47.285
17	1:40.253	24.260	44.801	31.192	228.8	17:38:41.071	27		Marco Pulcini			Fe	errari 296 GT3
18	1:36.666	23.632	42.345	30.689	231.2	17:40:17.737	_ '	556444					
19	1:37.922	23.781	43.440	30.701	231.2	17:41:55.659		PROAM	Eddie Cheever				AF Corse
20	1:37.169	24.514	42.245	30.410	231.7	17:43:32.828	Lap D	<u>Time</u>	Sector 1	Sector 2	Sector 3	T. Spd	Elapsed
21	4.40 554					.= .=	1	17:07:32.882	17:06:21.918	41.543	29.421	226.8	17:07:32.882
21	1:40.554	23.493	45.374	31.687	230.2	17:45:13.382	'						
22	1:40.554 1:51.481 P		45.374 43.815			17:45:13.382 17:47:04.863	2	1:32.731	22.882	40.681	29.168	233.7	17:09:05.613
22			43.815	41.213	227.3		2	1:32.731 1:39.065	22.882 23.333	40.681 45.194	29.168 30.538	233.7 234.2	17:09:05.613 17:10:44.678
	1:51.481 P	26.453	43.815	41.213	227.3 ini Hura	17:47:04.863 can GT3 EVO	2 3 4	1:32.731 1:39.065 1:32.241	22.882 23.333 22.771	40.681 45.194 40.726	29.168 30.538 28.744	233.7 234.2 231.7	17:09:05.613 17:10:44.678 17:12:16.919
8	1:51.481 P	26.453 Giuseppe Cipri	43.815 iani	41.213 Lamborgh	227.3 ini Hura II Barc	17:47:04.863 can GT3 EVO one Rampante	2 3 4 5	1:32.731 1:39.065 1:32.241 1:32.079	22.882 23.333 22.771 22.798	40.681 45.194 40.726 40.678	29.168 30.538 28.744 28.603	233.7 234.2 231.7 233.7	17:09:05.613 17:10:44.678 17:12:16.919 17:13:48.998
22 8 8 <u>Lap D</u>	1:51.481 P AM <u>Time</u>	26.453 Giuseppe Cipri	43.815 iani <u>Sector 2</u>	41.213 Lamborgh Sector 3	227.3 ini Hura II Baro T. Spd	17:47:04.863 can GT3 EVO ne Rampante Elapsed	2 3 4 5 6	1:32.731 1:39.065 1:32.241 1:32.079 1:38.705	22.882 23.333 22.771 22.798 22.674	40.681 45.194 40.726 40.678 41.433	29.168 30.538 28.744 28.603 34.598	233.7 234.2 231.7 233.7 235.2	17:09:05.613 17:10:44.678 17:12:16.919 17:13:48.998 17:15:27.703
22 8 <u>Lap</u> <u>D</u>	1:51.481 P AM <u>Time</u> 17:08:15.601	26.453 Giuseppe Cipri Sector 1 17:06:43.361	43.815 iani Sector 2	41.213 Lamborgh Sector 3 17:08:15.601	227.3 ini Hura II Barc T. Spd 223.6	17:47:04.863 can GT3 EVO one Rampante Elapsed 17:08:15.601	2 3 4 5 6 7	1:32.731 1:30.065 1:32.241 1:32.079 1:38.705 1:32.019	22.882 23.333 22.771 22.798 22.674 22.761	40.681 45.194 40.726 40.678 41.433 40.767	29.168 30.538 28.744 28.603 34.598 28.491	233.7 234.2 231.7 233.7 235.2 233.2	17:09:05.613 17:10:44.678 17:12:16.919 17:13:48.998 17:15:27.703 17:16:59.722
22 8	1:51.481 P AM Time 17:08:15.601 1:33.422	26.453 Giuseppe Cipri Sector 1 17:06:43.361 23.338	43.815 dani Sector 2 41.042	41.213 Lamborgh Sector 3 17:08:15.601 29.042	227.3 ini Hura II Baro T. Spd 223.6 232.7	17:47:04.863 can GT3 EVO one Rampante <u>Elapsed</u> 17:08:15.601 17:09:49.023	2 3 4 5 6 7 8	1:32.731 1:39.065 1:32.241 1:32.079 1:38.705 1:32.019 1:33.069	22.882 23.333 22.771 22.798 22.674 22.761 22.537	40.681 45.194 40.726 40.678 41.433 40.767 41.623	29.168 30.538 28.744 28.603 34.598 28.491 28.909	233.7 234.2 231.7 233.7 235.2 233.2 235.2	17:09:05.613 17:10:44.678 17:12:16.919 17:13:48.998 17:15:27.703 17:16:59.722 17:18:32.791
22 B Lap D 1 2 3	1:51.481 P AM Time 17:08:15.601 1:33.422 1:32.303	26.453 Giuseppe Cipri Sector 1 17:06:43.361 23.338 23.017	43.815 siani Sector 2 41.042 40.661	41.213 Lamborgh Sector 3 17:08:15.601 29.042 28.625	227.3 ini Hura II Baro T. Spd 223.6 232.7 232.7	17:47:04.863 can GT3 EVO one Rampante Elapsed 17:08:15.601 17:09:49.023 17:11:21.326	2 3 4 5 6 7 8 9	1:32.731 1:39.065 1:32.241 1:32.079 1:38.705 1:32.019 1:33.069 1:32.119	22.882 23.333 22.771 22.798 22.674 22.761 22.537 22.645	40.681 45.194 40.726 40.678 41.433 40.767 41.623 40.759	29.168 30.538 28.744 28.603 34.598 28.491 28.909 28.715	233.7 234.2 231.7 233.7 235.2 233.2 235.2 233.7	17:09:05.613 17:10:44.678 17:12:16.919 17:13:48.998 17:15:27.703 17:16:59.722 17:18:32.791 17:20:04.910
22 B D 1 2 3 4	1:51.481 P AM Time 17:08:15.601 1:33.422 1:32.303 4:31.801	26.453 Giuseppe Cipri Sector 1 17:06:43.361 23.338 23.017 22.852	43.815 Sector 2 41.042 40.661 40.535	41.213 Lamborgh Sector 3 17:08:15.601 29.042 28.625 28.414	227.3 ini Hura II Barc T. Spd 223.6 232.7 232.7 233.7	17:47:04.863 can GT3 EVO ne Rampante Elapsed 17:08:15.601 17:09:49.023 17:11:21.326 17:12:53.127	2 3 4 5 6 7 8 9	1:32.731 1:39.065 1:32.241 1:32.079 1:38.705 1:32.019 1:33.069 1:32.119 1:31.802	22.882 23.333 22.771 22.798 22.674 22.761 22.537 22.645 22.559	40.681 45.194 40.726 40.678 41.433 40.767 41.623 40.759 40.651	29.168 30.538 28.744 28.603 34.598 28.491 28.909 28.715 28.592	233.7 234.2 231.7 233.7 235.2 233.2 235.2 233.7 233.7	17:09:05.613 17:10:44.678 17:12:16.919 17:13:48.998 17:15:27.703 17:16:59.722 17:18:32.791 17:20:04.910 17:21:36.712
22	AM Time 17:08:15.601 1:33.422 1:32.303 1:31.801 1:32.103	26.453 Giuseppe Cipri Sector 1 17:06:43.361 23.338 23.017 22.852 22.903	43.815 Sector 2 41.042 40.661 40.535 40.615	41.213 Lamborgh Sector 3 17:08:15.601 29.042 28.625 28.414 28.585	227.3 ini Hura II Barc T. Spd 223.6 232.7 232.7 233.7 232.7	17:47:04.863 can GT3 EVO one Rampante Elapsed 17:08:15.601 17:09:49.023 17:11:21.326 17:12:53.127 17:14:25.230	2 3 4 5 6 7 8 9 10	1:32.731 1:39.065 1:32.241 1:32.079 1:38.705 1:32.019 1:33.069 1:32.110 1:31.802 1:40.274 P	22.882 23.333 22.771 22.798 22.674 22.761 22.537 22.645 22.559 22.568	40.681 45.194 40.726 40.678 41.433 40.767 41.623 40.759 40.651 40.783	29.168 30.538 28.744 28.603 34.598 28.491 28.909 28.715 28.592 36.923	233.7 234.2 231.7 233.7 235.2 235.2 235.2 233.7 233.7 234.7	17:09:05.613 17:10:44.678 17:12:16.919 17:13:48.998 17:15:27.703 17:16:59.722 17:18:32.791 17:20:04.910 17:21:36.712 17:23:16.986
22	AM Time 17:08:15.601 1:33.422 1:32.303 4:31.804 4:32.103 1:31.600	26.453 Giuseppe Cipri Sector 1 17:06:43.361 23.338 23.017 22.852 22.903 22.712	43.815 Sector 2 41.042 40.661 40.535 40.615 40.304	41.213 Lamborgh Sector 3 17:08:15.601 29.042 28.625 28.414 28.585 28.584	227.3 ini Hura II Baro T. Spd 223.6 232.7 232.7 232.7 232.7 232.7	17:47:04.863 can GT3 EVO one Rampante Elapsed 17:08:15.601 17:09:49.023 17:11:21.326 17:12:53.127 17:14:25.230 17:15:56.830	2 3 4 5 6 7 8 9 10 11	1:32.731 1:39.065 1:32.241 1:32.079 1:38.705 1:32.019 1:33.069 1:32.119 1:31.802 1:40.274 P	22.882 23.333 22.771 22.798 22.674 22.761 22.537 22.645 22.559 22.568 1:38.726	40.681 45.194 40.726 40.678 41.433 40.767 41.623 40.759 40.651 40.783 42.782	29.168 30.538 28.744 28.603 34.598 28.491 28.909 28.715 28.592 36.923 28.348	233.7 234.2 231.7 233.7 235.2 233.2 235.2 233.7 233.7 234.7 230.7	17:09:05.613 17:10:44.678 17:12:16.919 17:13:48.998 17:15:27.703 17:16:59.722 17:18:32.791 17:20:04.910 17:21:36.712 17:23:16.986 17:26:06.842
22 B D 1 2 3 4 5 6 7	AM Time 17:08:15.601 1:33.422 1:32.303 4:31.804 4:32.103 1:31.600 1:31.527	26.453 Giuseppe Cipri Sector 1 17:06:43.361 23.338 23.017 22.852 22.903 22.712 22.825	43.815 Sector 2 41.042 40.661 40.535 40.615 40.304 40.274	41.213 Lamborgh Sector 3 17:08:15.601 29.042 28.625 28.414 28.585 28.584 28.428	227.3 ini Hura II Baro T. Spd 223.6 232.7 232.7 232.7 232.7 232.7 232.7	17:47:04.863 can GT3 EVO one Rampante Elapsed 17:08:15.601 17:09:49.023 17:11:21.326 17:12:53.127 17:14:25.230 17:15:56.830 17:17:28.357	2 3 4 5 6 7 8 9 10 11 12	1:32.731 1:39.065 1:32.241 1:32.079 1:38.705 1:32.019 1:33.069 1:32.119 1:40.274 P 2:49.856 1:31.350	22.882 23.333 22.771 22.798 22.674 22.761 22.537 22.645 22.559 22.568 1:38.726 22.481	40.681 45.194 40.726 40.678 41.433 40.767 41.623 40.759 40.651 40.783 42.782 40.055	29.168 30.538 28.744 28.603 34.598 28.491 28.909 28.715 28.592 36.923 28.348 28.814	233.7 234.2 231.7 233.7 235.2 233.2 235.2 233.7 234.7 230.7 234.2	17:09:05.613 17:10:44.678 17:12:16.919 17:13:48.998 17:15:27.703 17:16:59.722 17:18:32.791 17:20:04.910 17:21:36.712 17:23:16.986 17:26:06.842 17:27:38.192
22 B D 1 2 3 4 5 6 7 8	1:51.481 P AM Time 17:08:15.601 1:33.422 1:32.303 1:31.801 1:32.103 1:31.600 1:31.527 1:40.681 P	26.453 Giuseppe Cipri Sector 1 17:06:43.361 23.338 23.017 22.852 22.903 22.712 22.825 22.476	43.815 Sector 2 41.042 40.661 40.535 40.615 40.304 40.274 42.069	41.213 Lamborgh Sector 3 17:08:15.601 29.042 28.625 28.414 28.585 28.584 28.428 36.136	227.3 ini Hura II Baro T. Spd 223.6 232.7 232.7 232.7 232.7 232.7 232.7 232.7	17:47:04.863 can GT3 EVO ne Rampante Elapsed 17:08:15.601 17:09:49.023 17:11:21.326 17:12:53.127 17:14:25.230 17:15:56.830 17:17:28.357 17:19:09.038	2 3 4 5 6 7 8 9 10 11 12 13 14	1:32.731 1:39.065 1:32.241 1:32.079 1:38.705 1:32.019 1:33.069 1:32.119 1:31.802 1:40.274 P 2:49.856 1:31.350	22.882 23.333 22.771 22.798 22.674 22.537 22.645 22.559 22.568 1:38.726 22.481 22.372	40.681 45.194 40.726 40.678 41.433 40.767 41.623 40.759 40.651 40.783 42.782 40.055 40.218	29.168 30.538 28.744 28.603 34.598 28.491 28.909 28.715 28.592 36.923 28.348 28.814 28.232	233.7 234.2 231.7 233.7 235.2 235.2 235.2 233.7 234.7 230.7 234.2 233.7	17:09:05.613 17:10:44.678 17:12:16.919 17:13:48.998 17:15:27.703 17:16:59.722 17:18:32.791 17:20:04.910 17:21:36.712 17:23:16.986 17:26:06.842 17:27:38.192 17:29:09.014
22 B Lap D 1 2 3 4 5 6 7 8 9	AM Time 17:08:15.601 1:33.422 1:32.303 1:31.801 1:32.103 1:31.600 1:31.527 1:40.681 P 5:36.575	26.453 Giuseppe Cipri Sector 1 17:06:43.361 23.338 23.017 22.852 22.903 22.712 22.825 22.476 4:27.051	43.815 Sector 2 41.042 40.661 40.535 40.615 40.304 40.274 42.069 40.782	41.213 Lamborgh Sector 3 17:08:15.601 29.042 28.625 28.414 28.585 28.584 28.428 36.136 28.742	227.3 ini Hura II Barc T. Spd 223.6 232.7 232.7 232.7 232.7 232.7 232.7 232.7 232.7 231.7	17:47:04.863 can GT3 EVO ne Rampante Elapsed 17:08:15.601 17:09:49.023 17:11:21.326 17:12:53.127 17:14:25.230 17:15:56.830 17:17:28.357 17:19:09.038 17:24:45.613	2 3 4 5 6 7 8 9 10 11 12 13 14 15	1:32.731 1:39.065 1:32.241 1:32.079 1:38.705 1:32.019 1:33.069 1:32.119 1:40.274 F 2:49.856 1:31.350 1:30.822 1:30.786	22.882 23.333 22.771 22.798 22.674 22.537 22.645 22.559 22.568 1:38.726 22.481 22.372 22.410	40.681 45.194 40.726 40.678 41.433 40.767 41.623 40.759 40.651 40.783 42.782 40.055 40.218 40.171	29.168 30.538 28.744 28.603 34.598 28.491 28.909 28.715 28.592 36.923 28.348 28.814 28.232 28.205	233.7 234.2 231.7 233.7 235.2 233.2 235.2 233.7 234.7 230.7 234.2 233.7 234.2	17:09:05.613 17:10:44.678 17:12:16.919 17:13:48.998 17:15:27.703 17:16:59.722 17:18:32.791 17:20:04.910 17:21:36.712 17:23:16.986 17:26:06.842 17:27:38.192 17:29:09.014 17:30:39.800
22 8 Lap D 1 2 3 4 5 6 7 8 9 10	1:51.481 P AM Time 17:08:15.601 1:33.422 1:32.303 1:31.801 1:31.600 1:31.527 1:40.681 P 5:36.575 1:30.936	26.453 Giuseppe Cipri Sector 1 17:06:43.361 23.338 23.017 22.852 22.903 22.712 22.825 22.476 4:27.051 22.456	43.815 Sector 2 41.042 40.661 40.535 40.615 40.304 40.274 42.069 40.782 40.316	41.213 Lamborgh Sector 3 17:08:15.601 29.042 28.625 28.414 28.585 28.584 28.428 36.136 28.742 28.164	227.3 ini Hura II Barc T. Spd 223.6 232.7 232.7 232.7 232.7 232.7 232.7 232.7 232.7 232.7 232.7 232.7	17:47:04.863 can GT3 EVO nne Rampante Elapsed 17:08:15.601 17:09:49.023 17:11:21.326 17:12:53.127 17:14:25.230 17:15:56.830 17:17:28.357 17:19:09.038 17:24:45.613 17:26:16.549	2 3 4 5 6 7 8 9 10 11 12 13 14 15 16	1:32.731 1:30.065 1:32.241 1:32.079 1:38.705 1:32.019 1:33.069 1:32.119 1:40.274 P 2:49.856 1:31.350 1:30.822 1:30.786 1:33.248	22.882 23.333 22.771 22.798 22.674 22.537 22.645 22.559 22.568 1:38.726 22.481 22.372 22.410 22.706	40.681 45.194 40.726 40.678 41.433 40.767 41.623 40.759 40.651 40.783 42.782 40.055 40.218 40.171 40.445	29.168 30.538 28.744 28.603 34.598 28.491 28.909 28.715 28.592 36.923 28.348 28.814 28.232 28.205 30.097	233.7 234.2 231.7 235.2 235.2 235.2 235.7 233.7 234.7 230.7 234.2 233.7 234.2	17:09:05.613 17:10:44.678 17:12:16.919 17:13:48.998 17:15:27.703 17:16:59.722 17:18:32.791 17:20:04.910 17:21:36.712 17:23:16.986 17:26:06.842 17:27:38.192 17:29:09.014 17:30:39.800 17:32:13.048
22 8 Lap D 1 2 3 4 5 6 7 8 9 10 11	AM Time 17:08:15.601 1:33.422 1:32.303 1:31.801 1:32.103 1:31.527 1:40.681 P 5:36.575 1:30.936 1:30.667	26.453 Giuseppe Cipri Sector 1 17:06:43.361 23.338 23.017 22.852 22.903 22.712 22.825 22.476 4:27.051 22.456 22.416	43.815 Sector 2 41.042 40.661 40.535 40.615 40.304 40.274 42.069 40.782 40.316 40.056	41.213 Lamborgh Sector 3 17:08:15.601 29.042 28.625 28.414 28.585 28.584 28.428 36.136 28.742 28.164 28.195	227.3 ini Hura II Barc 7. Spd 223.6 232.7 232.7 232.7 232.7 232.7 232.7 232.7 234.7 236.3	17:47:04.863 can GT3 EVO me Rampante Elapsed 17:08:15.601 17:09:49.023 17:11:21.326 17:12:53.127 17:14:25.230 17:15:56.830 17:17:28.357 17:19:09.038 17:24:45.613 17:26:16.549 17:27:47.216	2 3 4 5 6 7 8 9 10 11 12 13 14 15 16 17	1:32.731 1:30.065 1:32.241 1:32.079 1:38.705 1:32.019 1:32.119 1:31.802 1:40.274 P 2:49.856 1:31.350 1:30.822 1:30.786 1:33.248 1:32.213	22.882 23.333 22.771 22.798 22.674 22.761 22.537 22.645 22.559 22.568 1:38.726 22.481 22.372 22.410 22.706 22.533	40.681 45.194 40.726 40.678 41.433 40.767 41.623 40.759 40.651 40.783 42.782 40.055 40.218 40.171 40.445 40.200	29.168 30.538 28.744 28.603 34.598 28.491 28.909 28.715 28.592 36.923 28.348 28.814 28.232 28.205 30.097 29.480	233.7 234.2 231.7 235.2 235.2 235.2 233.7 234.7 230.7 234.2 233.7 234.2 233.2 235.2	17:09:05.613 17:10:44.678 17:12:16.919 17:13:48.998 17:15:27.703 17:16:59.722 17:18:32.791 17:20:04.910 17:21:36.712 17:23:16.986 17:26:06.842 17:27:38.192 17:29:09.014 17:30:39.800 17:32:13.048 17:33:45.261
22 8 Lap D 1 2 3 4 5 6 7 8 9 10 11 12	AM Time 17:08:15.601 1:33.422 1:32.303 1:31.801 1:31.527 1:40.681 P 5:36.575 1:30.936 1:31.017	26.453 Giuseppe Cipri Sector 1 17:06:43.361 23.338 23.017 22.852 22.903 22.712 22.825 22.476 4:27.051 22.456 22.416 22.357	43.815 Sector 2 41.042 40.661 40.535 40.615 40.304 40.274 42.069 40.782 40.316 40.056 40.051	41.213 Lamborgh Sector 3 17:08:15.601 29.042 28.625 28.414 28.585 28.584 28.428 36.136 28.742 28.164 28.195 28.609	227.3 ini Hura II Barc 223.6 232.7 232.7 232.7 232.7 232.7 232.7 232.7 232.7 233.7 231.2 234.7 236.3 235.8	17:47:04.863 can GT3 EVO me Rampante Elapsed 17:08:15.601 17:09:49.023 17:11:21.326 17:12:53.127 17:14:25.230 17:15:56.830 17:17:28.357 17:19:09.038 17:24:45.613 17:26:16.549 17:27:47.216 17:29:18.233	2 3 4 5 6 7 8 9 10 11 12 13 14 15 16 17 18	1:32.731 1:39.965 1:32.241 1:32.079 1:38.705 1:32.019 1:33.069 1:32.119 1:31.802 1:40.274 P 2:49.856 1:31.350 1:30.822 1:30.786 1:33.248 1:32.213 1:30.901	22.882 23.333 22.771 22.798 22.674 22.761 22.537 22.645 22.559 22.568 1.38.726 22.481 22.372 22.410 22.706 22.533 22.705	40.681 45.194 40.726 40.678 41.433 40.767 41.623 40.759 40.651 40.783 42.782 40.055 40.218 40.171 40.445 40.200 40.059	29.168 30.538 28.744 28.603 34.598 28.491 28.909 28.715 28.592 36.923 28.348 28.814 28.232 28.205 30.097 29.480 28.137	233.7 234.2 231.7 235.2 235.2 235.2 233.7 234.7 234.7 234.2 233.7 234.2 235.2 235.2 235.2	17:09:05.613 17:10:44.678 17:12:16.919 17:13:48.998 17:15:27.703 17:16:59.722 17:18:32.791 17:20:04.910 17:21:36.712 17:23:16.986 17:26:06.842 17:27:38.192 17:29:09.014 17:30:39.800 17:32:13.048 17:33:45.261 17:35:16.162
22 8 Lap D 1 2 3 4 5 6 7 8 9 10 11 12 13	AM Time 17:08:15.601 1:33.422 1:32.303 1:31.801 1:32.103 1:31.527 1:40.681 P 5:36.575 1:30.936 1:31.017 1:31.856	26.453 Giuseppe Cipri Sector 1 17:06:43.361 23.338 23.017 22.852 22.903 22.712 22.825 22.476 4:27.051 22.456 22.416 22.357 22.366	43.815 Sector 2 41.042 40.661 40.535 40.615 40.304 40.274 42.069 40.782 40.316 40.056 40.051 41.087	41.213 Lamborgh Sector 3 17:08:15.601 29.042 28.625 28.414 28.585 28.584 28.428 36.136 28.742 28.164 28.195 28.609 28.403	227.3 ini Hura II Barc 223.6 232.7 232.7 232.7 232.7 232.7 232.7 232.7 232.7 233.7 231.2 234.7 236.3 235.8 236.8	17:47:04.863 can GT3 EVO ne Rampante Elapsed 17:08:15.601 17:09:49.023 17:11:21.326 17:12:53.127 17:14:25.230 17:15:56.830 17:17:28.357 17:19:09.038 17:24:45.613 17:26:16.549 17:27:47.216 17:29:18.233 17:30:50.089	2 3 4 5 6 7 8 9 10 11 12 13 14 15 16 17 18 19	1:32.731 1:39.065 1:32.241 1:32.079 1:38.705 1:32.019 1:33.069 1:32.119 1:31.802 1:40.274 P 2:49.856 1:31.350 1:30.822 1:30.786 1:33.248 1:32.213 1:30.901 1:35.838	22.882 23.333 22.771 22.798 22.674 22.761 22.537 22.645 22.559 22.568 1:38.726 22.481 22.372 22.410 22.706 22.533 22.705 22.511	40.681 45.194 40.726 40.678 41.433 40.767 41.623 40.759 40.651 40.783 42.782 40.055 40.218 40.171 40.445 40.200 40.059 43.160	29.168 30.538 28.744 28.603 34.598 28.491 28.909 28.715 28.592 36.923 28.348 28.814 28.232 28.205 30.097 29.480 28.137 30.167	233.7 234.2 231.7 235.2 235.2 235.2 233.7 234.7 234.2 233.7 234.2 233.2 235.2 235.2	17:09:05.613 17:10:44.678 17:12:16.919 17:13:48.998 17:15:27.703 17:16:59.722 17:18:32.791 17:20:04.910 17:21:36.712 17:23:16.986 17:26:06.842 17:27:38.192 17:29:09.014 17:30:39.800 17:32:13.048 17:35:16.162 17:36:52.000
22 8 Lap D 1 2 3 4 5 6 7 8 9 10 11 12 13 14	AM Time 17:08:15.601 1:33.422 1:32.303 1:31.801 1:32.103 1:31.527 1:40.681 P 5:36.575 1:30.936 1:30.667 1:31.017 1:31.856 1:34.126	26.453 Giuseppe Cipri Sector 1 17:06:43.361 23.338 23.017 22.852 22.903 22.712 22.825 22.476 4:27.051 22.456 22.416 22.357 22.366 22.447	43.815 Sector 2 41.042 40.661 40.535 40.615 40.304 40.274 42.069 40.782 40.316 40.056 40.051 41.087 40.068	41.213 Lamborgh Sector 3 17:08:15.601 29.042 28.625 28.414 28.585 28.584 28.428 36.136 28.742 28.164 28.195 28.609 28.403 31.611	227.3 ini Hura II Baro 223.6 232.7 232.7 232.7 232.7 232.7 232.7 232.7 232.7 232.8 236.8 236.8 235.8	17:47:04.863 can GT3 EVO ne Rampante Elapsed 17:08:15.601 17:09:49.023 17:11:21.326 17:12:53.127 17:14:25.230 17:15:56.830 17:17:28.357 17:19:09.038 17:24:45.613 17:26:16.549 17:27:47.216 17:29:18.233 17:30:50.089 17:32:24.215	2 3 4 5 6 7 8 9 10 11 12 13 14 15 16 17 18 19 20	1:32.731 1:39.065 1:32.241 1:32.079 1:38.705 1:32.019 1:33.069 1:32.119 1:31.802 1:40.274 P 2:49.856 1:31.350 1:30.822 1:30.786 1:33.248 1:32.213 1:30.901 1:35.838 1:30.592	22.882 23.333 22.771 22.798 22.674 22.761 22.537 22.645 22.559 22.568 1:38.726 22.481 22.372 22.410 22.706 22.533 22.705 22.511 22.427	40.681 45.194 40.726 40.678 41.433 40.767 41.623 40.759 40.651 40.783 42.782 40.055 40.218 40.171 40.445 40.200 40.059 43.160 40.117	29.168 30.538 28.744 28.603 34.598 28.491 28.909 28.715 28.592 36.923 28.348 28.814 28.232 28.205 30.097 29.480 28.137 30.167 28.048	233.7 234.2 231.7 235.2 235.2 235.2 233.7 234.7 234.2 233.7 234.2 233.2 235.2 235.2 235.2	17:09:05.613 17:10:44.678 17:12:16.919 17:13:48.998 17:15:27.703 17:16:59.722 17:18:32.791 17:20:04.910 17:21:36.712 17:23:16.986 17:26:06.842 17:27:38.192 17:29:09.014 17:30:39.800 17:32:13.048 17:33:45.261 17:36:52.000 17:38:22.592
22 8 Lap D 1 2 3 4 5 6 7 8 9 10 11 12 13 14 15	1:51.481 P AM Time 17:08:15.601 1:33.422 1:32.303 1:31.801 1:31.600 1:31.527 1:40.681 P 5:36.575 1:30.936 1:30.667 1:31.017 1:34.1866 1:34.126 1:30.901	26.453 Giuseppe Cipri Sector 1 17:06:43.361 23.338 23.017 22.852 22.903 22.712 22.825 22.476 4:27.051 22.456 22.416 22.357 22.366 22.447 22.497	43.815 Sector 2 41.042 40.661 40.535 40.615 40.304 40.274 42.069 40.782 40.316 40.056 40.051 41.087 40.068 40.346	41.213 Lamborgh Sector 3 17:08:15.601 29.042 28.625 28.414 28.585 28.584 28.428 36.136 28.742 28.164 28.195 28.609 28.403 31.611 28.058	227.3 ini Hura II Barc T. Spd 223.6 232.7 232.7 232.7 232.7 232.7 232.7 231.2 234.7 236.3 235.8 235.8 235.8	17:47:04.863 can GT3 EVO ne Rampante Elapsed 17:08:15.601 17:09:49.023 17:11:21.326 17:12:53.127 17:14:25.230 17:15:56.830 17:17:28.357 17:19:09.038 17:24:45.613 17:26:16.549 17:27:47.216 17:29:18.233 17:30:50.089 17:32:24.215 17:33:55.116	2 3 4 5 6 7 8 9 10 11 12 13 14 15 16 17 18 19 20 21	1:32.731 1:39.065 1:32.241 1:32.079 1:38.705 1:32.019 1:33.069 1:32.119 1:31.802 1:40.274 F 2:49.856 1:31.350 1:30.822 1:30.786 1:33.248 1:32.213 1:30.901 1:35.838 1:30.592 1:30.628	22.882 23.333 22.771 22.798 22.674 22.761 22.537 22.645 22.559 22.568 1:38.726 22.481 22.372 22.410 22.706 22.533 22.705 22.511 22.427 22.470	40.681 45.194 40.726 40.678 41.433 40.767 41.623 40.759 40.651 40.783 42.782 40.055 40.218 40.171 40.445 40.200 40.059 43.160 40.117 40.055	29.168 30.538 28.744 28.603 34.598 28.491 28.909 28.715 28.592 36.923 28.348 28.814 28.232 28.205 30.097 29.480 28.137 30.167 28.048 28.103	233.7 234.2 231.7 235.2 235.2 235.2 233.7 234.7 234.2 233.7 234.2 235.2 235.2 235.2 235.2 235.2	17:09:05.613 17:10:44.678 17:12:16.919 17:13:48.998 17:15:27.703 17:16:59.722 17:18:32.791 17:20:04.910 17:21:36.712 17:23:16.986 17:26:06.842 17:27:38.192 17:29:09.014 17:30:39.800 17:32:13.048 17:33:45.261 17:36:52.000 17:38:22.592 17:39:53.220
22 8 Lap D 1 2 3 4 5 6 7 8 9 10 11 12 13 14	AM Time 17:08:15.601 1:33.422 1:32.303 1:31.801 1:32.103 1:31.527 1:40.681 P 5:36.575 1:30.936 1:30.667 1:31.017 1:31.856 1:34.126	26.453 Giuseppe Cipri Sector 1 17:06:43.361 23.338 23.017 22.852 22.903 22.712 22.825 22.476 4:27.051 22.456 22.416 22.357 22.366 22.447 22.497	43.815 Sector 2 41.042 40.661 40.535 40.615 40.304 40.274 42.069 40.782 40.316 40.056 40.051 41.087 40.068	41.213 Lamborgh Sector 3 17:08:15.601 29.042 28.625 28.414 28.585 28.584 28.428 36.136 28.742 28.164 28.195 28.609 28.403 31.611 28.058	227.3 ini Hura II Barc T. Spd 223.6 232.7 232.7 232.7 232.7 232.7 232.7 231.2 234.7 236.3 235.8 235.8 235.8	17:47:04.863 can GT3 EVO ne Rampante Elapsed 17:08:15.601 17:09:49.023 17:11:21.326 17:12:53.127 17:14:25.230 17:15:56.830 17:17:28.357 17:19:09.038 17:24:45.613 17:26:16.549 17:27:47.216 17:29:18.233 17:30:50.089 17:32:24.215	2 3 4 5 6 7 8 9 10 11 12 13 14 15 16 17 18 19 20 21 22	1:32.731 1:30.065 1:32.241 1:32.079 1:38.705 1:32.019 1:33.069 1:32.119 1:31.802 1:40.274 P 2:49.856 1:31.350 1:30.822 1:30.786 1:33.248 1:32.213 1:30.901 1:35.838 1:30.592 1:30.628 1:30.807	22.882 23.333 22.771 22.798 22.674 22.761 22.537 22.645 22.559 22.568 1:38.726 22.481 22.372 22.410 22.706 22.533 22.705 22.511 22.427 22.480	40.681 45.194 40.726 40.678 41.433 40.767 41.623 40.759 40.651 40.783 42.782 40.055 40.218 40.171 40.445 40.200 40.059 43.160 40.117 40.055 40.237	29.168 30.538 28.744 28.603 34.598 28.491 28.909 28.715 28.592 36.923 28.348 28.814 28.232 28.205 30.097 29.480 28.137 30.167 28.048 28.103 28.090	233.7 234.2 231.7 235.2 233.2 235.2 233.7 234.7 234.2 233.7 234.2 235.2 235.2 235.2 235.2 235.2 235.2	17:09:05.613 17:10:44.678 17:12:16.919 17:13:48.998 17:15:27.703 17:16:59.722 17:18:32.791 17:20:04.910 17:21:36.712 17:23:16.986 17:26:06.842 17:29:09.014 17:30:39.800 17:32:13.048 17:33:45.261 17:35:16.162 17:36:52.000 17:38:22.592 17:41:24.027
22 8 Lap D 1 2 3 4 5 6 7 8 9 10 11 12 13 14 15	1:51.481 P AM Time 17:08:15.601 1:33.422 1:32.303 1:31.801 1:31.600 1:31.527 1:40.681 P 5:36.575 1:30.936 1:30.667 1:31.017 1:34.1866 1:34.126 1:30.901	26.453 Giuseppe Cipri Sector 1 17:06:43.361 23.338 23.017 22.852 22.903 22.712 22.825 22.476 4:27.051 22.456 22.416 22.357 22.366 22.447 22.497	43.815 Sector 2 41.042 40.661 40.535 40.615 40.304 40.274 42.069 40.782 40.316 40.056 40.051 41.087 40.068 40.346	41.213 Lamborgh Sector 3 17:08:15.601 29.042 28.625 28.414 28.585 28.584 28.428 36.136 28.742 28.164 28.195 28.609 28.403 31.611 28.058	227.3 ini Hura II Barc T. Spd 223.6 232.7 232.7 232.7 232.7 232.7 232.7 231.2 234.7 236.3 235.8 235.8 235.8	17:47:04.863 can GT3 EVO ne Rampante Elapsed 17:08:15.601 17:09:49.023 17:11:21.326 17:12:53.127 17:14:25.230 17:15:56.830 17:17:28.357 17:19:09.038 17:24:45.613 17:26:16.549 17:27:47.216 17:29:18.233 17:30:50.089 17:32:24.215 17:33:55.116	2 3 4 5 6 7 8 9 10 11 12 13 14 15 16 17 18 19 20 21 22 23	1:32.731 1:30.065 1:32.241 1:32.079 1:38.705 1:32.019 1:32.019 1:32.119 1:31.802 1:40.274 P 2:49.856 1:31.350 1:30.822 1:30.786 1:33.248 1:32.213 1:30.901 1:35.838 1:30.592 1:30.807 1:30.807 1:31.345	22.882 23.333 22.771 22.798 22.674 22.761 22.537 22.645 22.559 22.568 1:38.726 22.481 22.372 22.410 22.706 22.533 22.705 22.511 22.427 22.470 22.480 22.633	40.681 45.194 40.726 40.678 41.433 40.767 41.623 40.759 40.651 40.783 42.782 40.055 40.218 40.171 40.445 40.200 40.059 43.160 40.117 40.055 40.237 40.437	29.168 30.538 28.744 28.603 34.598 28.491 28.909 28.715 28.592 36.923 28.348 28.814 28.232 28.205 30.097 29.480 28.137 30.167 28.048 28.103 28.090 28.275	233.7 234.2 231.7 235.2 233.2 235.2 233.7 234.7 234.2 233.2 235.2 235.2 235.2 235.2 235.2 233.7 234.2 233.7	17:09:05.613 17:10:44.678 17:12:16.919 17:13:48.998 17:15:27.703 17:16:59.722 17:18:32.791 17:20:04.910 17:21:36.712 17:23:16.986 17:26:06.842 17:27:38.192 17:29:09.014 17:30:39.800 17:32:13.048 17:33:45.261 17:35:16.162 17:36:52.000 17:38:22.592 17:39:53.220 17:41:24.027 17:42:55.372
22 8 Lap D 1 2 3 4 5 6 7 8 9 10 11 12 13 14 15	1:51.481 P AM Time 17:08:15.601 1:33.422 1:32.303 1:31.801 1:31.600 1:31.527 1:40.681 P 5:36.575 1:30.936 1:30.667 1:31.017 1:34.1866 1:34.126 1:30.901	26.453 Giuseppe Cipri Sector 1 17:06:43.361 23.338 23.017 22.852 22.903 22.712 22.825 22.476 4:27.051 22.456 22.416 22.357 22.366 22.447 22.497	43.815 Sector 2 41.042 40.661 40.535 40.615 40.304 40.274 42.069 40.782 40.316 40.056 40.051 41.087 40.068 40.346	41.213 Lamborgh Sector 3 17:08:15.601 29.042 28.625 28.414 28.585 28.584 28.428 36.136 28.742 28.164 28.195 28.609 28.403 31.611 28.058	227.3 ini Hura II Barc T. Spd 223.6 232.7 232.7 232.7 232.7 232.7 232.7 231.2 234.7 236.3 235.8 235.8 235.8	17:47:04.863 can GT3 EVO ne Rampante Elapsed 17:08:15.601 17:09:49.023 17:11:21.326 17:12:53.127 17:14:25.230 17:15:56.830 17:17:28.357 17:19:09.038 17:24:45.613 17:26:16.549 17:27:47.216 17:29:18.233 17:30:50.089 17:32:24.215 17:33:55.116	2 3 4 5 6 7 8 9 10 11 12 13 14 15 16 17 18 19 20 21 22 23 24	1:32.731 1:39.065 1:32.241 1:32.079 1:38.705 1:32.019 1:33.069 1:32.119 1:31.802 1:40.274 P 2:49.856 1:31.350 1:30.822 1:30.786 1:33.248 1:32.213 1:30.901 1:35.838 1:30.592 1:30.628 1:30.807 1:31.345 1:30.963	22.882 23.333 22.771 22.798 22.674 22.761 22.537 22.645 22.559 22.568 1.38.726 22.481 22.372 22.410 22.706 22.533 22.705 22.511 22.427 22.470 22.480 22.633 22.549	40.681 45.194 40.726 40.678 41.433 40.767 41.623 40.759 40.651 40.783 42.782 40.055 40.218 40.171 40.445 40.200 40.059 43.160 40.117 40.055 40.237 40.437 40.437	29.168 30.538 28.744 28.603 34.598 28.491 28.909 28.715 28.592 36.923 28.348 28.814 28.232 28.205 30.097 29.480 28.137 30.167 28.048 28.103 28.090 28.275 28.259	233.7 234.2 231.7 235.2 233.2 235.2 233.7 234.7 234.2 233.2 235.2 235.2 235.2 232.7 235.2 233.7 234.2 233.7 234.7	17:09:05.613 17:10:44.678 17:12:16.919 17:13:48.998 17:15:27.703 17:16:59.722 17:18:32.791 17:20:04.910 17:21:36.712 17:23:16.986 17:26:06.842 17:27:38.192 17:29:09.014 17:30:39.800 17:32:13.048 17:33:45.261 17:35:16.162 17:36:52.000 17:38:22.592 17:39:53.220 17:41:24.027 17:42:55.372 17:44:26.335
22 8 Lap D 1 2 3 4 5 6 7 8 9 10 11 12 13 14 15	1:51.481 P AM Time 17:08:15.601 1:33.422 1:32.303 1:31.801 1:31.600 1:31.527 1:40.681 P 5:36.575 1:30.936 1:30.667 1:31.017 1:34.1866 1:34.126 1:30.901	26.453 Giuseppe Cipri Sector 1 17:06:43.361 23.338 23.017 22.852 22.903 22.712 22.825 22.476 4:27.051 22.456 22.416 22.357 22.366 22.447 22.497	43.815 Sector 2 41.042 40.661 40.535 40.615 40.304 40.274 42.069 40.782 40.316 40.056 40.051 41.087 40.068 40.346	41.213 Lamborgh Sector 3 17:08:15.601 29.042 28.625 28.414 28.585 28.584 28.428 36.136 28.742 28.164 28.195 28.609 28.403 31.611 28.058	227.3 ini Hura II Barc T. Spd 223.6 232.7 232.7 232.7 232.7 232.7 232.7 231.2 234.7 236.3 235.8 235.8 235.8	17:47:04.863 can GT3 EVO ne Rampante Elapsed 17:08:15.601 17:09:49.023 17:11:21.326 17:12:53.127 17:14:25.230 17:15:56.830 17:17:28.357 17:19:09.038 17:24:45.613 17:26:16.549 17:27:47.216 17:29:18.233 17:30:50.089 17:32:24.215 17:33:55.116	2 3 4 5 6 7 8 9 10 11 12 13 14 15 16 17 18 19 20 21 22 23	1:32.731 1:30.065 1:32.241 1:32.079 1:38.705 1:32.019 1:32.019 1:32.119 1:31.802 1:40.274 P 2:49.856 1:31.350 1:30.822 1:30.786 1:33.248 1:32.213 1:30.901 1:35.838 1:30.592 1:30.807 1:30.807 1:31.345	22.882 23.333 22.771 22.798 22.674 22.761 22.537 22.645 22.559 22.568 1.38.726 22.481 22.372 22.410 22.706 22.533 22.705 22.511 22.427 22.470 22.480 22.633 22.549 22.425	40.681 45.194 40.726 40.678 41.433 40.767 41.623 40.759 40.651 40.783 42.782 40.055 40.218 40.171 40.445 40.200 40.059 43.160 40.117 40.055 40.237 40.437	29.168 30.538 28.744 28.603 34.598 28.491 28.909 28.715 28.592 36.923 28.348 28.814 28.232 28.205 30.097 29.480 28.137 30.167 28.048 28.103 28.090 28.275 28.259 28.217	233.7 234.2 231.7 235.2 233.2 235.2 233.7 234.7 234.2 233.2 235.2 235.2 232.7 235.2 233.7 234.2 233.7 234.7 234.7	17:09:05.613 17:10:44.678 17:12:16.919 17:13:48.998 17:15:27.703 17:16:59.722 17:18:32.791 17:20:04.910 17:21:36.712 17:23:16.986 17:26:06.842 17:27:38.192 17:29:09.014 17:30:39.800 17:32:13.048























33		Miloš Pavlović		Lamborghin	i Hurac	an GT3 EVO2	54		Dexter Müller			Merced	des AMG GT3
	PROAM	Sanporn Jao-J	avanil			ıldi Motorsport	•	PROAM	Yannick Mettle	r		(CBRX by SPS
Lap D	<u>Time</u>	Sector 1	Sector 2	Sector 3	T. Spd	Elapsed	Lap D	<u>Time</u>	Sector 1	Sector 2	Sector 3	T. Spd	Elapsed
1	17:09:48.557	17:08:37.068	42.250	29.239	223.1	17:09:48.557	1	17:08:19.137	17:07:06.682	42.908	29.547	204.5	17:08:19.137
2	1:36.247	24.688	42.049	29.510	227.3	17:11:24.804	2	1:35.535	23.515	42.036	29.984	228.3	17:09:54.672
3	1:35.546	23.512	42.774	29.260	229.2	17:13:00.350	3	1:35.108	23.802	41.867	29.439	203.3	17:11:29.780
4	1:43.062	23.200	47.691	32.171	230.7	17:14:43.412	4	1:33.334	23.050	41.189	29.095	229.7	17:13:03.114
5	1:33.880	23.580	41.374	28.926	230.2	17:16:17.292	5	1:35.050	23.010	41.575	30.465	229.7	17:14:38.164
6	1:39.560 P	23.234	41.377	34.949	230.7	17:17:56.852	6	1:33.374	23.086	41.337	28.951	228.3	17:16:11.538
7	2:58.578	1:47.679	41.826	29.073	171.1	17:20:55.430	7	1:33.407	23.089	41.254	29.064	227.8	17:17:44.945
8	1:33.289	22.985	41.070	29.234	230.7	17:22:28.719	8	1:34.483	22.977	41.514	29.992	228.3	17:19:19.428
9	1:33.357	23.062	41.410	28.885	230.7	17:24:02.076	9	1:34.142	23.138	41.239	29.765	228.8	17:20:53.570
10	1:33.654	22.996	41.568	29.090	231.2	17:25:35.730	10	1:33.458	23.060	41.391	29.007	230.7	17:22:27.028
11	1:33.638	23.045	41.331	29.262	230.2	17:27:09.368	11	1:33.141	23.101	41.231	28.809	230.2	17:24:00.169
12	1:33.460	23.087	41.320	29.053	230.2	17:28:42.828	12	1:39.873 P	22.924	42.380	34.569	228.8	17:25:40.042
13	1:33.210	23.024	41.058	29.128	230.7	17:30:16.038	13	2:40.353	1:30.130	41.360	28.863	207.2	17:28:20.395
14	1:33.446	23.039	41.360	29.047	230.2	17:31:49.484	14	1:33.104	22.961	<u>40.915</u>	29.228	231.7	17:29:53.499
15	1:35.331	23.201	43.097	29.033	230.2	17:33:24.815	15	1:33.118	23.035	41.232	28.851	230.2	17:31:26.617
16	1:32.817	23.019	<u>41.001</u>	<u>28.797</u>	231.2	17:34:57.632	16	1:32.607	22.866	41.002	28.739	228.8	17:32:59.224
17	1:33.753	22.898	41.569	29.286	231.2	17:36:31.385	17	1:32.509	22.791	40.955	28.763	229.7	17:34:31.733
18	1:39.064 P	23.129	41.166	34.769	230.7	17:38:10.449	18	1:32.782	22.809	41.126	28.847	230.7	17:36:04.515
19	2:48.202	1:37.878	41.268	29.056	227.3	17:40:58.651	19	1:32.700	22.778	41.122	28.800	231.2	17:37:37.215
20	1:33.396	22.939	41.572	28.885	231.2	17:42:32.047	20	1:33.116	22.990	41.268	28.858	229.2	17:39:10.331
21	1:33.006	22.997	41.083	28.926	231.2	17:44:05.053	21	1:32.700	22.879	41.059	28.762	229.7	17:40:43.031
22	1:33.945	22.893	41.009	30.043	231.2	17:45:38.998	22	1:33.004	22.982	41.186	28.836	229.7	17:42:16.035
23	2:03.212 P	27.614	46.754	48.844	180.6	17:47:42.210	23	1:32.519	22.762	40.948	28.809	230.2	17:43:48.554
38		Nicolò Rosi			Fe	errari 296 GT3	24	1:32.497	22.762	40.967	28.768	230.2	17:45:21.051
50	DD0444						25	1:45.044 P	23.753	41.528	39.763	230.7	17:47:06.095
	PROAM												
Lan D		Niccolò Schirò	Sector 2	Sector 3		Kessel Racing	61		Jean-Claude S	aada	Ferr	ari 488	GT3 MY 2020
<u>Lap</u> <u>D</u>	Time	Sector 1	Sector 2 41 692	Sector 3	T. Spd	Elapsed	61	AM*	Jean-Claude S		Ferr	ari 488 (GT3 MY 2020 AF Corse
1	<u>Time</u> 17:07:14.994	Sector 1 17:06:04.056	41.692	29.246	T. Spd 227.3	Elapsed 17:07:14.994			Conrad Grune	wald	Ferr		AF Corse
1 2	Time 17:07:14.994 1:33.348	Sector 1 17:06:04.056 23.319	41.692 41.072	29.246 28.957	T. Spd 227.3 233.2	Elapsed 17:07:14.994 17:08:48.342	Lap D	<u>Time</u>	Conrad Grune	vald Sector 2	Sector 3	T. Spd	AF Corse Elapsed
1 2 3	Time 17:07:14.994 1:33.348 1:32.302	Sector 1 17:06:04.056 23.319 22.830	41.692 41.072 40.731	29.246 28.957 28.741	T. Spd 227.3 233.2 233.7	Elapsed 17:07:14.994 17:08:48.342 17:10:20.644	<u>Lap</u> <u>D</u>	Time 17:07:30.477	Conrad Grunev <u>Sector 1</u> 17:06:17.500	wald Sector 2 43.024	Sector 3 29.953	<u>T. Spd</u> 214.2	AF Corse Elapsed 17:07:30.477
1 2 3 4	Time 17:07:14.994 1:33.348 1:32.302 4:32.721	Sector 1 17:06:04.056 23.319 22.830 23.133	41.692 41.072 40.731 40.674	29.246 28.957 28.741 28.914	T. Spd 227.3 233.2 233.7 232.7	Elapsed 17:07:14.994 17:08:48.342 17:10:20.644 17:11:53.365	Lap D 1 2	7:07:30.477 1:34.792	Conrad Grunev Sector 1 17:06:17.500 23.607	Sector 2 43.024 41.605	Sector 3 29.953 29.580	T. Spd 214.2 228.8	AF Corse <u>Elapsed</u> 17:07:30.477 17:09:05.269
1 2 3 4 5	Time 17:07:14.994 1:33.348 1:32.302 1:32.721 1:38.140 P	Sector 1 17:06:04.056 23.319 22.830 23.133 23.042	41.692 41.072 40.731 40.674 41.064	29.246 28.957 28.741 28.914 34.034	T. Spd 227.3 233.2 233.7 232.7 233.7	Elapsed 17:07:14.994 17:08:48.342 17:10:20.644 17:11:53.365 17:13:31.505	<u>Lap</u> <u>D</u>	17:07:30.477 1:34.792 1:34.618	Sector 1 17:06:17.500 23.607 23.445	Sector 2 43.024 41.605 41.829	Sector 3 29.953 29.580 29.344	T. Spd 214.2 228.8 224.0	AF Corse Elapsed 17:07:30.477 17:09:05.269 17:10:39.887
1 2 3 4	Time 17:07:14.994 1:33.348 1:32.302 4:32.724 1:38.140 P 2:43.669	Sector 1 17:06:04.056 23.319 22.830 23.133 23.042 1:32.220	41.692 41.072 40.731 40.674 41.064 41.492	29.246 28.957 28.741 28.914 34.034 29.957	T. Spd 227.3 233.2 233.7 232.7 233.7 231.7	Elapsed 17:07:14.994 17:08:48.342 17:10:20.644 17:11:53.365 17:13:31.505 17:16:15.174	Lap D 1 2 3	Time 17:07:30.477 1:34.792 1:34.618 4:34.318	Conrad Gruner Sector 1 17:06:17.500 23.607 23.445 23.387	Sector 2 43.024 41.605 41.829 41.429	Sector 3 29.953 29.580 29.344 29.502	T. Spd 214.2 228.8 224.0 228.8	AF Corse Elapsed 17:07:30.477 17:09:05.269 17:10:39.887 17:12:14.205
1 2 3 4 5 6 7	Time 17:07:14.994 1:33.348 1:32.302 4:32.721 1:38.140 P 2:43.669 1:31.467	Sector 1 17:06:04.056 23.319 22.830 23.133 23.042 1:32.220 22.760	41.692 41.072 40.731 40.674 41.064 41.492 40.560	29.246 28.957 28.741 28.914 34.034 29.957 28.147	T. Spd 227.3 233.2 233.7 232.7 233.7 231.7 234.2	Elapsed 17:07:14.994 17:08:48.342 17:10:20.644 17:11:53.365 17:13:31.505 17:16:15.174 17:17:46.641	Lap D 1 2 3 4 5	Time 17:07:30.477 1:34.792 1:34.618 1:34.318 1:33.725	Conrad Grunev Sector 1 17:06:17.500 23.607 23.445 23.387 23.104	Sector 2 43.024 41.605 41.829 41.429 41.265	Sector 3 29.953 29.580 29.344 29.502 29.356	T. Spd 214.2 228.8 224.0 228.8 227.8	AF Corse Elapsed 17:07:30.477 17:09:05.269 17:10:39.887 17:12:14.205 17:13:47.930
1 2 3 4 5 6 7	Time 17:07:14.994 1:33.348 1:32.302 4:32.721 1:38.140 P 2:43.669 1:31.467 4:32.103	Sector 1 17:06:04.056 23.319 22.830 23.133 23.042 1:32.220 22.760 22.497	41.692 41.072 40.731 40.674 41.064 41.492 40.560 40.703	29.246 28.957 28.741 28.914 34.034 29.957 28.147 28.903	T. Spd 227.3 233.2 233.7 232.7 233.7 231.7 234.2 235.2	Elapsed 17:07:14.994 17:08:48.342 17:10:20.644 17:11:53.365 17:13:31.505 17:16:15.174 17:17:46.641 17:19:18.744	Lap D 1 2 3 4 5	7:07:30.477 1:34.792 1:34.618 1:34.318 1:33.725 1:35.021	Conrad Grunev Sector 1 17:06:17.500 23.607 23.445 23.387 23.104 23.048	wald Sector 2 43.024 41.605 41.829 41.429 41.265 41.856	Sector 3 29.953 29.580 29.344 29.502 29.356 30.117	T. Spd 214.2 228.8 224.0 228.8 227.8 230.7	AF Corse Elapsed 17:07:30.477 17:09:05.269 17:10:39.887 17:12:14.205 17:13:47.930 17:15:22.951
1 2 3 4 5 6 7 8	Time 17:07:14.994 1:33.348 1:32.302 1:32.721 1:38.140 P 2:43.669 1:31.467 1:32.103 1:30.831	Sector 1 17:06:04.056 23.319 22.830 23.133 23.042 1:32.220 22.760 22.497 22.627	41.692 41.072 40.731 40.674 41.064 41.492 40.560 40.703 40.181	29.246 28.957 28.741 28.914 34.034 29.957 28.147 28.903 28.023	T. Spd 227.3 233.2 233.7 232.7 231.7 231.7 234.2 235.2 234.7	Elapsed 17:07:14.994 17:08:48.342 17:10:20.644 17:11:53.365 17:13:31.505 17:16:15.174 17:17:46.641 17:19:18.744 17:20:49.575	Lap D 1 2 3 4 5 6 7	7 Time 17:07:30.477 1:34.792 1:34.618 4:34.318 4:33.725 1:35.021 1:34.168	Conrad Grunet Sector 1 17:06:17.500 23.607 23.445 23.387 23.104 23.048 23.165	wald Sector 2 43.024 41.605 41.829 41.429 41.265 41.856 41.441	Sector 3 29.953 29.580 29.344 29.502 29.356 30.117 29.562	T. Spd 214.2 228.8 224.0 228.8 227.8 230.7 231.7	AF Corse Elapsed 17:07:30.477 17:09:05.269 17:10:39.887 17:12:14.205 17:13:47.930 17:15:22.951 17:16:57.119
1 2 3 4 5 6 7 8 9	Time 17:07:14.994 1:33.348 1:32.302 1:32.721 1:38.140 P 2:43.669 1:31.467 1:30.831 1:30.608	Sector 1 17:06:04.056 23.319 22.830 23.133 23.042 1:32.220 22.760 22.497 22.627 22.466	41.692 41.072 40.731 40.674 41.064 41.492 40.560 40.703 40.181 40.113	29.246 28.957 28.741 28.914 34.034 29.957 28.147 28.903 28.023 28.029	T. Spd 227.3 233.2 233.7 232.7 231.7 234.2 235.2 234.7 235.8	Elapsed 17:07:14.994 17:08:48.342 17:10:20.644 17:11:53.365 17:13:31.505 17:16:15.174 17:17:46.641 17:19:18.744 17:20:49.575 17:22:20.183	Lap D 1 2 3 4 5 6 7 8	17:07:30.477 1:34.792 1:34.618 1:34.318 1:33.725 1:35.021 1:34.168 1:37.163	Conrad Gruner Sector 1 17:06:17.500 23.607 23.445 23.387 23.104 23.048 23.165 23.177	wald Sector 2 43.024 41.605 41.829 41.429 41.265 41.856 41.441 44.082	Sector 3 29.953 29.580 29.344 29.502 29.356 30.117 29.562 29.904	T. Spd 214.2 228.8 224.0 228.8 227.8 230.7 231.7 227.3	AF Corse Elapsed 17:07:30.477 17:09:05.269 17:10:39.887 17:12:14.205 17:13:47.930 17:15:22.951 17:16:57.119 17:18:34.282
1 2 3 4 5 6 7 8	Time 17:07:14.994 1:33.348 1:32.302 1:32.721 1:38.140 P 2:43.669 1:31.467 1:32.103 1:30.831	Sector 1 17:06:04.056 23.319 22.830 23.133 23.042 1:32.220 22.760 22.497 22.627	41.692 41.072 40.731 40.674 41.064 41.492 40.560 40.703 40.181	29.246 28.957 28.741 28.914 34.034 29.957 28.147 28.903 28.023	T. Spd 227.3 233.2 233.7 232.7 231.7 231.7 234.2 235.2 234.7 235.8 236.8	Elapsed 17:07:14.994 17:08:48.342 17:10:20.644 17:11:53.365 17:13:31.505 17:16:15.174 17:17:46.641 17:19:18.744 17:20:49.575 17:22:20.183 17:23:50.787	Lap D 1 2 3 4 5 6 7 8 9	Time 17:07:30.477 1:34.792 1:34.618 1:34.318 1:35.021 1:34.168 1:37.163 1:34.827	Sector 1 17:06:17.500 23.607 23.445 23.387 23.104 23.048 23.165 23.177 23.400	xald Sector 2 43.024 41.605 41.829 41.265 41.856 41.441 44.082 41.528	Sector 3 29.953 29.580 29.344 29.502 29.356 30.117 29.562 29.904 29.899	T. Spd 214.2 228.8 224.0 228.8 227.8 230.7 231.7 227.3 232.7	AF Corse Elapsed 17:07:30.477 17:09:05.269 17:10:39.887 17:12:14.205 17:13:47.930 17:15:22.951 17:16:57.119 17:18:34.282 17:20:09.109
1 2 3 4 5 6 7 8 9 10 11	Time 17:07:14.994 1:33.348 1:32.302 4:32.724 1:38.140 P 2:43.669 1:31.467 4:32.103 1:30.608 1:30.604 4:30.724	Sector 1 17:06:04.056 23.319 22.830 23.133 23.042 1:32.220 22.760 22.497 22.627 22.466 22.449 22.441	41.692 41.072 40.731 40.674 41.064 41.492 40.560 40.703 40.181 40.113 40.114	29.246 28.957 28.741 28.914 34.034 29.957 28.147 28.903 28.023 28.029 28.041 28.235	T. Spd 227.3 233.2 233.7 232.7 233.7 231.7 234.2 235.2 234.7 235.8 236.8 236.3	Elapsed 17:07:14.994 17:08:48.342 17:10:20.644 17:11:53.365 17:13:31.505 17:16:15.174 17:17:46.641 17:19:18.744 17:20:49.575 17:22:20.183 17:23:50.787 17:25:21.511	Lap D 1 2 3 4 5 6 7 8 9 10	Time 17:07:30.477 1:34.792 1:34.618 1:34.318 1:33.725 1:35.021 1:34.168 1:37.163 1:34.827 1:33.539	Sector 1 17:06:17.500 23.607 23.445 23.387 23.104 23.048 23.165 23.177 23.400 23.036	Sector 2 43.024 41.605 41.829 41.265 41.856 41.441 44.082 41.528 41.004	Sector 3 29.953 29.580 29.344 29.502 29.356 30.117 29.562 29.904 29.899 29.499	T. Spd 214.2 228.8 224.0 228.8 227.8 230.7 231.7 227.3 232.7 226.4	AF Corse Elapsed 17:07:30.477 17:09:05.269 17:10:39.887 17:12:14.205 17:13:47.930 17:15:22.951 17:16:57.119 17:18:34.282 17:20:09.109 17:21:42.648
1 2 3 4 5 6 7 8 9 10 11 12	Time 17:07:14.994 1:33.348 1:32.302 4:32.724 1:38.140 P 2:43.669 1:31.467 4:32.103 1:30.831 4:30.608 4:30.604 1:30.724 1:30.659	Sector 1 17:06:04.056 23.319 22.830 23.133 23.042 1:32.220 22.760 22.497 22.627 22.466 22.449 22.441 22.426	41.692 41.072 40.731 40.674 41.064 41.492 40.560 40.703 40.181 40.113 40.114 40.048 39.980	29.246 28.957 28.741 28.914 34.034 29.957 28.147 28.903 28.023 28.029 28.041 28.235 28.253	T. Spd 227.3 233.2 233.7 232.7 231.7 234.2 235.2 234.7 235.8 236.8 236.3 235.2	Elapsed 17:07:14.994 17:08:48.342 17:10:20.644 17:11:53.365 17:13:31.505 17:16:15.174 17:17:46.641 17:19:18.744 17:20:49.575 17:22:20.183 17:23:50.787 17:25:21.511 17:26:52.170	Lap D 1 2 3 4 5 6 7 8 9 10 11	Time 17:07:30.477 1:34.792 1:34.618 1:34.725 1:35.021 1:34.168 1:37.163 1:34.827 1:33.539 1:33.717	Sector 1 17:06:17.500 23.607 23.445 23.387 23.104 23.048 23.165 23.177 23.400 23.036 23.058	Sector 2 43.024 41.605 41.829 41.265 41.856 41.441 44.082 41.528 41.004 41.275	Sector 3 29.953 29.580 29.344 29.502 29.356 30.117 29.562 29.904 29.899 29.499 29.384	T. Spd 214.2 228.8 224.0 228.8 227.8 230.7 231.7 227.3 232.7 226.4 235.8	AF Corse Elapsed 17:07:30.477 17:09:05.269 17:10:39.887 17:12:14.205 17:13:47.930 17:15:22.951 17:16:57.119 17:18:34.282 17:20:09.109 17:21:42.648 17:23:16.365
1 2 3 4 5 6 7 8 9 10 11 12 13	Time 17:07:14.994 1:33.348 1:32.302 4:32.724 1:38.140 P 2:43.669 1:31.467 4:32.103 1:30.608 1:30.604 4:30.724	Sector 1 17:06:04.056 23.319 22.830 23.133 23.042 1:32.220 22.760 22.497 22.627 22.466 22.449 22.441 22.426 22.427	41.692 41.072 40.731 40.674 41.064 41.492 40.560 40.703 40.181 40.113 40.114	29.246 28.957 28.741 28.914 34.034 29.957 28.147 28.903 28.023 28.029 28.041 28.235	T. Spd 227.3 233.2 233.7 232.7 231.7 234.2 235.2 234.7 235.8 236.8 236.3 235.2 236.8	Elapsed 17:07:14.994 17:08:48.342 17:10:20.644 17:11:53.365 17:13:31.505 17:16:15.174 17:17:46.641 17:19:18.744 17:20:49.575 17:22:20.183 17:23:50.787 17:25:21.511	Lap D 1 2 3 4 5 6 7 8 9 10 11 12	Time 17:07:30.477 1:34.792 1:34.618 1:34.318 1:33.725 1:35.021 1:34.168 1:37.163 1:34.827 1:33.539	Sector 1 17:06:17.500 23.607 23.445 23.387 23.104 23.048 23.165 23.177 23.400 23.036	xald Sector 2 43.024 41.605 41.829 41.265 41.856 41.441 44.082 41.528 41.004 41.275 43.376	Sector 3 29.953 29.580 29.344 29.502 29.356 30.117 29.562 29.904 29.899 29.499 29.384 36.439	T. Spd 214.2 228.8 224.0 228.8 227.8 230.7 231.7 227.3 232.7 226.4 235.8 233.7	AF Corse Elapsed 17:07:30.477 17:09:05.269 17:10:39.887 17:12:14.205 17:13:47.930 17:15:22.951 17:16:57.119 17:18:34.282 17:20:09.109 17:21:42.648
1 2 3 4 5 6 7 8 9 10 11 12 13 14 15	Time 17:07:14.994 1:33.348 1:32.302 4:32.721 1:38.140 P 2:43.669 1:31.467 4:32.103 1:30.831 1:30.608 4:30.724 1:30.659 1:44.991	Sector 1 17:06:04.056 23.319 22.830 23.133 23.042 1:32.220 22.760 22.497 22.627 22.466 22.449 22.441 22.426	41.692 41.072 40.731 40.674 41.064 41.492 40.560 40.703 40.181 40.113 40.114 40.048 39.980 44.616 40.747	29.246 28.957 28.741 28.914 34.034 29.957 28.147 28.903 28.023 28.029 28.041 28.235 28.253 37.948 29.641	T. Spd 227.3 233.2 233.7 232.7 231.7 234.2 235.2 234.7 235.8 236.8 236.3 235.2 236.8	Elapsed 17:07:14.994 17:08:48.342 17:10:20.644 17:11:53.365 17:13:31.505 17:16:15.174 17:17:46.641 17:19:18.744 17:20:49.575 17:22:20.183 17:23:50.787 17:25:21.511 17:26:52.170 17:28:37.161 17:30:10.255	Lap D 1 2 3 4 5 6 7 8 9 10 11 12 13	Time 17:07:30.477 1:34.792 1:34.618 1:34.318 1:33.725 1:35.021 1:34.168 1:37.163 1:34.827 1:33.539 1:33.717 1:43.372 P 2:51.230	Conrad Gruner Sector 1 17:06:17.500 23.607 23.445 23.387 23.104 23.048 23.165 23.177 23.400 23.036 23.058 23.557	wald Sector 2 43.024 41.605 41.829 41.265 41.856 41.441 44.082 41.528 41.004 41.275 43.376 41.448	Sector 3 29.953 29.580 29.344 29.502 29.356 30.117 29.562 29.904 29.899 29.499 29.384 36.439	T. Spd 214.2 228.8 224.0 228.8 227.8 230.7 231.7 227.3 232.7 226.4 235.8 233.7 225.9	AF Corse Elapsed 17:07:30.477 17:09:05.269 17:10:39.887 17:12:14.205 17:13:47.930 17:15:22.951 17:16:57.119 17:18:34.282 17:20:09.109 17:21:42.648 17:23:16.365 17:24:59.737 17:27:50.967
1 2 3 4 5 6 7 8 9 10 11 12 13 14 15 16	Time 17:07:14.994 1:33.348 1:32.302 4:32.724 1:38.140 P 2:43.669 1:31.467 4:32.403 1:30.608 4:30.604 4:30.724 4:30.659 1:44.991 1:33.094 1:30.955	Sector 1 17:06:04.056 23.319 22.830 23.133 23.042 1:32.220 22.760 22.497 22.627 22.466 22.449 22.441 22.426 22.427 22.706 22.576	41.692 41.072 40.731 40.674 41.064 41.492 40.560 40.703 40.181 40.113 40.114 40.048 39.980 44.616 40.747 40.190	29.246 28.957 28.741 28.914 34.034 29.957 28.147 28.903 28.023 28.029 28.041 28.235 28.253 37.948 29.641 28.189	T. Spd 227.3 233.2 233.7 232.7 231.7 234.2 235.2 234.7 235.8 236.8 236.8 236.8 236.8 236.8 236.8	Elapsed 17:07:14.994 17:08:48.342 17:10:20.644 17:11:53.365 17:16:15.174 17:17:46.641 17:19:18.744 17:20:49.575 17:22:20.183 17:23:50.787 17:25:21.511 17:26:52.170 17:28:37.161 17:30:10.255 17:31:41.210	Lap D 1 2 3 4 5 6 7 8 9 10 11 12 13 14	Time 17:07:30.477 1:34.792 1:34.618 1:34.318 1:33.725 1:35.021 1:34.168 1:37.163 1:34.827 1:33.539 1:33.717 1:43.372 P 2:51.230 1:33.058	Sector 1 17:06:17.500 23.607 23.445 23.387 23.104 23.048 23.165 23.177 23.400 23.036 23.058 23.557 1:40.447 23.106	wald Sector 2 43.024 41.605 41.829 41.265 41.856 41.441 44.082 41.528 41.004 41.275 43.376 41.448 40.887	Sector 3 29.953 29.580 29.344 29.502 29.356 30.117 29.562 29.904 29.899 29.499 29.384 36.439 29.335 29.065	T. Spd 214.2 228.8 224.0 228.8 227.8 230.7 231.7 227.3 232.7 226.4 235.8 233.7 225.9 230.2	AF Corse Elapsed 17:07:30.477 17:09:05.269 17:10:39.887 17:12:14.205 17:15:22.951 17:16:57.119 17:18:34.282 17:20:09.109 17:21:42.648 17:23:16.365 17:24:59.737 17:27:50.967 17:29:24.025
1 2 3 4 5 6 7 8 9 10 11 12 13 14	Time 17:07:14.994 1:33.348 1:32.302 4:32.721 1:38.140 P 2:43.669 1:31.467 4:32.103 1:30.831 1:30.608 4:30.604 4:30.724 4:30.659 1:44.991 1:33.094	Sector 1 17:06:04.056 23.319 22.830 23.133 23.042 1:32.220 22.760 22.497 22.627 22.466 22.449 22.441 22.426 22.427 22.706 22.576 22.410	41.692 41.072 40.731 40.674 41.064 41.492 40.560 40.703 40.181 40.113 40.114 40.048 39.980 44.616 40.747	29.246 28.957 28.741 28.914 34.034 29.957 28.147 28.903 28.023 28.029 28.041 28.235 28.253 37.948 29.641 28.189 28.165	T. Spd 227.3 233.2 233.7 232.7 233.7 231.7 234.2 235.8 236.8 236.8 235.2 236.8 235.2 236.8 235.2 236.8	Elapsed 17:07:14.994 17:08:48.342 17:10:20.644 17:11:53.365 17:13:31.505 17:16:15.174 17:17:46.641 17:19:18.744 17:20:49.575 17:22:20.183 17:23:50.787 17:25:21.511 17:26:52.170 17:28:37.161 17:30:10.255 17:31:41.210 17:33:11.857	Lap D 1 2 3 4 5 6 7 8 9 10 11 12 13 14 15	Time 17:07:30.477 1:34.792 1:34.618 1:34.318 1:33.725 1:35.021 1:34.168 1:37.163 1:34.827 1:33.539 1:33.717 1:43.372 P 2:51.230	Conrad Gruner Sector 1 17:06:17.500 23.607 23.445 23.387 23.104 23.048 23.165 23.177 23.400 23.036 23.058 23.557 1:40.447	xald Sector 2 43.024 41.605 41.829 41.265 41.856 41.441 44.082 41.528 41.004 41.275 43.376 41.448 40.887 41.140	Sector 3 29.953 29.580 29.344 29.502 29.356 30.117 29.562 29.904 29.899 29.499 29.384 36.439 29.335 29.065 37.633	T. Spd 214.2 228.8 224.0 228.8 227.8 230.7 231.7 227.3 232.7 226.4 235.8 233.7 225.9 230.2 230.7	AF Corse Elapsed 17:07:30.477 17:09:05.269 17:10:39.887 17:12:14.205 17:13:47.930 17:15:22.951 17:16:57.119 17:18:34.282 17:20:09.109 17:21:42.648 17:23:16.365 17:24:59.737 17:27:50.967
1 2 3 4 5 6 7 8 9 10 11 12 13 14 15 16 17	Time 17:07:14.994 1:33.348 1:32.302 4:32.724 1:38.140 P 2:43.669 1:31.467 4:32.103 1:30.831 4:30.608 4:30.604 4:30.724 4:30.659 1:44.991 1:33.094 1:30.955 1:30.647	Sector 1 17:06:04.056 23.319 22.830 23.133 23.042 1:32.220 22.760 22.497 22.627 22.466 22.449 22.441 22.426 22.427 22.706 22.576 22.410	41.692 41.072 40.731 40.674 41.064 41.492 40.560 40.703 40.181 40.113 40.114 40.048 39.980 44.616 40.747 40.190 40.072	29.246 28.957 28.741 28.914 34.034 29.957 28.147 28.903 28.023 28.029 28.041 28.235 28.253 37.948 29.641 28.189 28.165	T. Spd 227.3 233.2 233.7 232.7 233.7 231.7 234.2 235.8 236.8 236.8 235.2 236.8 235.2 236.8 235.2 236.8	Elapsed 17:07:14.994 17:08:48.342 17:10:20.644 17:11:53.365 17:16:15.174 17:17:46.641 17:19:18.744 17:20:49.575 17:22:20.183 17:23:50.787 17:25:21.511 17:26:52.170 17:28:37.161 17:30:10.255 17:31:41.210	Lap D 1 2 3 4 5 6 7 8 9 10 11 12 13 14 15	17:07:30.477 1:34.792 1:34.618 1:34.318 1:33.725 1:34.168 1:37.163 1:34.827 1:33.539 1:33.717 1:43.372 P 2:51.230 1:33.058 1:41.806 P	Sector 1 17:06:17.500 23.607 23.445 23.387 23.104 23.048 23.165 23.177 23.400 23.036 23.058 23.557 1:40.447 23.106 23.033	wald Sector 2 43.024 41.605 41.829 41.265 41.856 41.441 44.082 41.528 41.004 41.275 43.376 41.448 40.887	Sector 3 29.953 29.580 29.344 29.502 29.356 30.117 29.562 29.904 29.899 29.499 29.384 36.439 29.335 29.065 37.633	T. Spd 214.2 228.8 224.0 228.8 227.8 230.7 231.7 227.3 232.7 226.4 235.8 233.7 225.9 230.2 230.7 223.6	AF Corse Elapsed 17:07:30.477 17:09:05.269 17:10:39.887 17:12:14.205 17:15:22.951 17:16:57.119 17:18:34.282 17:20:09.109 17:21:42.648 17:23:16.365 17:24:59.737 17:27:50.967 17:29:24.025 17:31:05.831
1 2 3 4 5 6 7 8 9 10 11 12 13 14 15 16 17	Time 17:07:14.994 1:33.348 1:32.302 4:32.724 1:38.140 P 2:43.669 1:31.467 4:32.103 1:30.831 4:30.608 4:30.604 4:30.724 4:30.659 1:44.991 1:33.094 1:30.955 1:30.647	Sector 1 17:06:04.056 23.319 22.830 23.133 23.042 1:32.220 22.760 22.497 22.627 22.466 22.449 22.441 22.426 22.427 22.706 22.576 22.410	41.692 41.072 40.731 40.674 41.064 41.492 40.560 40.703 40.181 40.113 40.114 40.048 39.980 44.616 40.747 40.190 40.072	29.246 28.957 28.741 28.914 34.034 29.957 28.147 28.903 28.023 28.029 28.041 28.235 28.253 37.948 29.641 28.189 28.165	T. Spd 227.3 233.2 233.7 232.7 233.7 231.7 234.2 235.8 236.8 236.8 235.2 236.8 235.2 236.8 235.2 236.8	Elapsed 17:07:14.994 17:08:48.342 17:10:20.644 17:11:53.365 17:13:31.505 17:16:15.174 17:17:46.641 17:19:18.744 17:20:49.575 17:22:20.183 17:23:50.787 17:25:21.511 17:26:52.170 17:28:37.161 17:30:10.255 17:31:41.210 17:33:11.857	Lap D 1 2 3 4 5 6 7 8 9 10 11 12 13 14 15 16	17:07:30.477 1:34.792 1:34.618 1:34.318 1:33.725 1:34.168 1:37.163 1:37.163 1:33.539 1:33.717 1:43.372 P 2:51.230 1:33.058 1:41.806 P 2:20.957	Sector 1 17:06:17.500 23.607 23.445 23.387 23.104 23.048 23.165 23.177 23.400 23.036 23.058 23.557 1:40.447 23.106 23.033 1:10.245	43.024 41.605 41.829 41.265 41.856 41.441 44.082 41.528 41.004 41.275 43.376 41.448 40.887 41.140 41.414	Sector 3 29.953 29.580 29.344 29.502 29.356 30.117 29.562 29.904 29.899 29.499 29.384 36.439 29.335 29.065 37.633 29.298	T. Spd 214.2 228.8 224.0 228.8 227.8 230.7 231.7 227.3 232.7 226.4 235.8 233.7 225.9 230.2 230.7 231.2	AF Corse Elapsed 17:07:30.477 17:09:05.269 17:10:39.887 17:12:14.205 17:13:47.930 17:15:22.951 17:16:57.119 17:18:34.282 17:20:09.109 17:21:42.648 17:23:16.365 17:24:59.737 17:29:24.025 17:31:05.831 17:33:26.788
1 2 3 4 5 6 7 8 9 10 11 12 13 14 15 16 17	Time 17:07:14.994 1:33.348 1:32.302 4:32.724 1:38.140 P 2:43.669 1:31.467 4:32.103 1:30.831 4:30.608 4:30.604 4:30.724 4:30.659 1:44.991 1:33.094 1:30.955 1:30.647	Sector 1 17:06:04.056 23.319 22.830 23.133 23.042 1:32.220 22.760 22.497 22.627 22.466 22.449 22.441 22.426 22.427 22.706 22.576 22.410	41.692 41.072 40.731 40.674 41.064 41.492 40.560 40.703 40.181 40.113 40.114 40.048 39.980 44.616 40.747 40.190 40.072	29.246 28.957 28.741 28.914 34.034 29.957 28.147 28.903 28.023 28.029 28.041 28.235 28.253 37.948 29.641 28.189 28.165	T. Spd 227.3 233.2 233.7 232.7 233.7 231.7 234.2 235.8 236.8 236.8 235.2 236.8 235.2 236.8 235.2 236.8	Elapsed 17:07:14.994 17:08:48.342 17:10:20.644 17:11:53.365 17:13:31.505 17:16:15.174 17:17:46.641 17:19:18.744 17:20:49.575 17:22:20.183 17:23:50.787 17:25:21.511 17:26:52.170 17:28:37.161 17:30:10.255 17:31:41.210 17:33:11.857	Lap D 1 2 3 4 5 6 7 8 9 10 11 12 13 14 15 16 17	Time 17:07:30.477 1:34.792 1:34.618 1:34.318 1:33.725 1:35.024 1:34.168 1:37.163 1:34.827 1:33.539 1:33.717 1:43.372 P 2:51.230 1:33.058 1:41.806 P 2:20.957 1:33.442	Sector 1 17:06:17.500 23.607 23.445 23.387 23.104 23.048 23.165 23.177 23.400 23.036 23.058 23.557 1:40.447 23.106 23.033 1:10.245 22.977	Associated with the second win the second with the second with the second with the second with	Sector 3 29.953 29.580 29.344 29.502 29.356 30.117 29.562 29.899 29.499 29.384 36.439 29.335 29.065 37.633 29.298 29.347	T. Spd 214.2 228.8 224.0 228.8 227.8 230.7 231.7 227.3 232.7 226.4 235.8 233.7 225.9 230.2 230.2 230.2 230.7 223.6	AF Corse Elapsed 17:07:30.477 17:09:05.269 17:10:39.887 17:12:14.205 17:13:47.930 17:15:22.951 17:16:57.119 17:20:09.109 17:21:42.648 17:23:16.365 17:24:59.737 17:27:50.967 17:29:24.025 17:31:05.831 17:33:26.788 17:35:00.230
1 2 3 4 5 6 7 8 9 10 11 12 13 14 15 16 17	Time 17:07:14.994 1:33.348 1:32.302 4:32.724 1:38.140 P 2:43.669 1:31.467 4:32.103 1:30.831 4:30.608 4:30.604 4:30.724 4:30.659 1:44.991 1:33.094 1:30.955 1:30.647	Sector 1 17:06:04.056 23.319 22.830 23.133 23.042 1:32.220 22.760 22.497 22.627 22.466 22.449 22.441 22.426 22.427 22.706 22.576 22.410	41.692 41.072 40.731 40.674 41.064 41.492 40.560 40.703 40.181 40.113 40.114 40.048 39.980 44.616 40.747 40.190 40.072	29.246 28.957 28.741 28.914 34.034 29.957 28.147 28.903 28.023 28.029 28.041 28.235 28.253 37.948 29.641 28.189 28.165	T. Spd 227.3 233.2 233.7 232.7 233.7 231.7 234.2 235.8 236.8 236.8 235.2 236.8 235.2 236.8 235.2 236.8	Elapsed 17:07:14.994 17:08:48.342 17:10:20.644 17:11:53.365 17:13:31.505 17:16:15.174 17:17:46.641 17:19:18.744 17:20:49.575 17:22:20.183 17:23:50.787 17:25:21.511 17:26:52.170 17:28:37.161 17:30:10.255 17:31:41.210 17:33:11.857	Lap D 1 2 3 4 5 6 7 8 9 10 11 12 13 14 15 16 17 18	Time 17:07:30.477 1:34.792 1:34.618 1:34.318 1:33.725 1:35.021 1:34.168 1:37.163 1:34.827 1:33.539 1:33.717 1:43.372 P 2:51.230 1:33.058 1:41.806 P 2:20.957 1:33.442 1:33.518 1:33.307	Conrad Gruner Sector 1 17:06:17.500 23.607 23.445 23.387 23.104 23.048 23.165 23.177 23.400 23.036 23.058 23.557 1:40.447 23.106 23.033 1:10.245 22.977 22.909 22.970	xald Sector 2 43.024 41.605 41.829 41.265 41.856 41.441 44.082 41.528 41.004 41.275 43.376 41.448 40.887 41.140 41.414 41.118 41.120 41.051	Sector 3 29.953 29.580 29.344 29.502 29.356 30.117 29.562 29.904 29.899 29.499 29.384 36.439 29.335 29.065 37.633 29.298 29.489 29.489 29.286	T. Spd 214.2 228.8 224.0 228.8 227.8 230.7 231.7 226.4 235.8 233.7 225.9 230.2 230.7 223.6 231.2 226.4 226.8	AF Corse Elapsed 17:07:30.477 17:09:05.269 17:10:39.887 17:12:14.205 17:15:22.951 17:16:57.119 17:18:34.282 17:20:09.109 17:21:42.648 17:23:16.365 17:24:59.737 17:27:50.967 17:29:24.025 17:31:05.831 17:33:26.788 17:35:00.230 17:36:33.748 17:38:07.055
1 2 3 4 5 6 7 8 9 10 11 12 13 14 15 16 17	Time 17:07:14.994 1:33.348 1:32.302 4:32.724 1:38.140 P 2:43.669 1:31.467 4:32.103 1:30.831 4:30.608 4:30.604 4:30.724 4:30.659 1:44.991 1:33.094 1:30.955 1:30.647	Sector 1 17:06:04.056 23.319 22.830 23.133 23.042 1:32.220 22.760 22.497 22.627 22.466 22.449 22.441 22.426 22.427 22.706 22.576 22.410	41.692 41.072 40.731 40.674 41.064 41.492 40.560 40.703 40.181 40.113 40.114 40.048 39.980 44.616 40.747 40.190 40.072	29.246 28.957 28.741 28.914 34.034 29.957 28.147 28.903 28.023 28.029 28.041 28.235 28.253 37.948 29.641 28.189 28.165	T. Spd 227.3 233.2 233.7 232.7 233.7 231.7 234.2 235.8 236.8 236.8 235.2 236.8 235.2 236.8 235.2 236.8	Elapsed 17:07:14.994 17:08:48.342 17:10:20.644 17:11:53.365 17:13:31.505 17:16:15.174 17:17:46.641 17:19:18.744 17:20:49.575 17:22:20.183 17:23:50.787 17:25:21.511 17:26:52.170 17:28:37.161 17:30:10.255 17:31:41.210 17:33:11.857	Lap D 1 2 3 4 5 6 7 8 9 10 11 12 13 14 15 16 17 18 19	17:07:30.477 1:34.792 1:34.618 1:34.318 1:33.725 1:35.021 1:34.168 1:37.163 1:34.827 1:33.539 1:33.717 1:43.372 P 2:51.230 1:33.058 1:41.806 P 2:20.957 1:33.442 1:33.518 1:33.307 1:33.065	Conrad Gruner Sector 1 17:06:17.500 23.607 23.445 23.387 23.104 23.048 23.165 23.177 23.400 23.036 23.058 23.557 1:40.447 23.106 23.033 1:10.245 22.977 22.909	wald Sector 2 43.024 41.605 41.829 41.265 41.856 41.441 44.082 41.528 41.004 41.275 43.376 41.448 40.887 41.140 41.118 41.120 41.051 40.835	Sector 3 29.953 29.580 29.344 29.502 29.356 30.117 29.562 29.904 29.899 29.499 29.384 36.439 29.335 29.065 37.633 29.298 29.347 29.489 29.286 29.324	T. Spd 214.2 228.8 224.0 228.8 227.8 230.7 231.7 227.3 232.7 226.4 235.8 233.7 225.9 230.2 230.7 223.6 231.2 226.4 226.8 230.2	AF Corse Elapsed 17:07:30.477 17:09:05.269 17:10:39.887 17:12:14.205 17:15:22.951 17:16:57.119 17:21:42.648 17:23:16.365 17:24:59.737 17:27:50.967 17:29:24.025 17:31:05.831 17:35:00.230 17:36:33.748
1 2 3 4 5 6 7 8 9 10 11 12 13 14 15 16 17	Time 17:07:14.994 1:33.348 1:32.302 4:32.724 1:38.140 P 2:43.669 1:31.467 4:32.103 1:30.831 4:30.608 4:30.604 4:30.724 4:30.659 1:44.991 1:33.094 1:30.955 1:30.647	Sector 1 17:06:04.056 23.319 22.830 23.133 23.042 1:32.220 22.760 22.497 22.627 22.466 22.449 22.441 22.426 22.427 22.706 22.576 22.410	41.692 41.072 40.731 40.674 41.064 41.492 40.560 40.703 40.181 40.113 40.114 40.048 39.980 44.616 40.747 40.190 40.072	29.246 28.957 28.741 28.914 34.034 29.957 28.147 28.903 28.023 28.029 28.041 28.235 28.253 37.948 29.641 28.189 28.165	T. Spd 227.3 233.2 233.7 232.7 233.7 231.7 234.2 235.8 236.8 236.8 235.2 236.8 235.2 236.8 235.2 236.8	Elapsed 17:07:14.994 17:08:48.342 17:10:20.644 17:11:53.365 17:13:31.505 17:16:15.174 17:17:46.641 17:19:18.744 17:20:49.575 17:22:20.183 17:23:50.787 17:25:21.511 17:26:52.170 17:28:37.161 17:30:10.255 17:31:41.210 17:33:11.857	Lap D 1 2 3 4 5 6 7 8 9 10 11 12 13 14 15 16 17 18 19 20	Time 17:07:30.477 1:34.792 1:34.618 1:34.318 1:33.725 1:35.021 1:34.168 1:37.163 1:34.827 1:33.539 1:33.717 1:43.372 P 2:51.230 1:33.058 1:41.806 P 2:20.957 1:33.442 1:33.518 1:33.307	Conrad Gruner Sector 1 17:06:17.500 23.607 23.445 23.387 23.104 23.048 23.165 23.177 23.400 23.036 23.058 23.557 1:40.447 23.106 23.033 1:10.245 22.977 22.909 22.906	wald Sector 2 43.024 41.605 41.829 41.265 41.856 41.441 44.082 41.528 41.004 41.275 43.376 41.448 40.887 41.140 41.414 41.118 41.120 41.051 40.835 41.243	Sector 3 29.953 29.580 29.344 29.502 29.356 30.117 29.562 29.904 29.899 29.499 29.384 36.439 29.335 29.065 37.633 29.298 29.347 29.489 29.324 29.552	T. Spd 214.2 228.8 224.0 228.8 227.8 230.7 231.7 227.3 232.7 226.4 235.8 230.7 225.9 230.2 230.7 223.6 231.2 226.4 226.8 230.2 227.8	AF Corse Elapsed 17:07:30.477 17:09:05.269 17:10:39.887 17:12:14.205 17:15:22.951 17:16:57.119 17:18:34.282 17:20:09.109 17:21:42.648 17:23:16.365 17:24:59.737 17:27:50.967 17:29:24.025 17:31:05.831 17:33:26.788 17:35:00.230 17:36:33.748 17:38:07.055 17:39:40.120 17:41:13.912
1 2 3 4 5 6 7 8 9 10 11 12 13 14 15 16 17	Time 17:07:14.994 1:33.348 1:32.302 4:32.724 1:38.140 P 2:43.669 1:31.467 1:32.103 1:30.608 1:30.604 4:30.724 1:30.659 1:44.991 1:33.094 1:30.955 1:30.647	Sector 1 17:06:04.056 23.319 22.830 23.133 23.042 1:32.220 22.760 22.497 22.627 22.466 22.449 22.441 22.426 22.427 22.706 22.576 22.410	41.692 41.072 40.731 40.674 41.064 41.492 40.560 40.703 40.181 40.113 40.114 40.048 39.980 44.616 40.747 40.190 40.072	29.246 28.957 28.741 28.914 34.034 29.957 28.147 28.903 28.023 28.029 28.041 28.235 28.253 37.948 29.641 28.189 28.165	T. Spd 227.3 233.2 233.7 232.7 233.7 231.7 234.2 235.8 236.8 236.8 235.2 236.8 235.2 236.8 235.2 236.8	Elapsed 17:07:14.994 17:08:48.342 17:10:20.644 17:11:53.365 17:13:31.505 17:16:15.174 17:17:46.641 17:19:18.744 17:20:49.575 17:22:20.183 17:23:50.787 17:25:21.511 17:26:52.170 17:28:37.161 17:30:10.255 17:31:41.210 17:33:11.857	Lap D 1 2 3 4 5 6 7 8 9 10 11 12 13 14 15 16 17 18 19 20 21 22	Time 17:07:30.477 1:34.792 1:34.618 1:34.318 1:33.725 1:35.021 1:34.168 1:37.163 1:34.827 1:33.539 1:33.717 1:43.372 P 2:51.230 1:33.058 1:41.806 P 2:20.957 1:33.442 1:33.518 1:33.307 1:33.065 1:33.792 1:33.803	Conrad Gruner Sector 1 17:06:17.500 23.607 23.445 23.387 23.104 23.048 23.165 23.177 23.400 23.036 23.058 23.557 1:40.447 23.106 23.033 1:10.245 22.977 22.909 22.906 22.997 23.062	Availd Sector 2 43.024 41.605 41.829 41.265 41.856 41.441 44.082 41.528 41.004 41.275 43.376 41.448 40.887 41.140 41.414 41.118 41.120 41.051 40.835 41.243 41.228	Sector 3 29.953 29.580 29.344 29.502 29.356 30.117 29.562 29.904 29.899 29.499 29.384 36.439 29.335 29.065 37.633 29.298 29.347 29.489 29.324 29.552 29.513	T. Spd 214.2 228.8 224.0 228.8 227.8 230.7 231.7 227.3 232.7 226.4 235.8 230.7 223.6 231.2 226.4 226.8 230.2 227.8	AF Corse Elapsed 17:07:30.477 17:09:05.269 17:10:39.887 17:12:14.205 17:15:22.951 17:16:57.119 17:18:34.282 17:20:09.109 17:21:42.648 17:23:16.365 17:24:59.737 17:29:24.025 17:31:05.831 17:33:26.788 17:35:00.230 17:36:33.748 17:38:07.055 17:39:40.120 17:41:13.912 17:42:47.715
1 2 3 4 5 6 7 8 9 10 11 12 13 14 15 16 17	Time 17:07:14.994 1:33.348 1:32.302 4:32.724 1:38.140 P 2:43.669 1:31.467 1:32.103 1:30.608 1:30.604 4:30.724 1:30.659 1:44.991 1:33.094 1:30.955 1:30.647	Sector 1 17:06:04.056 23.319 22.830 23.133 23.042 1:32.220 22.760 22.497 22.627 22.466 22.449 22.441 22.426 22.427 22.706 22.576 22.410	41.692 41.072 40.731 40.674 41.064 41.492 40.560 40.703 40.181 40.113 40.114 40.048 39.980 44.616 40.747 40.190 40.072	29.246 28.957 28.741 28.914 34.034 29.957 28.147 28.903 28.023 28.029 28.041 28.235 28.253 37.948 29.641 28.189 28.165	T. Spd 227.3 233.2 233.7 232.7 233.7 231.7 234.2 235.8 236.8 236.8 235.2 236.8 235.2 236.8 235.2 236.8	Elapsed 17:07:14.994 17:08:48.342 17:10:20.644 17:11:53.365 17:13:31.505 17:16:15.174 17:17:46.641 17:19:18.744 17:20:49.575 17:22:20.183 17:23:50.787 17:25:21.511 17:26:52.170 17:28:37.161 17:30:10.255 17:31:41.210 17:33:11.857	Lap D 1 2 3 4 5 6 7 8 9 10 11 12 13 14 15 16 17 18 19 20 21 22 23	Time 17:07:30.477 1:34.792 1:34.618 1:34.318 1:33.725 1:34.168 1:37.163 1:34.827 1:33.539 1:33.717 1:43.372 P 2:51.230 1:33.058 1:41.806 P 2:20.957 1:33.442 1:33.518 1:33.307 1:33.065 1:33.792 1:33.803 1:33.508	Sector 1 17:06:17.500 23.607 23.445 23.387 23.104 23.048 23.165 23.177 23.400 23.036 23.058 23.557 1:40.447 23.106 23.033 1:10.245 22.977 22.909 22.970 22.906 22.997 23.062 22.950	Availd Sector 2 43.024 41.605 41.829 41.265 41.856 41.441 44.082 41.528 41.004 41.275 43.376 41.448 40.887 41.140 41.414 41.118 41.120 41.051 40.835 41.243 41.228 40.949	Sector 3 29.953 29.580 29.344 29.502 29.356 30.117 29.562 29.899 29.499 29.384 36.439 29.335 29.065 37.633 29.298 29.347 29.489 29.286 29.324 29.552 29.513 29.609	T. Spd 214.2 228.8 224.0 228.8 227.8 230.7 231.7 227.3 232.7 226.4 235.8 230.7 223.6 231.2 226.4 226.8 230.2 227.8 230.2	AF Corse Elapsed 17:07:30.477 17:09:05.269 17:10:39.887 17:12:14.205 17:15:22.951 17:16:57.119 17:18:34.282 17:20:09.109 17:21:42.648 17:23:16.365 17:24:59.737 17:27:50.967 17:29:24.025 17:31:05.831 17:33:26.788 17:35:00.230 17:36:33.748 17:38:07.055 17:39:40.120 17:41:13.912 17:44:247.715 17:44:21.223
1 2 3 4 5 6 7 8 9 10 11 12 13 14 15 16 17	Time 17:07:14.994 1:33.348 1:32.302 4:32.724 1:38.140 P 2:43.669 1:31.467 1:32.103 1:30.608 1:30.604 4:30.724 1:30.659 1:44.991 1:33.094 1:30.955 1:30.647	Sector 1 17:06:04.056 23.319 22.830 23.133 23.042 1:32.220 22.760 22.497 22.627 22.466 22.449 22.441 22.426 22.427 22.706 22.576 22.410	41.692 41.072 40.731 40.674 41.064 41.492 40.560 40.703 40.181 40.113 40.114 40.048 39.980 44.616 40.747 40.190 40.072	29.246 28.957 28.741 28.914 34.034 29.957 28.147 28.903 28.023 28.029 28.041 28.235 28.253 37.948 29.641 28.189 28.165	T. Spd 227.3 233.2 233.7 232.7 233.7 231.7 234.2 235.8 236.8 236.8 235.2 236.8 235.2 236.8 235.2 236.8	Elapsed 17:07:14.994 17:08:48.342 17:10:20.644 17:11:53.365 17:13:31.505 17:16:15.174 17:17:46.641 17:19:18.744 17:20:49.575 17:22:20.183 17:23:50.787 17:25:21.511 17:26:52.170 17:28:37.161 17:30:10.255 17:31:41.210 17:33:11.857	Lap D 1 2 3 4 5 6 7 8 9 10 11 12 13 14 15 16 17 18 19 20 21 22	Time 17:07:30.477 1:34.792 1:34.618 1:34.318 1:33.725 1:35.021 1:34.168 1:37.163 1:34.827 1:33.539 1:33.717 1:43.372 P 2:51.230 1:33.058 1:41.806 P 2:20.957 1:33.442 1:33.518 1:33.307 1:33.065 1:33.792 1:33.803	Conrad Gruner Sector 1 17:06:17.500 23.607 23.445 23.387 23.104 23.048 23.165 23.177 23.400 23.036 23.058 23.557 1:40.447 23.106 23.033 1:10.245 22.977 22.909 22.906 22.997 23.062	Availd Sector 2 43.024 41.605 41.829 41.265 41.856 41.441 44.082 41.528 41.004 41.275 43.376 41.448 40.887 41.140 41.414 41.118 41.120 41.051 40.835 41.243 41.228	Sector 3 29.953 29.580 29.344 29.502 29.356 30.117 29.562 29.899 29.499 29.384 36.439 29.335 29.065 37.633 29.298 29.347 29.489 29.286 29.324 29.552 29.513 29.609 29.397	T. Spd 214.2 228.8 224.0 228.8 227.8 230.7 231.7 227.3 232.7 226.4 235.8 230.7 223.6 231.2 226.4 226.8 230.2 227.8 230.7 227.8 230.7 227.8	AF Corse Elapsed 17:07:30.477 17:09:05.269 17:10:39.887 17:12:14.205 17:15:22.951 17:16:57.119 17:18:34.282 17:20:09.109 17:21:42.648 17:23:16.365 17:24:59.737 17:29:24.025 17:31:05.831 17:33:26.788 17:35:00.230 17:36:33.748 17:38:07.055 17:39:40.120 17:41:13.912 17:42:47.715









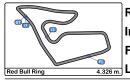














65		Heiko Neuman	n	Merc	edes Al	MG GT3 2020	84		Andrew Gilbert			McLa	ren 720S GT3
	AM	Timo Rumpfke	il		Te	eam Motopark		PROAM	Fran Rueda		Altitude	Racing	by Optimum
Lap D	<u>Time</u>	Sector 1	Sector 2	Sector 3	T. Spd	Elapsed	Lap D	<u>Time</u>	Sector 1	Sector 2	Sector 3	T. Spd	<u>Elapsed</u>
1	17:06:51.194	17:05:37.383	40.785	33.026	229.2	17:06:51.194	1	17:06:57.190	17:05:46.962	41.602	28.626	219.9	17:06:57.190
2	1:32.169	22.731	40.683	28.755	233.7	17:08:23.363	2	1:32.398	22.950	40.673	28.775	232.2	17:08:29.588
3	1:31.951	22.743	40.686	28.522	234.7	17:09:55.314	3	1:32.414	22.774	40.758	28.882	234.7	17:10:02.002
4	1:31.370	22.782	40.335	28.253	234.7	17:11:26.684	4	1:31.759	22.653	40.500	28.606	235.2	17:11:33.761
5	1:31.050	22.619	40.266	28.165	235.8	17:12:57.734	5	<u>1:31.399</u>	22.530	<u>40.424</u>	<u>28.445</u>	237.3	17:13:05.160
6	1:56.020	22.372	40.021	53.627	235.8	17:14:53.754	6	1:36.693	23.335	42.017	31.341	236.8	17:14:41.853
7	1:33.087	22.708	41.606	28.773	234.7	17:16:26.841	7	1:51.603	23.754	56.834	31.015	234.2	17:16:33.456
8	1:31.223	22.525	40.331	28.367	234.2	17:17:58.064	8	3:11.740	29.195	2:12.402	30.143	180.6	17:19:45.196
9	1:37.025 P		41.412	33.340	235.8	17:19:35.089	9	1:33.272	22.892	40.988	29.392		17:21:18.468
10	5:15.759	4:05.384	41.811	28.564		17:24:50.848	10	1:32.966	22.870	40.898	29.198	234.2	17:22:51.434
11	1:31.398	22.853	40.186	28.359		17:26:22.246	11	1:32.746	22.730	41.083	28.933	234.2	17:24:24.180
12	1:30.678	22.414	39.912	28.352		17:27:52.924	12	1:32.646	22.615	41.227	28.804		17:25:56.826
13	1:34.425	22.495	40.180	31.750		17:29:27.349	13	1:32.354	22.744	40.718	28.892		17:27:29.180
14	1:30.853	22.223	40.244	28.386		17:30:58.202	14	1:31.822	22.584	40.549	28.689	234.7	17:29:01.002
15	1:30.377	22.406	<u>39.838</u>	<u>28.133</u>		17:32:28.579	15	1:31.842	22.392	40.602	28.848	235.8	17:30:32.844
16	1:36.426 P		40.894	33.051	237.3	17:34:05.005	16	1:41.781	P 22.563	42.786	36.432		17:32:14.625
17	2:45.846 P	1:32.759	40.967	32.120	232.2	17:36:50.851	17	2:50.995	1:37.039	42.419	31.537	229.7	17:35:05.620
18	7:09.455	5:57.230	43.144	29.081	195.2	17:44:00.306	18	1:32.534	22.715	40.915	28.904		17:36:38.154
19	1:32.198	23.243	40.649	28.306	230.2	17:45:32.504	19	1:32.504	22.822	40.811	28.871	234.2	17:38:10.658
20	1:39.592 P	23.244	43.356	32.992	202.2	17:47:12.096	20	1:32.429	22.726	40.799	28.904	235.2	17:39:43.087
66		Stewart Procto	r		McLa	ren 720S GT3	21	1:32.032	22.671	40.667	28.694		17:41:15.119
	PROAM	Lewis Proctor				Greystone GT	22	2:13.196	1:02.316	41.773	29.107		17:43:28.315
Lan D			Sooter 2	Sootor 2			23	1:32.395	22.761	40.656	28.978		17:45:00.710
<u>Lap</u> <u>D</u>	<u>Time</u> 17:06:47.396	<u>Sector 1</u>	Sector 2	Sector 3	T. Spd	Elapsed	24	1:39.698 I	P 23.006	41.333	35.359	234.2	17:46:40.408
		17:05:32.338	44.345	30.713		17:06:47.396	88		Gino Forgione		Ferr	ari 488	GT3 MY 2020
2	1:35.954	23.147	42.193	30.614	232.7	17:08:23.350	88	AM*	· ·	mini	Ferr	ari 488	
2	1:35.954 1:34.629	23.147 23.479	42.193 41.443	30.614 29.707	232.7 232.7	17:08:23.350 17:09:57.979		AM*	Andrea Monter				AF Corse
2 3 4	1:35.954 1:34.629 1:32.840	23.147 23.479 22.678	42.193 41.443 40.687	30.614 29.707 29.475	232.7 232.7 235.2	17:08:23.350 17:09:57.979 17:11:30.819	Lap D	<u>Time</u>	Andrea Monter Sector 1	Sector 2	Sector 3	T. Spd	AF Corse Elapsed
2 3 4 5	1:35.954 1:34.629 1:32.840 1:33.974	23.147 23.479 22.678 22.920	42.193 41.443 40.687 41.042	30.614 29.707 29.475 30.012	232.7 232.7 235.2 235.8	17:08:23.350 17:09:57.979 17:11:30.819 17:13:04.793	<u>Lap</u> <u>D</u>	<u>Time</u> 17:07:25.445	Andrea Monter Sector 1 17:06:10.413	<u>Sector 2</u> 44.915	Sector 3 30.117	<u>T. Spd</u> 214.7	AF Corse Elapsed 17:07:25.445
2 3 4 5	1:35.954 1:34.629 1:32.840 1:33.974 1:36.951	23.147 23.479 22.678 22.920 23.452	42.193 41.443 40.687 41.042 41.726	30.614 29.707 29.475 30.012 31.773	232.7 232.7 235.2 235.8 236.3	17:08:23.350 17:09:57.979 17:11:30.819 17:13:04.793 17:14:41.744	Lap D 1 2	Time 17:07:25.445 4:33.255	Andrea Monter Sector 1 17:06:10.413 23.071	Sector 2 44.915 40.997	Sector 3 30.117 29.187	T. Spd 214.7 232.2	AF Corse Elapsed 17:07:25.445 17:08:58.700
2 3 4 5 6 7	1:35.954 1:34.629 1:32.840 1:33.974 1:36.951 1:38.308	23.147 23.479 22.678 22.920 23.452 26.092	42.193 41.443 40.687 41.042 41.726 42.097	30.614 29.707 29.475 30.012 31.773 30.119	232.7 232.7 235.2 235.8 236.3 202.2	17:08:23.350 17:09:57.979 17:11:30.819 17:13:04.793 17:14:41.744 17:16:20.052	Lap D 1 2 3	Time 17:07:25.445 1:33.255 1:35.294	Andrea Monter Sector 1 17:06:10.413 23.071 22.783	Sector 2 44.915 40.997 43.430	Sector 3 30.117 29.187 29.081	T. Spd 214.7 232.2 233.2	AF Corse Elapsed 17:07:25.445 17:08:58.700 17:10:33.994
2 3 4 5 6 7 8	1:35.954 1:34.629 1:32.840 1:33.974 1:36.951 1:38.308 1:33.169	23.147 23.479 22.678 22.920 23.452 26.092 22.684	42.193 41.443 40.687 41.042 41.726 42.097 40.980	30.614 29.707 29.475 30.012 31.773 30.119 29.505	232.7 232.7 235.2 235.8 236.3 202.2 236.3	17:08:23.350 17:09:57.979 17:11:30.819 17:13:04.793 17:14:41.744 17:16:20.052 17:17:53.221	Lap D 1 2 3 4	Time 17:07:25.445 4:33.255 4:35.204 1:32.540	Andrea Monter Sector 1 17:06:10.413 23.071 22.783 22.678	Sector 2 44.915 40.997 43.430 41.122	Sector 3 30.117 29.187 29.081 28.740	T. Spd 214.7 232.2 233.2 233.7	AF Corse Elapsed 17:07:25.445 17:08:58.700 17:10:33.994 17:12:06.534
2 3 4 5 6 7 8 9	1:35.954 1:34.629 1:32.840 1:33.974 1:36.951 1:38.308 1:33.169 1:35.211	23.147 23.479 22.678 22.920 23.452 26.092 22.684 22.620	42.193 41.443 40.687 41.042 41.726 42.097 40.980 42.815	30.614 29.707 29.475 30.012 31.773 30.119 29.505 29.776	232.7 232.7 235.2 235.8 236.3 202.2 236.3 235.8	17:08:23.350 17:09:57.979 17:11:30.819 17:13:04.793 17:14:41.744 17:16:20.052 17:17:53.221 17:19:28.432	Lap D 1 2 3 4 5	Time 17:07:25.445 1:33.255 1:35.294 1:32.540 1:32.858	Andrea Monter Sector 1 17:06:10.413 23.071 22.783 22.678 22.942	Sector 2 44.915 40.997 43.430 41.122 41.137	Sector 3 30.117 29.187 29.081 28.740 28.779	T. Spd 214.7 232.2 233.2 233.7 232.7	AF Corse Elapsed 17:07:25.445 17:08:58.700 17:10:33.994 17:12:06.534 17:13:39.392
2 3 4 5 6 7 8 9	1:35.954 1:34.629 1:32.840 1:33.974 1:36.951 1:38.308 1:33.169 1:35.211 1:32.758	23.447 23.479 22.678 22.920 23.452 26.092 22.684 22.620 22.458	42.193 41.443 40.687 41.042 41.726 42.097 40.980 42.815 41.145	30.614 29.707 29.475 30.012 31.773 30.119 29.505 29.776 29.155	232.7 232.7 235.2 235.8 236.3 202.2 236.3 235.8 235.8	17:08:23.350 17:09:57.979 17:11:30.819 17:13:04.793 17:14:41.744 17:16:20.052 17:17:53.221 17:19:28.432 17:21:01.190	Lap D 1 2 3 4 5 6	Time 17:07:25.445 1:33.255 4:35.294 1:32.540 1:32.858 1:33.155	Andrea Monter Sector 1 17:06:10.413 23.071 22.783 22.678 22.942 22.787	Sector 2 44.915 40.997 43.430 41.122 41.137 41.121	Sector 3 30.117 29.187 29.081 28.740 28.779 29.247	T. Spd 214.7 232.2 233.2 233.7 232.7 233.2	AF Corse Elapsed 17:07:25.445 17:08:58.700 17:10:33.994 17:12:06.534 17:13:39.392 17:15:12.547
2 3 4 5 6 7 8 9 10	1:35.954 1:34.629 1:32.840 1:33.974 1:36.951 1:38.308 1:33.169 1:35.211 1:32.758 1:40.821 P	23.447 23.479 22.678 22.920 23.452 26.092 22.684 22.620 22.458 22.815	42.193 41.443 40.687 41.042 41.726 42.097 40.980 42.815 41.145 40.931	30.614 29.707 29.475 30.012 31.773 30.119 29.505 29.776 29.155 37.075	232.7 232.7 235.2 235.8 236.3 202.2 236.3 235.8 235.8 235.8	17:08:23.350 17:09:57.979 17:11:30.819 17:13:04.793 17:14:41.744 17:16:20.052 17:17:53.221 17:19:28.432 17:21:01.190 17:22:42.011	Lap D 1 2 3 4 5 6 7	Time 17:07:25.445 1:33.256 1:35.294 1:32.540 1:32.858 1:33.155 1:36.459	Andrea Monter Sector 1 17:06:10.413 23.071 22.783 22.678 22.942 22.787 P 22.804	44.915 40.997 43.430 41.122 41.137 41.121 40.989	30.117 29.187 29.081 28.740 28.779 29.247 32.666	T. Spd 214.7 232.2 233.2 233.7 232.7 233.2 233.2	AF Corse Elapsed 17:07:25.445 17:08:58.700 17:10:33.994 17:12:06.534 17:13:39.392 17:15:12.547 17:16:49.006
2 3 4 5 6 7 8 9 10 11	1:35.054 1:34.629 1:32.840 1:33.974 1:36.951 1:38.308 1:33.169 1:35.211 1:32.758 1:40.821 P 3:31.840	23.147 23.479 22.678 22.920 23.452 26.092 22.684 22.620 22.458 22.815 1:36.000	42.193 41.443 40.687 41.042 41.726 42.097 40.980 42.815 41.145 40.931 1:26.026	30.614 29.707 29.475 30.012 31.773 30.119 29.505 29.776 29.155 37.075 29.814	232.7 232.7 235.2 235.8 236.3 202.2 236.3 235.8 235.8 235.8 235.2	17:08:23.350 17:09:57.979 17:11:30.819 17:13:04.793 17:14:41.744 17:16:20.052 17:17:53.221 17:19:28.432 17:21:01.190 17:22:42.011 17:26:13.851	Lap D 1 2 3 4 5 6 7 8	Time 17:07:25.445 1:33.255 1:35.294 1:32.540 1:32.858 1:33.155 1:36.459 3:31.474	Andrea Monter Sector 1 17:06:10.413 23.071 22.783 22.678 22.942 22.787 22.804 2:16.402	Sector 2 44.915 40.997 43.430 41.122 41.137 41.121 40.989 45.419	Sector 3 30.117 29.187 29.081 28.740 28.779 29.247 32.666 29.650	T. Spd 214.7 232.2 233.2 233.7 232.7 233.2 233.2 225.0	AF Corse Elapsed 17:07:25.445 17:08:58.700 17:10:33.994 17:12:06.534 17:13:39.392 17:15:12.547 17:16:49.006 17:20:20.477
2 3 4 5 6 7 8 9 10 11 12	1:35.954 1:34.629 1:32.840 1:33.974 1:36.951 1:38.308 1:33.169 1:35.211 1:32.758 1:40.821 P 3:31.840 1:31.936	23.147 23.479 22.678 22.920 23.452 26.092 22.684 22.620 22.458 22.815 1:36.000 22.578	42.193 41.443 40.687 41.042 41.726 42.097 40.980 42.815 41.145 40.931 1:26.026 40.355	30.614 29.707 29.475 30.012 31.773 30.119 29.505 29.776 29.155 37.075 29.814 29.003	232.7 232.7 235.2 235.8 236.3 202.2 236.3 235.8 235.8 235.2 201.4 234.7	17:08:23.350 17:09:57.979 17:11:30.819 17:13:04.793 17:14:41.744 17:16:20.052 17:17:53.221 17:19:28.432 17:21:01.190 17:22:42.011 17:26:13.851 17:27:45.787	Lap D 1 2 3 4 5 6 7 8 9	Time 17:07:25.445 1:33.255 1:35.294 1:32.540 1:32.858 1:33.155 1:36.459 3:31.471 1:33.067	Andrea Monter Sector 1 17:06:10.413 23.071 22.783 22.678 22.942 22.787 P 22.804 2:16.402 22.764	44.915 40.997 43.430 41.122 41.137 41.121 40.989 45.419 41.185	Sector 3 30.117 29.187 29.081 28.740 28.779 29.247 32.666 29.650 29.118	T. Spd 214.7 232.2 233.2 233.7 232.7 233.2 233.2 225.0 232.7	AF Corse Elapsed 17:07:25.445 17:08:58.700 17:10:33.994 17:12:06.534 17:13:39.392 17:15:12.547 17:16:49.006 17:20:20.477 17:21:53.544
2 3 4 5 6 7 8 9 10 11 12 13 14	1:35.054 1:34.629 1:32.840 1:33.974 1:36.951 1:38.308 1:33.169 1:35.211 1:32.758 1:40.821 P 3:31.840	23.147 23.479 22.678 22.920 23.452 26.092 22.684 22.620 22.458 22.815 1:36.000 22.578 22.529	42.193 41.443 40.687 41.042 41.726 42.097 40.980 42.815 41.145 40.931 1:26.026 40.355 40.514	30.614 29.707 29.475 30.012 31.773 30.119 29.505 29.776 29.155 37.075 29.814 29.003 29.019	232.7 232.7 235.2 235.8 236.3 202.2 236.3 235.8 235.8 235.2 201.4 234.7 235.8	17:08:23.350 17:09:57.979 17:11:30.819 17:13:04.793 17:14:41.744 17:16:20.052 17:17:53.221 17:19:28.432 17:21:01.190 17:22:42.011 17:26:13.851 17:27:45.787 17:29:17.849	Lap D 1 2 3 4 5 6 7 8 9 10	Time 17:07:25.445 1:33.255 1:35.294 1:32.540 1:32.858 1:33.155 1:36.459 3:31.471 1:33.067 1:31.725	Andrea Monter Sector 1 17:06:10.413 23.071 22.783 22.678 22.942 22.787 P 22.804 2:16.402 22.764 22.559	44.915 40.997 43.430 41.122 41.137 41.121 40.989 45.419 41.185 40.664	Sector 3 30.117 29.187 29.081 28.740 28.779 29.247 32.666 29.650 29.118 28.502	T. Spd 214.7 232.2 233.2 233.7 232.7 233.2 233.2 225.0 232.7 233.2	AF Corse Elapsed 17:07:25.445 17:08:58.700 17:10:33.994 17:12:06.534 17:13:39.392 17:15:12.547 17:16:49.006 17:20:20.477 17:21:53.544 17:23:25.269
2 3 4 5 6 7 8 9 10 11 12 13 14	1:35.954 1:34.629 1:32.840 1:33.974 1:36.951 1:38.308 1:33.169 1:35.211 1:32.758 1:40.821 P 3:31.840 1:31.936 1:32.062 1:34.359	23.147 23.479 22.678 22.920 23.452 26.092 22.684 22.620 22.458 22.815 1:36.000 22.578 22.529 22.536	42.193 41.443 40.687 41.042 41.726 42.097 40.980 42.815 41.145 40.931 1:26.026 40.355 40.514 42.431	30.614 29.707 29.475 30.012 31.773 30.119 29.505 29.776 29.155 37.075 29.814 29.003 29.019 29.392	232.7 232.7 235.2 235.8 236.3 202.2 236.3 235.8 235.8 235.2 201.4 234.7 235.8 235.8	17:08:23.350 17:09:57.979 17:11:30.819 17:13:04.793 17:14:41.744 17:16:20.052 17:17:53.221 17:19:28.432 17:21:01.190 17:22:42.011 17:26:13.851 17:27:45.787 17:29:17.849 17:30:52.208	Lap D 1 2 3 4 5 6 7 8 9 10 11	Time 17:07:25.445 1:33.255 1:35.294 1:32.858 1:33.155 1:36.459 3:31.471 1:33.067 1:31.725 1:32.095	Andrea Monter Sector 1 17:06:10.413 23.071 22.783 22.678 22.942 22.787 P 22.804 2:16.402 22.764 22.559 22.703	44.915 40.997 43.430 41.122 41.137 41.121 40.989 45.419 41.185 40.664 40.470	Sector 3 30.117 29.187 29.081 28.740 28.779 29.247 32.666 29.650 29.118 28.502 28.922	T. Spd 214.7 232.2 233.2 233.7 232.7 233.2 225.0 232.7 233.2 233.2 235.2	AF Corse Elapsed 17:07:25.445 17:08:58.700 17:10:33.994 17:12:06.534 17:13:39.392 17:15:12.547 17:16:49.006 17:20:20.477 17:21:53.544 17:23:25.269 17:24:57.364
2 3 4 5 6 7 8 9 10 11 12 13 14 15 16	1:35.954 1:34.629 1:32.840 1:33.974 1:36.951 1:38.308 1:33.169 1:35.211 1:32.758 1:40.821 P 3:31.840 1:31.936 1:32.062	23.147 23.479 22.678 22.920 23.452 26.092 22.684 22.620 22.458 22.815 1:36.000 22.578 22.536 22.702	42.193 41.443 40.687 41.042 41.726 42.097 40.980 42.815 41.145 40.931 1:26.026 40.355 40.514 42.431 40.750	30.614 29.707 29.475 30.012 31.773 30.119 29.505 29.776 29.155 37.075 29.814 29.003 29.019 29.392 29.574	232.7 232.7 235.2 235.8 236.3 202.2 236.3 235.8 235.8 235.2 201.4 234.7 235.8 235.8 236.3	17:08:23.350 17:09:57.979 17:11:30.819 17:13:04.793 17:14:41.744 17:16:20.052 17:17:53.221 17:19:28.432 17:21:01.190 17:22:42.011 17:26:13.851 17:27:45.787 17:29:17.849 17:30:52.208 17:32:25.234	Lap D 1 2 3 4 5 6 7 8 9 10 11 12	Time 17:07:25.445 1:33.255 1:35.294 1:32.868 1:33.155 1:36.459 3:31.471 1:33.067 1:31.725 1:32.095 1:38.876	Andrea Monter Sector 1 17:06:10.413 23.071 22.783 22.678 22.942 22.787 22.804 2:16.402 22.764 22.559 22.703 22.766	44.915 40.997 43.430 41.122 41.137 41.121 40.989 45.419 41.185 40.664 40.470 40.608	Sector 3 30.117 29.187 29.081 28.740 28.779 29.247 32.666 29.650 29.118 28.502 28.922 35.502	T. Spd 214.7 232.2 233.2 233.7 232.7 233.2 225.0 232.7 233.2 235.2 235.2 233.7	AF Corse Elapsed 17:07:25.445 17:08:58.700 17:10:33.994 17:12:06.534 17:13:39.392 17:15:12.547 17:16:49.006 17:20:20.477 17:21:53.544 17:23:25.269 17:24:57.364 17:26:36.240
2 3 4 5 6 7 8 9 10 11 12 13 14	1:35.954 1:34.629 1:32.840 1:33.974 1:36.951 1:38.308 1:33.169 1:35.211 1:32.758 1:40.821 P 3:31.840 1:31.936 1:32.062 1:34.359 1:33.026 1:33.985	23.147 23.479 22.678 22.920 23.452 26.092 22.684 22.620 22.458 22.815 1:36.000 22.578 22.529 22.536	42.193 41.443 40.687 41.042 41.726 42.097 40.980 42.815 41.145 40.931 1:26.026 40.355 40.514 42.431	30.614 29.707 29.475 30.012 31.773 30.119 29.505 29.776 29.155 37.075 29.814 29.003 29.019 29.392 29.574	232.7 232.7 235.2 235.8 236.3 202.2 236.3 235.8 235.8 235.2 201.4 234.7 235.8 235.8 236.3	17:08:23.350 17:09:57.979 17:11:30.819 17:13:04.793 17:14:41.744 17:16:20.052 17:17:53.221 17:19:28.432 17:21:01.190 17:22:42.011 17:26:13.851 17:27:45.787 17:29:17.849 17:30:52.208 17:32:25.234 17:33:59.219	Lap D 1 2 3 4 5 6 7 8 9 10 11 12 13	Time 17:07:25.445 1:33.255 1:35.294 1:32.858 1:33.155 1:36.459 3:31.471 1:33.067 1:31.725 1:32.095	Andrea Monter Sector 1 17:06:10.413 23.071 22.783 22.678 22.942 22.787 22.804 2:16.402 22.764 22.559 22.703 22.766 22.761	44.915 40.997 43.430 41.122 41.137 41.121 40.989 45.419 41.185 40.664 40.470 40.608 40.673	Sector 3 30.117 29.187 29.081 28.740 28.779 29.247 32.666 29.650 29.118 28.502 28.922 35.502 28.433	T. Spd 214.7 232.2 233.2 233.7 232.7 233.2 225.0 232.7 233.2 235.2 235.2 235.2 233.7	AF Corse Elapsed 17:07:25.445 17:08:58.700 17:10:33.994 17:12:06.534 17:13:39.392 17:15:12.547 17:16:49.006 17:20:20.477 17:21:53.544 17:23:25.269 17:24:57.364 17:26:36.240 17:28:08.107
2 3 4 5 6 7 8 9 10 11 12 13 14 15 16 17	1:35.954 1:34.629 1:32.840 1:33.974 1:36.951 1:38.308 1:33.169 1:35.211 1:32.758 1:40.821 P 3:31.840 1:31.936 1:32.062 1:34.359 1:33.026	23.147 23.479 22.678 22.920 23.452 26.092 22.684 22.620 22.458 22.815 1:36.000 22.578 22.529 22.536 22.702 22.661	42.193 41.443 40.687 41.042 41.726 42.097 40.980 42.815 41.145 40.931 1:26.026 40.355 40.514 42.431 40.750 41.509	30.614 29.707 29.475 30.012 31.773 30.119 29.505 29.776 29.155 37.075 29.814 29.003 29.019 29.392 29.574 29.815	232.7 232.7 235.2 235.8 236.3 202.2 236.3 235.8 235.8 235.2 201.4 234.7 235.8 236.3 236.3 236.3	17:08:23.350 17:09:57.979 17:11:30.819 17:13:04.793 17:14:41.744 17:16:20.052 17:17:53.221 17:19:28.432 17:21:01.190 17:22:42.011 17:26:13.851 17:27:45.787 17:29:17.849 17:30:52.208 17:32:25.234	Lap D 1 2 3 4 5 6 7 8 9 10 11 12 13 14	Time 17:07:25.445 1:33.255 1:35.294 1:32.858 1:33.155 1:36.459 3:31.471 1:33.067 1:31.725 1:32.095 1:38.876 1:31.867	Andrea Monter Sector 1 17:06:10.413 23.071 22.783 22.678 22.942 22.787 22.804 2:16.402 22.764 22.559 22.703 22.766	44.915 40.997 43.430 41.122 41.137 41.121 40.989 45.419 41.185 40.664 40.470 40.608	Sector 3 30.117 29.187 29.081 28.740 28.779 29.247 32.666 29.650 29.118 28.502 28.922 35.502 28.433 28.542	T. Spd 214.7 232.2 233.2 233.7 232.7 233.2 225.0 232.7 233.2 235.2 235.2 233.7 232.7	AF Corse Elapsed 17:07:25.445 17:08:58.700 17:10:33.994 17:12:06.534 17:13:39.392 17:15:12.547 17:16:49.006 17:20:20.477 17:21:53.544 17:23:25.269 17:24:57.364 17:26:36.240
2 3 4 5 6 7 8 9 10 11 12 13 14 15 16 17 18	1:35.954 1:34.629 1:32.840 1:33.974 1:36.951 1:38.308 1:33.169 1:35.211 1:32.758 1:40.821 P 3:31.840 1:31.936 1:32.062 1:34.359 1:33.026 1:33.985 1:32.626	23.147 23.479 22.678 22.920 23.452 26.092 22.684 22.620 22.458 22.815 1:36.000 22.578 22.529 22.536 22.702 22.661 22.843	42.193 41.443 40.687 41.042 41.726 42.097 40.980 42.815 41.145 40.931 1:26.026 40.355 40.514 42.431 40.750 41.509 40.780	30.614 29.707 29.475 30.012 31.773 30.119 29.505 29.776 29.155 37.075 29.814 29.003 29.019 29.392 29.574 29.815 29.003	232.7 232.7 235.2 235.8 236.3 202.2 236.3 235.8 235.2 201.4 234.7 235.8 236.3 236.3 236.3 236.3	17:08:23.350 17:09:57.979 17:11:30.819 17:13:04.793 17:14:41.744 17:16:20.052 17:17:53.221 17:19:28.432 17:21:01.190 17:22:42.011 17:26:13.851 17:27:45.787 17:29:17.849 17:30:52.208 17:33:59.219 17:35:31.845	Lap D 1 2 3 4 5 6 7 8 9 10 11 12 13 14 15	Time 17:07:25.445 1:33.255 1:35.294 1:32.858 1:33.155 1:36.459 3:31.471 1:33.067 1:31.725 1:38.876 1:31.867 1:31.960	Andrea Monter Sector 1 17:06:10.413 23.071 22.783 22.678 22.942 22.787 P 22.804 2:16.402 22.764 22.559 22.703 22.766 22.761 22.646	44.915 40.997 43.430 41.122 41.137 41.121 40.989 45.419 41.185 40.664 40.470 40.608 40.673 40.772	Sector 3 30.117 29.187 29.081 28.740 28.779 29.247 32.666 29.650 29.118 28.502 28.922 35.502 28.433 28.542 28.677	T. Spd 214.7 232.2 233.2 233.7 232.7 233.2 225.0 232.7 233.2 235.2 235.2 233.7 232.7 232.7	AF Corse Elapsed 17:07:25.445 17:08:58.700 17:10:33.994 17:12:06.534 17:13:39.392 17:15:12.547 17:20:20.477 17:21:53.544 17:23:25.269 17:24:57.364 17:26:36.240 17:29:40.067
2 3 4 5 6 7 8 9 10 11 12 13 14 15 16 17 18	1:34.629 1:34.629 1:32.840 1:33.974 1:36.951 1:38.308 1:33.169 1:35.211 1:32.758 1:40.821 P 3:31.840 1:31.936 1:32.062 1:34.359 1:33.026 1:33.985 1:32.626 1:31.872	23.147 23.479 22.678 22.920 23.452 26.092 22.684 22.620 22.458 22.815 1:36.000 22.578 22.529 22.536 22.702 22.661 22.843 22.504	42.193 41.443 40.687 41.042 41.726 42.097 40.980 42.815 41.145 40.931 1:26.026 40.355 40.514 42.431 40.750 41.509 40.780 40.305	30.614 29.707 29.475 30.012 31.773 30.119 29.505 29.776 29.155 37.075 29.814 29.003 29.019 29.392 29.574 29.815 29.003 29.003	232.7 232.7 235.2 235.8 236.3 202.2 236.3 235.8 235.2 201.4 234.7 235.8 236.3 236.3 236.3 236.3	17:08:23.350 17:09:57.979 17:11:30.819 17:13:04.793 17:14:41.744 17:16:20.052 17:17:53.221 17:19:28.432 17:21:01.190 17:22:42.011 17:26:13.851 17:27:45.787 17:29:17.849 17:30:52.208 17:32:25.234 17:33:59.219 17:35:31.845 17:37:03.717	Lap D 1 2 3 4 5 6 7 8 9 10 11 12 13 14 15 16	Time 17:07:25.445 1:33.255 1:35.294 1:32.540 1:32.858 1:33.155 1:36.459 3:31.471 1:33.067 1:31.725 1:32.095 1:31.867 1:31.960 1:32.042	Andrea Monter Sector 1 17:06:10.413 23.071 22.783 22.678 22.942 22.787 P 22.804 2:16.402 22.764 22.559 22.703 22.766 22.761 22.646 22.693	44.915 40.997 43.430 41.122 41.137 41.121 40.989 45.419 41.185 40.664 40.470 40.608 40.673 40.772 40.672	Sector 3 30.117 29.187 29.081 28.740 28.779 29.247 32.666 29.650 29.118 28.502 28.922 35.502 28.433 28.542 28.677 30.126	T. Spd 214.7 232.2 233.2 233.7 232.7 233.2 225.0 232.7 233.2 235.2 235.2 233.7 232.7 233.7 232.7 233.7	AF Corse Elapsed 17:07:25.445 17:08:58.700 17:10:33.994 17:12:06.534 17:13:39.392 17:15:12.547 17:20:20.477 17:21:53.544 17:23:25.269 17:24:57.364 17:28:08.107 17:29:40.067 17:31:12.109
2 3 4 5 6 7 8 9 10 11 12 13 14 15 16 17 18	1:35.954 1:34.629 1:32.840 1:33.974 1:36.951 1:38.308 1:33.169 1:35.211 1:32.758 1:40.821 P 3:31.840 1:31.936 1:32.062 1:34.359 1:33.026 1:33.985 1:32.626 1:31.872 1:32.890	23.147 23.479 22.678 22.920 23.452 26.092 22.684 22.620 22.458 22.815 1:36.000 22.578 22.529 22.536 22.702 22.661 22.843 22.504 22.511	42.193 41.443 40.687 41.042 41.726 42.097 40.980 42.815 41.145 40.931 1:26.026 40.355 40.514 42.431 40.750 41.509 40.305 40.305	30.614 29.707 29.475 30.012 31.773 30.119 29.505 29.776 29.155 37.075 29.814 29.003 29.019 29.392 29.574 29.815 29.003 29.063 29.063	232.7 232.7 235.8 235.8 236.3 202.2 236.3 235.8 235.8 235.8 235.8 235.8 236.3 236.3 236.3 234.7 235.8 237.3	17:08:23.350 17:09:57.979 17:11:30.819 17:13:04.793 17:14:41.744 17:16:20.052 17:17:53.221 17:19:28.432 17:21:01.190 17:22:42.011 17:26:13.851 17:27:45.787 17:39:17.849 17:30:52.208 17:32:25.234 17:33:59.219 17:35:31.845 17:37:03.717 17:38:36.607 17:40:08.654	Lap D 1 2 3 4 5 6 7 8 9 10 11 12 13 14 15 16	Time 17:07:25.445 1:33.255 1:35.294 1:32.868 1:33.155 1:36.459 3:31.471 1:33.067 1:31.725 1:32.095 1:38.876 1:31.960 1:32.042 1:33.485	Andrea Monter Sector 1 17:06:10.413 23.071 22.783 22.678 22.942 22.787 22.804 2:16.402 22.764 22.559 22.703 22.766 22.761 22.646 22.693 22.627	44.915 40.997 43.430 41.122 41.137 41.121 40.989 45.419 41.185 40.664 40.470 40.608 40.673 40.772 40.672 40.732	Sector 3 30.117 29.187 29.081 28.740 28.779 29.247 32.666 29.650 29.118 28.502 28.922 35.502 28.433 28.542 28.677 30.126 28.983	T. Spd 214.7 232.2 233.2 233.7 232.7 233.2 225.0 232.7 233.2 235.2 233.7 232.7 233.7 232.7 233.7 232.7	AF Corse Elapsed 17:07:25.445 17:08:58.700 17:10:33.994 17:12:06.534 17:13:39.392 17:15:12.547 17:20:20.477 17:21:53.544 17:23:25.269 17:24:57.364 17:28:08.107 17:29:40.067 17:31:12.109 17:32:45.594
2 3 4 5 6 7 8 9 10 11 12 13 14 15 16 17 18 19 20 21	1:35.954 1:34.629 1:32.840 1:33.974 1:36.951 1:38.308 1:33.169 1:35.211 1:32.758 1:40.821 P 3:31.840 1:31.936 1:32.062 1:34.359 1:33.026 1:33.985 1:32.626 1:31.872 1:32.890 1:32.047	23.147 23.479 22.678 22.920 23.452 26.092 22.684 22.620 22.458 22.815 1:36.000 22.578 22.529 22.536 22.702 22.661 22.843 22.504 22.511 22.622	42.193 41.443 40.687 41.042 41.726 42.097 40.980 42.815 41.145 40.931 1:26.026 40.355 40.514 42.431 40.750 41.509 40.780 40.305 41.249 40.444	30.614 29.707 29.475 30.012 31.773 30.119 29.505 29.776 29.155 37.075 29.814 29.003 29.019 29.392 29.574 29.815 29.003 29.013 29.063 29.130 28.981	232.7 232.7 235.2 235.8 236.3 202.2 236.3 235.8 235.2 201.4 234.7 235.8 236.3 236.3 234.7 235.8 235.8	17:08:23.350 17:09:57.979 17:11:30.819 17:13:04.793 17:14:41.744 17:16:20.052 17:17:53.221 17:19:28.432 17:21:01.190 17:22:42.011 17:26:13.851 17:27:45.787 17:30:52.208 17:32:25.234 17:33:59.219 17:35:31.845 17:37:03.717 17:38:36.607 17:40:08.654 17:41:39.999	Lap D 1 2 3 4 5 6 7 8 9 10 11 12 13 14 15 16 17	Time 17:07:25.445 1:33.255 4:35.294 1:32.858 1:33.155 1:36.459 3:31.471 1:33.067 1:31.725 1:32.095 1:3867 1:31.867 1:31.960 1:32.042 1:33.485 1:40.376	Andrea Monter Sector 1 17:06:10.413 23.071 22.783 22.678 22.942 22.787 22.804 2:16.402 22.764 22.559 22.703 22.766 22.761 22.646 22.693 22.627 26.798	44.915 40.997 43.430 41.122 41.137 41.121 40.989 45.419 41.185 40.664 40.470 40.608 40.673 40.772 40.672 40.732 44.595	Sector 3 30.117 29.187 29.081 28.740 28.779 29.247 32.666 29.650 29.118 28.502 28.922 35.502 28.433 28.542 28.677 30.126 28.983 28.752	T. Spd 214.7 232.2 233.2 233.7 232.7 233.2 225.0 232.7 233.2 235.2 233.7 232.7 233.7 232.7 233.2 178.2 233.2	AF Corse Elapsed 17:07:25.445 17:08:58.700 17:10:33.994 17:12:06.534 17:13:39.392 17:15:12.547 17:20:20.477 17:21:53.544 17:23:25.269 17:24:57.364 17:28:08.107 17:29:40.067 17:31:12.109 17:32:45.594 17:34:25.970
2 3 4 5 6 7 8 9 10 11 12 13 14 15 16 17 18 19 20 21 22	1:35.954 1:34.629 1:32.840 1:33.974 1:36.951 1:38.308 1:33.169 1:35.211 1:32.758 1:40.821 P 3:31.840 1:31.936 1:32.062 1:34.359 1:33.026 1:33.985 1:32.626 1:31.872 1:32.890 1:32.047	23.147 23.479 22.678 22.920 23.452 26.092 22.684 22.620 22.458 22.815 1:36.000 22.578 22.536 22.702 22.661 22.843 22.504 22.511 22.622 22.368	42.193 41.443 40.687 41.042 41.726 42.097 40.980 42.815 41.145 40.931 1:26.026 40.355 40.514 42.431 40.750 41.509 40.780 40.305 41.249 40.444 40.132	30.614 29.707 29.475 30.012 31.773 30.119 29.505 29.776 29.155 37.075 29.814 29.003 29.019 29.392 29.574 29.815 29.003 29.03 29.03 29.03 29.03 29.03 29.03	232.7 232.7 235.2 235.8 236.3 202.2 236.3 235.8 235.2 201.4 234.7 235.8 236.3 236.3 234.7 235.8 237.3 235.8 235.8	17:08:23.350 17:09:57.979 17:11:30.819 17:13:04.793 17:14:41.744 17:16:20.052 17:17:53.221 17:19:28.432 17:21:01.190 17:22:42.011 17:26:13.851 17:27:45.787 17:30:52.208 17:32:25.234 17:33:59.219 17:35:31.845 17:37:03.717 17:38:36.607 17:40:08.654 17:41:39.999	Lap D 1 2 3 4 5 6 7 8 9 10 11 12 13 14 15 16 17 18	Time 17:07:25.445 1:33.255 1:35.294 1:32.858 1:33.155 1:36.459 3:31.471 1:33.067 1:31.725 1:32.095 1:38.676 1:31.960 1:32.042 1:33.485 1:40.376 1:32.091	Andrea Monter Sector 1 17:06:10.413 23.071 22.783 22.678 22.942 22.787 22.804 2:16.402 22.764 22.559 22.703 22.766 22.761 22.646 22.693 22.627 26.798 22.579	44.915 40.997 43.430 41.122 41.137 41.121 40.989 45.419 41.185 40.664 40.470 40.608 40.673 40.772 40.672 40.732 44.595 40.760	Sector 3 30.117 29.187 29.081 28.740 28.779 29.247 32.666 29.650 29.118 28.502 28.922 35.502 28.433 28.542 28.677 30.126 28.983 28.752 28.742	T. Spd 214.7 232.2 233.2 233.7 232.7 233.2 225.0 232.7 233.2 235.2 233.7 232.7 232.7 233.2 178.2 233.2 233.2	AF Corse Elapsed 17:07:25.445 17:08:58.700 17:10:33.994 17:12:06.534 17:13:39.392 17:15:12.547 17:16:49.006 17:20:20.477 17:21:53.544 17:23:25.269 17:24:57.364 17:28:08.107 17:29:40.067 17:31:12.109 17:32:45.594 17:35:58.061
2 3 4 5 6 7 8 9 10 11 12 13 14 15 16 17 18 19 20 21 22 23	1:35.954 1:34.629 1:32.840 1:33.974 1:36.951 1:38.308 1:33.169 1:35.211 1:32.758 1:40.821 P 3:31.840 1:31.936 1:32.062 1:34.359 1:33.026 1:33.985 1:32.626 1:31.872 1:32.890 1:32.047 1:31.345 1:34.740	23.147 23.479 22.678 22.920 23.452 26.092 22.684 22.620 22.458 22.815 1:36.000 22.578 22.529 22.536 22.702 22.661 22.843 22.504 22.511 22.622 22.368 24.678	42.193 41.443 40.687 41.042 41.726 42.097 40.980 42.815 41.145 40.931 1:26.026 40.355 40.514 42.431 40.750 41.509 40.780 40.305 41.249 40.444 40.132 40.973	30.614 29.707 29.475 30.012 31.773 30.119 29.505 29.776 29.155 37.075 29.814 29.003 29.019 29.392 29.574 29.815 29.003 29.063 29.130 28.981 28.845 29.089	232.7 232.7 235.2 235.8 236.3 202.2 236.3 235.8 235.8 235.8 235.8 236.3 236.3 234.7 235.8 235.8 235.8 235.8 235.8	17:08:23.350 17:09:57.979 17:11:30.819 17:13:04.793 17:14:41.744 17:16:20.052 17:17:53.221 17:19:28.432 17:21:01.190 17:22:42.011 17:26:13.851 17:27:45.787 17:30:52.208 17:33:59.219 17:35:31.845 17:37:03.717 17:38:36.607 17:40:08.654 17:41:39.999 17:44:47.181	Lap D 1 2 3 4 5 6 7 8 9 10 11 12 13 14 15 16 17 18 19	Time 17:07:25.445 1:33.255 1:35.294 1:32.858 1:33.155 1:36.459 3:31.471 1:33.067 4:31.725 1:32.095 1:38.876 1:31.867 1:31.960 1:32.042 1:33.485 1:40.376 1:32.091 1:32.120	Andrea Monter Sector 1 17:06:10.413 23.071 22.783 22.678 22.942 22.787 22.804 2:16.402 22.764 22.559 22.703 22.766 22.761 22.646 22.693 22.627 26.798 22.742	44.915 40.997 43.430 41.122 41.137 41.121 40.989 45.419 41.185 40.664 40.470 40.608 40.673 40.772 40.672 40.732 44.595 40.760 40.636	Sector 3 30.117 29.187 29.081 28.740 28.779 29.247 32.666 29.650 29.118 28.502 28.922 35.502 28.433 28.542 28.677 30.126 28.983 28.752 28.742	T. Spd 214.7 232.2 233.2 233.7 232.7 233.2 225.0 232.7 233.2 235.2 233.7 232.7 232.7 233.2 178.2 233.2 233.2 233.2 233.2	AF Corse Elapsed 17:07:25.445 17:08:58.700 17:10:33.994 17:12:06.534 17:13:39.392 17:15:12.547 17:16:49.006 17:20:20.477 17:21:53.544 17:23:25.269 17:24:57.364 17:26:36.240 17:28:08.107 17:29:40.067 17:31:12.109 17:32:45.594 17:35:58.061 17:37:30.181
2 3 4 5 6 7 8 9 10 11 12 13 14 15 16 17 18 19 20 21 22 23 24	1:35.954 1:34.629 1:32.840 1:33.974 1:36.951 1:38.308 1:33.169 1:35.211 1:32.758 1:40.821 P 3:31.840 1:31.936 1:32.062 1:34.359 1:33.026 1:33.985 1:32.626 1:31.872 1:32.890 1:32.047 1:31.345 1:34.740 1:32.442	23.147 23.479 22.678 22.920 23.452 26.092 22.684 22.620 22.458 22.815 1:36.000 22.578 22.529 22.536 22.702 22.661 22.843 22.504 22.511 22.622 22.368 24.678 22.551	42.193 41.443 40.687 41.042 41.726 42.097 40.980 42.815 41.145 40.931 1:26.026 40.355 40.514 42.431 40.750 41.509 40.780 40.305 41.249 40.444 40.132 40.973 40.599	30.614 29.707 29.475 30.012 31.773 30.119 29.505 29.776 29.155 37.075 29.814 29.003 29.019 29.392 29.574 29.815 29.003 29.063 29.130 28.981 28.845 29.089 29.206 28.793	232.7 232.7 235.2 235.8 236.3 202.2 236.3 235.8 235.2 201.4 234.7 235.8 236.3 236.3 234.7 235.8 235.8 235.8 235.8 235.8	17:08:23.350 17:09:57.979 17:11:30.819 17:13:04.793 17:14:41.744 17:16:20.052 17:17:53.221 17:19:28.432 17:21:01.190 17:22:42.011 17:26:13.851 17:27:45.787 17:29:17.849 17:30:52.208 17:32:25.234 17:33:59.219 17:35:31.845 17:37:03.717 17:38:36.607 17:40:08.654 17:41:39.999 17:44:47.181	Lap D 1 2 3 4 5 6 7 8 9 10 11 12 13 14 15 16 17 18 19 20 21	Time 17:07:25.445 1:33.256 1:35.294 1:32.858 1:33.155 1:36.459 3:31.474 1:33.067 1:31.867 1:31.867 1:31.960 1:32.042 1:33.485 1:40.376 1:32.091 1:32.120 1:31.481	Andrea Monter Sector 1 17:06:10.413 23.071 22.783 22.678 22.942 22.787 P 22.804 2:16.402 22.764 22.559 22.703 22.766 22.761 22.646 22.693 22.627 26.798 22.742 22.414	44.915 40.997 43.430 41.122 41.137 41.121 40.989 45.419 41.185 40.664 40.470 40.608 40.673 40.772 40.672 40.732 44.595 40.636 40.551	Sector 3 30.117 29.187 29.081 28.740 28.779 29.247 32.666 29.650 29.118 28.502 28.922 35.502 28.433 28.542 28.677 30.126 28.983 28.752 28.742 28.516 28.476	T. Spd 214.7 232.2 233.2 233.7 232.7 233.2 225.0 232.7 233.2 235.2 233.7 232.7 232.7 233.2 178.2 233.2 233.2 233.2 233.2 233.2 233.2	AF Corse Elapsed 17:07:25.445 17:08:58.700 17:10:33.994 17:12:06.534 17:15:12.547 17:16:49.006 17:20:20.477 17:21:53.544 17:23:25.269 17:24:57.364 17:28:08.107 17:29:40.067 17:31:12.109 17:32:45.594 17:33:58.061 17:37:30.181 17:39:01.662
2 3 4 5 6 7 8 9 10 11 12 13 14 15 16 17 18 19 20 21 22 23 24 25	1:35.954 1:34.629 1:32.840 1:33.974 1:36.951 1:38.308 1:33.169 1:35.211 1:32.758 1:40.821 P 3:31.840 1:31.936 1:32.062 1:33.985 1:32.626 1:31.872 1:32.890 1:32.047 1:31.345 1:34.740 1:32.442 1:31.998	23.147 23.479 22.678 22.920 23.452 26.092 22.684 22.620 22.458 22.815 1:36.000 22.578 22.529 22.536 22.702 22.661 22.843 22.504 22.511 22.622 22.368 24.678 22.551	42.193 41.443 40.687 41.042 41.726 42.097 40.980 42.815 41.145 40.931 1:26.026 40.355 40.514 42.431 40.750 41.509 40.780 40.305 41.249 40.444 40.132 40.973 40.599 40.654	30.614 29.707 29.475 30.012 31.773 30.119 29.505 29.776 29.155 37.075 29.814 29.003 29.019 29.392 29.574 29.815 29.003 29.063 29.130 28.981 28.845 29.089 29.206 28.793	232.7 232.7 235.2 235.8 236.3 202.2 236.3 235.8 235.2 201.4 234.7 235.8 236.3 236.3 234.7 235.8 235.8 235.8 235.8 235.8	17:08:23.350 17:09:57.979 17:11:30.819 17:13:04.793 17:14:41.744 17:16:20.052 17:17:53.221 17:19:28.432 17:21:01.190 17:22:42.011 17:26:13.851 17:27:45.787 17:30:52.208 17:33:59.219 17:35:31.845 17:37:03.717 17:38:36.607 17:40:08.654 17:41:39.999 17:43:14.739 17:44:47.181 17:46:19.179	Lap D 1 2 3 4 5 6 7 8 9 10 11 12 13 14 15 16 17 18 19 20 21	Time 17:07:25.445 1:33.255 1:35.294 1:32.858 1:33.155 1:36.459 3:31.471 1:33.067 1:31.867 1:31.867 1:32.042 1:33.485 1:32.091 1:32.120 1:31.481 1:31.885	Andrea Monter Sector 1 17:06:10.413 23.071 22.783 22.678 22.942 22.787 P 22.804 2:16.402 22.764 22.559 22.703 22.766 22.761 22.646 22.693 22.627 26.798 22.742 22.414 22.648	44.915 40.997 43.430 41.122 41.137 41.121 40.989 45.419 41.185 40.664 40.470 40.608 40.673 40.772 40.672 40.732 44.595 40.760 40.636 40.551 40.761	Sector 3 30.117 29.187 29.081 28.740 28.779 29.247 32.666 29.650 29.118 28.502 28.922 35.502 28.433 28.542 28.677 30.126 28.983 28.752 28.742 28.516 28.476	T. Spd 214.7 232.2 233.2 233.7 232.7 233.2 225.0 232.7 233.2 235.2 233.7 232.7 233.7 232.7 233.2 233.2 233.2 233.2 233.2 233.2 233.2 233.2 233.2 233.2	AF Corse Elapsed 17:07:25.445 17:08:58.700 17:10:33.994 17:12:06.534 17:13:39.392 17:15:12.547 17:16:49.006 17:20:20.477 17:21:53.544 17:23:25.269 17:24:57.364 17:28:08.107 17:29:40.067 17:31:12.109 17:32:45.594 17:34:25.970 17:35:58.061 17:37:30.181 17:39:01.662 17:40:33.547
2 3 4 5 6 7 8 9 10 11 12 13 14 15 16 17 18 19 20 21 22 23 24 25	1:35.954 1:34.629 1:32.840 1:33.974 1:36.951 1:38.308 1:33.169 1:35.211 1:32.758 1:40.821 P 3:31.840 1:31.936 1:32.062 1:33.985 1:32.626 1:31.872 1:32.890 1:32.047 1:31.345 1:34.740 1:32.442 1:31.998	23.147 23.479 22.678 22.920 23.452 26.092 22.684 22.620 22.458 22.815 1:36.000 22.578 22.529 22.536 22.702 22.661 22.843 22.504 22.511 22.622 22.368 24.678 22.551	42.193 41.443 40.687 41.042 41.726 42.097 40.980 42.815 41.145 40.931 1:26.026 40.355 40.514 42.431 40.750 41.509 40.780 40.305 41.249 40.444 40.132 40.973 40.599 40.654	30.614 29.707 29.475 30.012 31.773 30.119 29.505 29.776 29.155 37.075 29.814 29.003 29.019 29.392 29.574 29.815 29.003 29.063 29.130 28.981 28.845 29.089 29.206 28.793	232.7 232.7 235.2 235.8 236.3 202.2 236.3 235.8 235.2 201.4 234.7 235.8 236.3 236.3 234.7 235.8 235.8 235.8 235.8 235.8	17:08:23.350 17:09:57.979 17:11:30.819 17:13:04.793 17:14:41.744 17:16:20.052 17:17:53.221 17:19:28.432 17:21:01.190 17:22:42.011 17:26:13.851 17:27:45.787 17:30:52.208 17:33:59.219 17:35:31.845 17:37:03.717 17:38:36.607 17:40:08.654 17:41:39.999 17:43:14.739 17:44:47.181 17:46:19.179	Lap D 1 2 3 4 5 6 7 8 9 10 11 12 13 14 15 16 17 18 19 20 21 22	Time 17:07:25.445 1:33.255 1:35.294 1:32.540 1:32.858 1:33.155 1:36.459 1:33.067 1:31.725 1:32.095 1:38.876 1:31.867 1:31.867 1:32.042 1:33.485 1:40.376 1:32.091 1:32.120 1:31.481 1:31.885 1:31.353	Andrea Monter Sector 1 17:06:10.413 23.071 22.783 22.678 22.942 22.787 22.804 2:16.402 22.764 22.559 22.703 22.766 22.761 22.646 22.693 22.627 26.798 22.742 22.414 22.648 22.365 22.460	\$\text{Sector 2}\$ 44.915 40.997 43.430 41.122 41.137 41.121 40.989 45.419 41.185 40.664 40.470 40.608 40.673 40.772 40.672 40.732 44.595 40.760 40.636 40.551 40.761 40.469	Sector 3 30.117 29.187 29.081 28.740 28.779 29.247 32.666 29.650 29.118 28.502 28.922 35.502 28.433 28.542 28.677 30.126 28.983 28.752 28.742 28.516 28.476 28.519 28.553	T. Spd 214.7 232.2 233.2 233.7 232.7 233.2 225.0 232.7 233.2 235.2 233.7 232.7 233.2 233.2 233.2 233.2 233.2 233.2 233.2 233.2 233.2 233.2 233.7	AF Corse Elapsed 17:07:25.445 17:08:58.700 17:10:33.994 17:12:06.534 17:13:39.392 17:15:12.547 17:20:20.477 17:21:53.544 17:23:25.269 17:24:57.364 17:29:40.067 17:31:12.109 17:32:45.594 17:34:25.970 17:35:58.061 17:37:30.181 17:39:01.662 17:40:33.547 17:42:04.900





















Time Sector 1 Sector 2 Sector 3 T. See Elapsed Lap D Time Sector 1 Sector 2 Sector 3 T. See Elapsed Lap D Time Sector 1 Sector 2 Sector 3 T. See Elapsed Lap D Time Sector 1 Sector 2 Sector 3 T. See Elapsed Lap D Time Sector 1 Sector 2 Sector 3 T. See Elapsed Lap D Time Sector 1 Sector 2 Sector 3 T. See Elapsed Lap D Time Sector 2 Sector 3 T. See Elapsed Lap D Time Sector 2 Trick 2014 Trick 2	91		Ernst Kirchmay	/r		Ferrari	488 GT3 Evo	786	6	Kiki Sak Nana		Merc	edes Al	MG GT3 2023
1 170,027.772 170,06.786 50,841 311.92 914 47.09.27732 1 17.09.08.00 170,027.801 41.000 29.91 22.91 22.91 170,03.08 31.000 21.000 21.000 21.000 21.000 21.000 21.000 21.000 21.000 21.000 21.000 21.000 21.000 21.000 21.000 21.000 21.000 21.000 21.000 21.000 21.000 21.000 21.000 21.000 21.000 21.000 21.000 21.000 21.000 21.000 21.000 21.000 21.000 21.000 21.000 21.000 21.000 21.000 21.000 21.000 21.000 21.000 21.000 21.000 21.000 21.000 21.000 21.000 21.000 21.000 21.000 21.000 21.000 21.000 21.000 21.000 21.000 21.000 21.000 21.000 21.000 21.000 21.000 21.000 21.000 21.000 21.000 21.000 21.000 21.000 21.000 21.000 21.000 21.000 21.000 21.000 21.000 21.000 21.000 21.000 21.000 21.000 21.000 21.000 21.000 21.000 21.000 21.000 21.000 21.000 21.000 21.000 21.000 21.000 21.000 21.000 21.000 21.000 21.000 21.000 21.000 21.000 21.000 21.000 21.000 21.000 21.000 21.000 21.000 21.000 21.000 21.000 21.000 21.000 21.000 21.000 21.000 21.000 21.000 21.000 21.000 21.000 21.000 21.000 21.000 21.000 21.000 21.000 21.000 21.000 21.000 21.000 21.000 21.000 21.000 21.000 21.000 21.000 21.000 21.000 21.000 21.000 21.000 21.000 21.000 21.000 21.000 21.000 21.000 21.000 21.000 21.000 21.000 21.000 21.000 21.000 21.000 21.000 21.000 21.000 21.000 21.000 21.000 21.000 21.000 21.000 21.000 21.000 21.000 21.000 21.000 21.000 21.000 21.000 21.000 21.000 21.000 21.000 21.000 21.000 21.000 21.000 21.000 21.000 21.000 21.000 21.000 21.000 21.000 21.000 21.000 21.000 21.000 21.000 21.000 21.000 21.000 21.000 21.000 21.000 21.000 21.000 21.000 21.000 21.000 21.000 21.000 21.000 21.0000 21.000 21.000		AM	Philipp Baron		Тє	am Bar	on Motorsport		AM	Adam Osieka	1			GetSpeed
133,464 22,813 40,066 30,285 32,22 77,100,1136 2 132,125 22,76 40,384 23,77 77,015,02,32 41,127 42,127 42,127 42,127 42,127 42,127 42,127 42,127 42,127 42,127 42,127 42,127 42,127 42,127 42,127 42,127 42,127 42,127 42,127 42,127 42,127 42,127 42,127 42,127 42,127 42,127 42,127 42,127 42,127 42,127 42,127 42,127 42,127 42,127 42,127 42,127 42,127 42,127 42,127 42,127 42,127 42,127 42,127 42,127 42,127 42,127 42,127 42,127 42,127 42,127 42,127 42,127 42,127 42,127 42,127 42,127 42,127 42,127 42,127 42,127 42,127 42,127 42,127 42,127 42,127 42,127 42,127 42,127 42,127 42,127 42,127 42,127 42,127 42,127 42,127 42,127 42,127 42,127 42,127 42,127 42,127 42,127 42,127 42,127 42,127 42,127 42,127 42,127 42,127 42,127 42,127 42,127 42,127 42,127 42,127 42,127 42,127 42,127 42,127 42,127 42,127 42,127 42,127 42,127 42,127 42,127 42,127 42,127 42,127 42,127 42,127 42,127 42,127 42,127 42,127 42,127 42,127 42,127 42,127 42,127 42,127 42,127 42,127 42,127 42,127 42,127 42,127 42,127 42,127 42,127 42,127 42,127 42,127 42,127 42,127 42,127 42,127 42,127 42,127 42,127 42,127 42,127 42,127 42,127 42,127 42,127 42,127 42,127 42,127 42,127 42,127 42,127 42,127 42,127 42,127 42,127 42,127 42,127 42,127 42,127 42,127 42,127 42,127 42,127 42,127 42,127 42,127 42,127 42,127 42,127 42,127 42,127 42,127 42,127 42,127 42,127 42,127 42,127 42,127 42,127 42,127 42,127 42,127 42,127 42,127 42,127 42,127 42,127 42,127 42,127 42,127 42,127 42,127 42,127 42,127 42,127 42,127 42,127 42,127 42,127 42,127 42,127 42,127 42,127 42,127 42,127 42,127 42,127 42,127 42,127 42,127 42,127 42,127 42,127 42,12	Lap D	<u>Time</u>	Sector 1	Sector 2	Sector 3	T. Spd	Elapsed	Lap D	<u>Time</u>	Sector 1	Sector 2	Sector 3	T. Spd	Elapsed
4 132.290	1	17:08:27.732	17:07:05.769	50.831	31.132	191.4	17:08:27.732	1	17:06:38.808	17:05:27.831	41.066	29.911	225.9	17:06:38.808
1.102.239	2	1:33.404	22.813	40.306	30.285	232.2	17:10:01.136	2	1:32.125	22.760	40.394	28.971	231.7	17:08:10.933
6 1144288 22700 49.962 31700 272 8171449900 6 1310102 22.592 40.313 28.74 23.2 (7172478) 6 131870 2250 40.997 28.03 242 47126380 6 1316102 22.575 40.485 28.75 23.32 (7172478) 7 139380 P 22.533 40.773 93.654 23.65 2711450.130 7 131170 22.4770 40.425 28.75 23.32 (7174570 40.425 28.75 23.32 (7174570 40.425 28.75 23.32 (7174570 40.425 28.75 23.32 (7174570 40.425 28.75 23.32 (7174570 40.425 28.75 23.32 (7174570 40.425 28.75 23.32 (7174570 40.425 28.75 23.32 (7174570 40.425 28.75 23.32 (7174570 40.425 28.75 23.32 (7174570 40.425 28.75 23.32 (7174570 40.425 28.75 23.32 (7174570 40.425 28.75 23.32 (7174570 40.425 28.75 23.32 (7174570 40.425 28.75 23.32 (7174570 40.425 28.75 23.32 (7174570 40.425 28.75 23.32 (7174570 40.425 28.75 23.32 (7174570 40.425 28.75 23.32 (7174570 40.425 28.75 23.32 (7174570 40.425 28.75 23.32 (7174570 40.425 28.75 23.32 (7174570 40.425 28.75 23.32 (7174570 40.425 28.75 23.32 (7174570 40.425 28.75 28.32 (7174570 40.425 28.75 28.32 (7174570 40.425 28.75 28.32 (7174570 40.425 28.75 28.32 (7174570 40.425 28.75 28.32 (7174570 40.425 28.75 28.32 (7174570 40.425 28.75 28.32 (7174570 40.425 28.75 28.32 (7174570 40.425 28.75 28.32 (7174570 40.425 28.75 28.32 (7174570 40.425 28.75 28.32 (7174570 40.425 28.75 28.32 (7174570 40.425 28.75 28.32 (7174570 40.425 28.75 28.32 (7174570 40.425 28.75 28.32 (7174570 40.425 28.75 28.32 (7174570 40.425 28.75 28.32 (7174570 40.425 28.75 28.32 (7174570 40.425 28.75 28.32 (7174570 40.425 28.75 28.32 (7174570 40.425 28.75 28.32 (7174570 40.425 28.75 28.32 (7174570 40.425 28.75 28.32 (7174570 40.425 28.75 28.32 (7174570 40.425 28.75 28.32 (7174570 40.425 28.75 28.32 (7174570 40.425 28.75 28.32 (7174570 40.425 28.75 28.32 (7174570 40.425 28.75 28.32 (7174570 40.425 28.75 28.32 (7174570 40.425 28.75 28.32 (7174570 40.425 28.32 (7174570 40.425 28.75 28.32 (7174570 40.425 28.75 28.32 (7174570 40.425 28.75 28.32 (7174570 40.425 28.75 28.32 (7174570 40.425 28.75 28.32 (7174570 40.425 28.32 (7174570 40.425 28.32 (7174570 40.425 28.32 (7174570 40.425 28.32 (7174570 40.425 28.32 (3	1:31.317	22.638	40.265	28.414	234.2	17:11:32.453	3	1:31.450	22.614	40.477	28.359	233.2	17:09:42.383
Fig.	4	1:32.239	22.544	40.339	29.356	234.7	17:13:04.692	4	1:31.241	22.675	40.432	<u>28.134</u>	233.2	17:11:13.624
1-39-200 P	5	1:44.268	22.700	49.862	31.706	227.8	17:14:48.960	5	<u>1:31.079</u>	22.592	40.313	28.174	233.2	17:12:44.703
8 2-47.857 136.983 42.442 28.432 281.91 1709.449.07 8 4-44-490 22.594 44.2812 28.938 23.47 77.7718.56.77 9 1.30.629 22.526 38.867 28.036 232.77 172.94.404 10 24.6006 1.36.641 41.433 28.645 23.77 172.94.564 11 1.30.029 22.537 38.867 28.036 232.77 172.94.404 10 24.6006 1.36.641 41.433 28.055 22.87 172.94.564 11 1.30.029 22.379 38.867 28.036 232.77 172.94.404 10 24.6006 1.36.641 41.433 28.055 22.87 172.94.564 13 1.30.055 22.379 39.935 28.341 23.56 17.92.55.681 11 132.976 22.786 41.23 29.055 22.279 40.679 28.575 23.2 172.25.624 13 1.30.055 22.379 39.935 28.341 23.56 17.92.27.40 13 132.225 22.807 40.679 28.561 27.275.522 14 13.4004 P 22.2566 40.246 40.420 40.90 40.879 40.775 40.904 40.905 40.775 40.904 40.905 40.775 40.904 40.905 40.775 40.904 40.905 40.775 40.904 40.905 40.775 40.904 40.905 40.775 40.904 40.905 40.775 40.904 40.905 40.775 40.904 40.905 40.775 40.904 40.905 40.775 40.904 40.905 40.775 40.904 40.905 40.775 40.904 40.905 40.775 40.904 40.905 40.775 40.904 40.905 40.775 40.904 40.905 40.775 40.904 40.905 40.775 40.904 40.905 40.775 40.904 40.905 40.775 40.904 40.905 40.775 40.904 40.905 40.775 40.904 40.905 40.775 40.904 40.905 40.775 40.904 40.905 40.775 40.904 40.905 40.775 40.904 40.905 40.775 40.904 40.905 40.775 40.904 40.905 40.775 40.904 40.905 40.905 40.905 40.905 40.905 40.905 40.905 40.905 40.905 40.905 40.905 40.905 40.905 40.905 40.905 40.905 40.905 40.905 40.905 40.905 40.905 40.905 40.905 40.905 40.905 40.905 40.905 40.905 40.905 40.905 40.905 40.905 40.905 40.905 40.905 40.905 40.905 40.905 40.905 40.905 40.905 40.905 40.905 40.905 40.905 40.905 40	6	1:31.870	22.670	40.497	28.703	234.2	17:16:20.830	6	1:31.207	22.675	40.342	28.190	233.2	17:14:15.910
1 130 130 130 130 130 130 130 130 130 130 130 130 130 130 130 130 130 130 130 130 130 130 130 130 130 130 130 130 130 130 130 130 130 130 130 130 130 130 130 130 130 130 130 130 130 130 130 130 130 130 130 130 130 130 130 130 130 130 130 130 130 130 130 130 130 130 130 130 130 130 130 130 130 130 130 130 130 130 130 130 130 130 130 130 130 130 130 130 130 130 130 130 130 130 130 130 130 130 130 130 130 130 130 130 130 130 130 130 130 130 130 130 130 130 130 130 130 130 130 130 130 130 130 130 130 130 130 130 130 130 130 130 130 130 130 130 130 130 130 130 130 130 130 130 130 130 130 130 130 130 130 130 130 130 130 130 130 130 130 130 130 130 130 130 130 130 130 130 130 130 130 130 130 130 130 130 130 130 130 130 130 130 130 130 130 130 130 130 130 130 130 130 130 130 130 130 130 130 130 130 130 130 130 130 130 130 130 130 130 130 130 130 130 130 130 130 130 130 130 130 130 130 130 130 130 130 130 130 130 130 130 130 130 130 130 130 130 130 130 130 130 130 130 130 130 130 130 130 130 130 130 130 130 130 130 130 130 130 130 130 130 130 130 130 130 130 130 130 130 130 130 130 130 130 130 130 130 130 130 130 130 130 130 130 130 130 130 130 130 130 130 130 130 130 130 130 130 130 130 130 130 130 130 130 130 130 130 130 130 130 130 130 130 130 130 130 130 130 130 130 130 130 130 130 130 130 130 130 130 130 130 130 130 130 130 130 130 130 130 130	7	1:39.360 P	22.533	40.773	36.054	236.8	17:18:00.190	7	1:31.170	22.470	40.425	28.275	233.2	17:15:47.080
10	8	2:47.857	1:36.983	42.442	28.432	231.2	17:20:48.047	8	1:31.169	22.504	40.282	28.383	234.7	17:17:18.249
1	9	1:30.888	22.714	40.043	28.131	233.2	17:22:18.935	9	1:38.483 F	22.591	41.801	34.091	233.7	17:18:56.732
13	10	1:30.529	22.526	39.967	28.036	232.7	17:23:49.464	10	2:46.908	1:36.641	41.433	28.834	229.7	17:21:43.640
13	11	1:30.084	22.379	<u>39.697</u>	28.008	236.3	17:25:19.548	11	1:32.976	22.788	41.123	29.065	234.2	17:23:16.616
14	12	1:37.266	24.698	42.387	30.181	191.1	17:26:56.814	12	1:36.793	23.474	43.403	29.916	224.5	17:24:53.409
16	13	1:30.655	22.379	39.935	28.341	235.8	17:28:27.469	13	1:32.235	22.807	40.678	28.750	233.2	17:26:25.644
16	14	1:34.094 P	22.366	40.246	31.482	235.8	17:30:01.563	14	1:32.597	23.175	40.878	28.544	232.7	17:27:58.241
17	15	3:59.265	2:45.754	43.944	29.567	227.8	17:34:00.828	15	1:32.463	22.827	40.775	28.861	232.7	17:29:30.704
18 1:32:126 22:557 40.914 28.649 233.7 17:38:37.110 18 1:32:736 22.847 41.016 28.873 233.2 17:34:08.74 19 1:32:126 22:799 40.771 28.556 232.7 17:40:09.236 19 1:32:266 22:941 40.96 28.233 233.2 17:34:08.74 20 1:34:749 22:621 40.686 28.421 233.2 17:34:0946 20 1:32:269 22:941 40.969 28.623 233.7 17:37:14.09 21 1:36:3499 25:985 41.801 28.533 225.4 17:34:13.15 21 1:32:269 22:941 40.961 28.614 234.7 17:38:46.15 22 1:31:214 22:511 40:369 28.334 237.7 17:44:48:529 22 1:33:769 24:151 40.929 28.613 233.7 17:37:14.09 23 1:36:77 P 22:601 40:370 33:966 23.47 17:46:25.406 23 1:32:272 22:839 40.929 28.613 233.7 17:41:45.815 24 1:33:184 23:361 41:038 28.785 233.2 17:46:32.69 25 1:32:289 40:025 25.99 40:025 25.61 40:032 25.99 40:025 26.4 17:08:32.597 2 1:32:289 17:70:289 40:025 25.64 17:08:32.597 2 1:32:289 40:025 25.69 40:025 25.64 17:08:32.597 2 1:32:289 40:025 25.69 40:025 25.64 17:08:32.597 2 1:32:289 40:025 25.69 40:025 25.69 40:025 25.69 40:025 25.69 40:025 25.69 40:025 25.69 40:025 25.69 40:025 25.69 40:025 25.69 40:025 25.69 40:025 25.69 40:025 25.69 40:025 25.69 40:025 25.69 40:025 25.69 40:025 25.69 40:025 25.69 40:025 25.69 40:025 25.69 40:025 25.69 40:025 25.69 40:025 25.69 40:025 25.69 40:025 25.69 40:025 25.69 40:025 25.69 40:025 25.69 40:025 25.69 40:025 25.69 40:025 25.69 40:025 25.69 40:025 25.69 40:025 25.69 40:025 25.69 40:025 25.69 40:025 25.69 40:025 25.69 40:025 25.69 40:025 25.69 40:025 25.69 40:025 25.69 40:025 25.69 40:025 25.69 40:025 25.69 40:025 25.69 40:025 25.69 40:025 25.69 40:025 25.69 40:025 25.69 40:025 25.69 40:025 25.69 40:025 25.69 40:025 25.69 40:025 25.69 40:025 25.69 40:025 25.69 40:025 25.69 40:025 25.69 40:025 25.69 40:025 25.69 40:025 25.69 40:025 25.69 40:025 25.69 40:025 25.69 40:025 25.69 40:025 25.69 40:025 25.69 40:025 25.69 40:025 25.69 40:025 25.69 40:025 25.69 40:025 25.69 40:025 25.69 40:025 25.69 40:025 25.69 40:025 25.69 40:025 25.69 40:025 25.69 40:025 25.69 40:025 25.69 40:025 25.69 40:025 25.69 40:025 25.69 40:025 25.69 40:025 25.69 40:025 25.69 40:025 25.69 4	16	1:32.247	22.963	40.679	28.605	231.2	17:35:33.075	16	1:32.692	22.925	41.030	28.737	232.7	17:31:03.396
19 1.32.128 22.799 40.771 28.556 23.7 17.40.09.236 19 1.32.866 22.947 41.212 28.707 233.2 17.35.41.61 20 1.34.749 22.621 40.668 28.421 233.2 17.41.40.946 20 1.32.469 22.941 40.905 28.623 233.7 17.3714.06 21 4.46.469 25.958 41.810 28.583 25.4 17.43.71.35 21 1.32.049 22.774 40.616 28.614 23.47 17.34.41.51 22 1.31.214 22.511 40.369 28.334 23.47 17.44.48.529 2 1.33.766 24.151 40.923 28.692 23.2 17.40.19.86 23 1.36.677 P 22.601 40.370 33.906 234.7 17.44.48.529 2 1.33.366 24.151 40.923 28.692 23.2 17.40.19.86 25 1.32.899 22.933 40.932 28.834 23.2 17.44.45.8.15 26 1.32.2499 22.331 40.932 28.834 23.2 17.44.45.8.15 27 1.32.2497 17.07.20.892 42.075 28.630 22.4 17.08.32.597 2 1.32.189 22.984 40.692 28.513 23.2 17.11.03.786 3 1.31.063 22.599 40.253 28.211 23.2 17.11.35.849 4 1.33.444 22.555 40.621 28.185 28.8 17.130.73.10 48.9 1.32.492 28.834 40.892 28.334 40.892 28.332 17.44.49.19 5 1.33.444 22.5589 40.691 31.39 28.8 17.130.73.10 48.9 18.34.446 22.599 40.351 28.34 19.34 19.34 19.34 19.34 19.34 19.34 19.34 19.34 19.34 19.34 19.34 19.34 19.34 19.34 19.34 19.34 19.34 19.34 19.34 19.34 19.34 19.34 19.34 19.34 19.34 19.34 19.34 19.34 19.34 19.34 19.34 19.34 19.34 19.34 19.34 19.34 19.34 19.34 19.34 19.34 19.34 19.34 19.34 19.34 19.34 19.34 19.34 19.34 19.34 19.34 19.34 19.34 19.34 19.34 19.34 19.34 19.34 19.34 19.34 19.34 19.34 19.34 19.34 19.34 19.34 19.34 19.34 19.34 19.34 19.34 19.34 19.34 19.34 19.34 19.34 19.34 19.34 19.34 19.34 19.34 19.34 19.34 19.34 19.34 19.34 19.34 19.34 19.34 19.34 19.34 19.34 19.34 19.34 19.34 19.34 19.34 19.34 19.34 19.34 19.34 19.34 19.34 19.34 19.34 19.34 19.34 19.34 19.34 19.34 19.34 19.34 19.34 19.34 19.34 19.34 19.34 19.34 19.34 19.34 19.34 19.34 19.34 19.34 19.34 19.34 19.34 19.34 19.34 19.34 19.34 19.34 19.34 19.34 19.34 19.34 19.34 19.34 19.34 19.34 19.34 19.34 19.34 19.34 19.34 19.34 19.34 19.34 19.34 19.34 19.34 19.34 19.34 19.34 19.34 19.34 19.34 19.34 19.34 19.34 19.34 19.34 19.34 19.34 19.34 19.34 19.34 19.34 19.34 19.34 19.34 19.34 19.34 19.34 19.34 19.34 19.34 19.34 19.34 19.34 19.	17	1:31.915	22.594	40.730	28.591	234.2	17:37:04.990	17	1:32.615	22.832	41.098	28.685	233.7	17:32:36.011
20	18	1:32.120	22.557	40.914	28.649	233.7	17:38:37.110	18	1:32.736	22.847	41.016	28.873	233.2	17:34:08.747
21	19	1:32.126	22.799	40.771	28.556	232.7	17:40:09.236	19	1:32.866	22.947	41.212	28.707	233.2	17:35:41.613
22	20	1:31.710	22.621	40.668	28.421	233.2	17:41:40.946	20	1:32.469	22.941	40.905	28.623	233.7	17:37:14.082
Transfer	21	1:36.369	25.985	41.801	28.583	225.4	17:43:17.315	21	1:32.049	22.774	40.661	28.614	234.7	17:38:46.131
PROAM Karol Balsz Sector 3	22	1:31.214	22.511	40.369	28.334	234.7	17:44:48.529	22	1:33.766	24.151	40.923	28.692	232.2	17:40:19.897
PROAM Karol Basz Sector 1 Sector 2 Sector 3 T.set Elapsed 25 1:32.699 22.933 40.932 28.834 233.2 17:44:58.15	23	1:36.877 P	22.601	40.370	33.906	234.7	17:46:25.406	23	1:32.372	22.830	40.929	28.613	233.7	17:41:52.269
PROAM Karol Basz Collimp Racing	777	,	Marcin Indline	zi		Audi I	DQ I MQ 201Q	24	1:33.184	23.361	41.038	28.785	233.2	17:43:25.453
Time Sector Sec	111		IVIAI CII I JEUIII IST	NI .										
17:08:32.597 17:07:20.892 42.075 29.630 225.4 17:08:32.597 27:30.1436 22.984 40.692 28.513 233.2 17:10:04.786 21:30.189 22.984 40.692 28.513 233.2 17:10:04.786 23:85 23:85 23:85 23:85 23:85 23:85 23:85 23:85 23:85 23:85 23:85 23:85 23:85 23:85 23:85 23:85 23:85 23:85 23:85 23:85 23:85 23:85 23:85 23:85 23:85 23:85 23:85 23:85 23:85 23:85 23:85 23:85 23:85 23:85 23:85 23:85 23:85 23:85 23:85 23:85 23:85 23:85 23:85 23:85 23:85 23:85 23:85 23:85 23:85 23:85 23:85 23:85 23:85 23:85 23:85 23:85 23:85 23:85 23:85 23:85 23:85 23:85 23:85 23:85 23:85 23:85 23:85 23:85 23:85 23:85 23:85 23:85 23:85 23:85 23:85 23:85 23:85 23:85 23:85 23:85 23:85 23:85 23:85 23:85 23:85 23:85 23:85 23:85 23:85 23:85 23:85 23:85 23:85 23:85 23:85 23:85 23:85 23:85 23:85 23:85 23:85 23:85 23:85 23:85 23:85 23:85 23:85 23:85 23:85 23:85 23:85 23:85 23:85 23:85 23:85 23:85 23:85 23:85 23:85 23:85 23:85 23:85 23:85 23:85 23:85 23:85 23:85 23:85 23:85 23:85 23:85 23:85 23:85 23:85 23:85 23:85 23:85 23:85 23:85 23:85 23:85 23:85 23:85 23:85 23:85 23:85 23:85 23:85 23:85 23:85 23:85 23:85 23:85 23:85 23:85 23:85 23:85 23:85 23:85 23:85 23:85 23:85 23:85 23:85 23:85 23:85 23:85 23:85 23:85 23:85 23:85 23:85 23:85 23:85 23:85 23:85 23:85 23:85 23:85 23:85 23:85 23:85 23:85 23:85 23:85 23:85 23:85 23:85 23:85 23:85 23:85 23:85 23:85 23:85 23:85 23:85 23:85 23:85 23:85 23:85 23:85 23:85 23:85 23:85 23:85 23:85 23:85 23:85 23:85 23:85 23:85 23:85 23:85 23:85 23:85 23:85 23:85 23:85 23:85 23:85 23:85 23:85 23:85 23:85 23:85 23:85 23:85 23:85 23:85 23:85 23:85								25	1:32.699	22.933	40.932	28.834	233.2	17:44:58.152
1.32.189 22.984 40.692 28.513 233.2 17:10:04.786 FROAM Steve Jans GetSpet			Karol Basz											
3 1:31.063 22.599 40.253 28.211 235.2 17:11:35.849 PROAM Sleve Jans GetSpet 4 1:31.063 22.599 40.253 28.211 235.2 17:11:35.849 PROAM Sleve Jans GetSpet 4 1:31.461 22.655 40.621 28.185 236.8 17:13:07.310 Lap D Time Sector 1 Sector 2 Sector 3 T. Spd Elapsed 5 1:31.461 22.589 40.690 31.439 237.3 17:14:42.028 1 17:06:42.019 17:05:32.562 41.023 28.434 227.8 17:06:42.019 17:05:32.562 40.0351 28.742 233.7 17:08:13.71 17:09:14.85 17:09:14.85 18:1432.454 22.579 40.354 28.213 235.2 17:09:14.87 18:14.146 22.579 40.354 28.213 235.2 17:09:14.87 18:14.146 22.579 40.354 28.213 235.2 17:09:14.87 18:14.146 22.599 40.351 28.213 235.2 17:09:14.87 18:14.146 22.599 40.354 28.213 235.2 17:09:14.87 18:14.146 22.599 40.354 28.213 235.2 17:09:14.87 18:14.146 22.599 40.354 28.213 235.2 17:09:14.87 18:14.146 22.599 40.354 28.213 235.2 17:09:14.87 18:14.146 22.599 40.354 28.213 235.2 17:09:14.87 18:14.146 22.599 40.354 28.213 235.2 17:12:147.36 19 1:30.970 22.385 40.333 28.252 236.8 17:22:23.777 6 1:40.876 P 22.473 40.730 37:673 235.2 17:12:47.36 11 1:36:633 P 22.654 40.356 33.623 236.3 17:24:00.410 7 6:16.333 5:07.256 40.853 28.224 227.8 17:20:44.55 11 1:30.533 2:20.484 40.999 29.140 230.2 17:30:19.769 9 1:30.535 22.462 40.042 28.039 232.2 17:22:15.33 13 3:30.533 2:20.484 40.999 29.140 230.2 17:30:19.769 9 1:30.535 22.462 40.087 27:986 233.7 17:23:45.86 11 1:30.898 22.611 40.184 28.103 235.2 17:31:50.667 10 1:30.398 22.393 39.991 28.014 234.2 17:23:45.86 11 1:30.898 22.611 40.184 28.103 235.2 17:31:50.667 10 1:30.398 22.393 39.991 28.014 234.2 17:23:45.86 11 1:30.898 22.494 40.396 22.495 40.147 27.899 237.3 17:36:21.233 11 1:39.738 P 22.580 41.434 35.724 234.2 17:25:16.26 11 1:30.5766 22.384 40.386 22.494 40.495 22.494 40.495 22.494 40.495 22.494 40.495 22.494 40.495 22.494 40.495 22.494 40.495 22.494 40.495 22.494 40.495 22.494 40.495 22.494 40.495 22.494 40.495 22.494 40.495 22.494 40.495 23.58 17:39:49.495 19 1:39.161 P 22.556 41.993 34.612 23.58 17:39:39.1823 15 1:30.914 22.552 40.244 28.118 232.7 17:36:11.66 19 1:39.496 22.494 40.49	Lap D	PROAM			Sector 3		Olimp Racing	26	1:32.713	22.907	41.117	28.689	233.2	17:46:30.865
4 434.464 22.655 40.621 28.185 236.8 17:13:07.310		PROAM <u>Time</u>	Sector 1	Sector 2		T. Spd	Olimp Racing <u>Elapsed</u>	26 27	1:32.713	22.907 24.264	41.117	28.689 34.850	233.2 232.7	17:46:30.865 17:48:11.039
5 4:34.718 22.589 40.690 31.439 237.3 17:14:42.028 1 17:06:42.019 17:05:32.562 41.023 28.434 227.8 17:06:42.019 6 4:33.412 23.811 40.727 28.874 236.8 17:16:15.440 2 1:31.692 22.599 40.351 28.742 233.7 17:08:13.71 7 4:33.767 22.839 40.746 30.172 238.4 17:17:19:21.381 4 131.172 22.562 40.392 28.218 232.2 17:09:44.88 8 4:32.184 22.509 40.414 28.503 235.8 17:19:21.381 4 131.353 22.543 40.584 28.22 235.2 17:11:16.02 9 1:31.426 22.509 40.414 28.503 236.8 17:20:528.07 5 1:31.353 22.543 40.584 28.22 235.2 217:14:28.25 10 1:30.633 P 22.654 40.333 28.252 236.8 17:20:40.0410 7 6:16.333 <th>1</th> <th>PROAM Time 17:08:32.597</th> <th>Sector 1 17:07:20.892</th> <th>Sector 2 42.075</th> <th>29.630</th> <th>T. Spd 225.4</th> <th>Olimp Racing Elapsed 17:08:32.597</th> <th>26 27</th> <th>1:32.713 1:40.174 F</th> <th>22.907 24.264 Axel Blom</th> <th>41.117</th> <th>28.689 34.850</th> <th>233.2 232.7</th> <th>17:46:30.865 17:48:11.039 MG GT3 2023</th>	1	PROAM Time 17:08:32.597	Sector 1 17:07:20.892	Sector 2 42.075	29.630	T. Spd 225.4	Olimp Racing Elapsed 17:08:32.597	26 27	1:32.713 1:40.174 F	22.907 24.264 Axel Blom	41.117	28.689 34.850	233.2 232.7	17:46:30.865 17:48:11.039 MG GT3 2023
6	1 2	Time 17:08:32.597 1:32.189	Sector 1 17:07:20.892 22.984	Sector 2 42.075 40.692	29.630 28.513	T. Spd 225.4 233.2	Olimp Racing Elapsed 17:08:32.597 17:10:04.786	26 27	1:32.713 1:40.174 F	22.907 24.264 Axel Blom	41.117 41.060	28.689 34.850 Merc	233.2 232.7	17:46:30.865 17:48:11.039
7 4:33.767 22.839 40.746 30.172 238.4 17:17:49.197 3 4:31.146 22.579 40.354 28.213 235.2 17:09:44.88 8 4:32.184 22.755 41.126 28.303 235.8 17:19:21.381 4 1:31.172 22.562 40.392 28.218 234.7 17:11:16.02 9 1:31.426 22.509 40.414 28.503 236.8 17:20:52.807 5 1:31.353 22.543 40.584 28.226 235.2 17:12:47.38 10 1:30.970 22.385 40.333 28.252 236.8 17:22:23.777 6 1:40.876 P 22.473 40.730 37.673 235.2 17:14:28.25 11 1:36.633 P 22.654 40.356 33.623 236.3 17:24:00.410 7 6:16.333 5:07.256 40.853 28.224 227.8 17:20:44.58 12 248.826 P 1:33.086 42.263 33.477 230.2 17:31:50.667 9 1:30.535 22.462	1 2 3	PROAM Time 17:08:32.597 1:32.189 1:31.063	Sector 1 17:07:20.892 22.984 22.599	Sector 2 42.075 40.692 40.253	29.630 28.513 28.211	T. Spd 225.4 233.2 235.2	Olimp Racing Elapsed 17:08:32.597 17:10:04.786 17:11:35.849	26 27 911	1:32.713 1:40.174 F	22.907 24.264 Axel Blom Steve Jans	41.117 41.060	28.689 34.850 Merc	233.2 232.7 redes Al	17:46:30.865 17:48:11.039 MG GT3 2023 GetSpeed
8 4:32:184 22.755 41.126 28.303 235.8 17:19:21.381 4 1:31.172 22.562 40.392 28.218 234.7 17:11:16.00 9 1:31.426 22.509 40.414 28.503 236.8 17:20:52.807 5 1:31.353 22.543 40.584 28.226 235.2 17:12:47.38 10 1:30.970 22.385 40.333 28.252 236.8 17:22:23.777 6 1:40.876 P 22.473 40.730 37.673 235.2 17:14:28.25 11 1:36.633 P 22.654 40.356 33.623 236.3 17:24:00.410 7 6:16.333 5:07.256 40.853 28.224 227.8 17:20:44.53 12 248.826 P 1:33.086 42.263 33.477 232.7 17:26:49.236 8 1:30.743 22.562 40.142 28.039 232.2 17:22:15.33 13 3:30.533 2:20.484 40.909 29.140 230.2 17:30:15.6607 9 1:30.535 22	1 2 3 4	PROAM Time 17:08:32.597 1:32.189 1:31.063 1:31.461	Sector 1 17:07:20.892 22.984 22.599 22.655	Sector 2 42.075 40.692 40.253 40.621	29.630 28.513 28.211 28.185	T. Spd 225.4 233.2 235.2 236.8	Olimp Racing Elapsed 17:08:32.597 17:10:04.786 17:11:35.849 17:13:07.310	26 27 911 Lap D	1:32.713 1:40.174 F PROAM Time	22.907 24.264 Axel Blom Steve Jans Sector 1	41.117 41.060 Sector 2	28.689 34.850 Merco	233.2 232.7 redes Al	17:46:30.865 17:48:11.039 MG GT3 2023 GetSpeed Elapsed
9 1:31,426 22.509 40.414 28.503 236.8 17:20:52.807 5 1:31.353 22.543 40.584 28.226 235.2 17:12:47.38 10 1:30.970 22.385 40.333 28.252 236.8 17:22:23.777 6 1:40.876 P 22.473 40.730 37.673 235.2 17:14:28.25 11 1:36.633 P 22.654 40.356 33.623 236.3 17:24:00.410 7 6:16.333 5:07.256 40.853 28.224 227.8 17:20:44.58 12 2:48.826 P 1:33.086 42.263 33.477 232.7 17:26:49.236 8 1:30.743 22.562 40.142 28.039 232.2 17:22:15.33 13 3:30.533 2:20.484 40.909 29.140 230.2 17:30:19.769 9 1:30.535 22.462 40.087 27:986 233.7 17:23:45.86 14 1:30.898 22.611 40.184 28.103 235.2 17:31:50.667 10 1:30.398 22.393 39.991 28.014 234.2 17:25:16.26 15 1:30.532 22.459 40.174 27.899 237.3 17:33:21.199 11 4:31.417 22.466 40.020 28.631 235.2 17:26:47.38 16 1:30.756 22.384 40.336 28.036 236.3 17:34:51.955 12 1:30.847 22.441 40.195 28.211 234.7 17:28:18.23 17 1:30.278 22.467 40.187 27.624 236.3 17:36:22.233 13 1:39.738 P 22.580 41.434 35.724 234.2 17:29:57.96 18 1:30.429 22.397 40.161 27.871 236.3 17:37:52.662 14 4:42.785 3:24.826 46.880 31.079 166.6 17:34:40.75 19 1:39.161 P 22.556 41.993 34.612 235.8 17:39:31.823 15 1:30.914 22.552 40.244 28.118 232.7 17:36:11.66 20 1:52.513 P 38.171 40.779 33.563 233.2 17:41:24.336 16 1:30.536 22.447 40.056 28.033 235.2 17:37:42.20 21 3:17.444 P 1:56.980 42.699 37.765 207.6 17:44:41.780 17 1:36.852 22.403 40.150 34.299 235.8 17:39:31.62 20 1:52.513 P 38.171 40.779 33.563 233.2 17:41:24.336 16 1:30.536 22.447 40.056 28.033 235.2 17:37:42.20 21 3:17.444 P 1:56.980 42.699 37.765 207.6 17:44:41.780 17 1:36.852 22.403 40.150 34.299 235.8 17:39:19.05 18 1:30.488 22.431 40.135 27.922 235.2 17:40:49.54 19 4:30.226 22.318 39.983 27.924 235.2 17:40:49.54 19 4:30.226 22.318 39.983 27.924 235.2 17:40:49.54 19 4:30.226 22.318 39.983 27.924 235.2 17:40:49.54 20 1:52.513 P 38.171 40.779 33.563 233.2 17:41:24.336 16 1:30.536 22.447 40.056 28.033 235.2 17:40:49.54 19 4:30.226 22.318 39.983 27.924 235.2 17:40:49.54 19 4:30.226 22.318 39.983 27.924 235.2 17:40:49.54	1 2 3 4 5	PROAM Time 17:08:32.597 1:32.189 1:31.063 1:31.461 1:34.718	Sector 1 17:07:20.892 22.984 22.599 22.655 22.589	Sector 2 42.075 40.692 40.253 40.621 40.690	29.630 28.513 28.211 28.185 31.439	T. Spd 225.4 233.2 235.2 236.8 237.3	Olimp Racing Elapsed 17:08:32.597 17:10:04.786 17:11:35.849 17:13:07.310 17:14:42.028	26 27 911 Lap D	1:32.713 1:40.174 F PROAM Time 17:06:42.019	22.907 24.264 Axel Blom Steve Jans Sector 1 17:05:32.562	41.117 41.060 Sector 2 41.023	28.689 34.850 Merco Sector 3 28.434	233.2 232.7 redes Al T. Spd 227.8	17:46:30.865 17:48:11.039 MG GT3 2023 GetSpeed Elapsed 17:06:42.019
10	1 2 3 4 5 6	PROAM Time 17:08:32.597 1:32.189 1:31.063 1:31.461 1:34.718 1:33.412	Sector 1 17:07:20.892 22.984 22.599 22.655 22.589 23.811	Sector 2 42.075 40.692 40.253 40.621 40.690 40.727	29.630 28.513 28.211 28.185 31.439 28.874	T. Spd 225.4 233.2 235.2 236.8 237.3 236.8	Olimp Racing Elapsed 17:08:32.597 17:10:04.786 17:11:35.849 17:13:07.310 17:14:42.028 17:16:15.440	26 27 911 Lap D 1 2	1:32.713 1:40.174 F PROAM Time 17:06:42.019 1:31.692	22.907 24.264 Axel Blom Steve Jans Sector 1 17:05:32.562 22.599	41.117 41.060 Sector 2 41.023 40.351	28.689 34.850 Merco Sector 3 28.434 28.742	233.2 232.7 redes Al T. Spd 227.8 233.7	17:46:30.865 17:48:11.039 MG GT3 2023 GetSpeed Elapsed 17:06:42.019 17:08:13.711
11 1:36.633 P 22.654 40.356 33.623 236.3 17:24:00.410 7 6:16.333 5:07.256 40.853 28.224 227.8 17:20:44.556 12 2:48.826 P 1:33.086 42.263 33.477 232.7 17:26:49.236 8 1:30.743 22.562 40.142 28.039 232.2 17:22:15.33 3:30.533 2:20.484 40.909 29.140 230.2 17:30:19.769 9 1:30.535 22.462 40.087 27.986 233.7 17:23:45.86 14 1:30.898 22.611 40.184 28.103 235.2 17:31:50.667 10 1:30.398 22.393 39.991 28.014 234.2 17:25:16.26 15 1:30.532 22.459 40.174 27.899 237.3 17:33:21.199 11 4:31.417 22.466 40.020 28.631 235.2 17:26:47.38 16 1:30.276 22.484 40.336 28.036 236.3 17:34:51.955 12 1:30.847 22.441 40.195 28.211 234.7 17:28:18.23 17 1:30.278 22.467 40.187 27.624 236.3 17:36:22.233 13 1:39.738 P 22.580 41.434 35.724 234.2 17:29:57.96 18 1:30.429 22.397 40.161 27.871 236.3 17:37:52.662 14 4:42.785 3:24.826 46.880 31.079 16.66 17:34:40.75 19 1:39.161 P 22.556 41.993 34.612 235.8 17:39:31.823 15 1:30.914 22.552 40.244 28.118 232.7 17:36:11.66 20 1:52.513 P 38.171 40.779 33.563 233.2 17:41:24.336 16 1:30.536 22.447 40.056 28.033 235.2 17:37:42.20 1:52.513 P 38.171 40.779 33.563 233.2 17:41:24.336 16 1:30.536 22.447 40.056 28.033 235.2 17:37:42.20 18 1:30.488 22.431 40.135 27.922 235.2 17:40:49.54 19 1:30.226 22.318 39.983 27.924 235.2 17:40:49.54 19 1:30.226 22.318 39.983 27.924 235.2 17:40:49.54 19 1:30.226 22.318 39.983 27.924 235.2 17:42:19.76 20 1:37.804 22.457 42.504 32.843 235.8 17:43:57.57.57	1 2 3 4 5 6 7	PROAM Time 17:08:32.597 1:32.189 1:31.063 1:31.461 1:34.718 1:33.412 1:33.757	Sector 1 17:07:20.892 22.984 22.599 22.655 22.589 23.811 22.839	Sector 2 42.075 40.692 40.253 40.621 40.690 40.727 40.746	29.630 28.513 28.211 28.185 31.439 28.874 30.172	T. Spd 225.4 233.2 235.2 236.8 237.3 236.8 238.4	Olimp Racing Elapsed 17:08:32.597 17:10:04.786 17:11:35.849 17:13:07.310 17:14:42.028 17:16:15.440 17:17:49.197	26 27 911 Lap D 1 2	1:32.713 1:40.174 F PROAM Time 17:06:42.019 1:31.692 1:31.146	22.907 24.264 Axel Blom Steve Jans Sector 1 17:05:32.562 22.599 22.579	41.117 41.060 Sector 2 41.023 40.351 40.354	28.689 34.850 Merc Sector 3 28.434 28.742 28.213	233.2 232.7 redes Al T. Spd 227.8 233.7 235.2	17:46:30.865 17:48:11.039 MG GT3 2023 GetSpeed Elapsed 17:06:42.019 17:08:13.711 17:09:44.857
12 2:48.826 P 1:33.086 42.263 33.477 232.7 17:26:49.236 8 1:30.743 22.562 40.142 28.039 232.2 17:22:15.33 13 3:30.533 2:20.484 40.909 29.140 230.2 17:30:19.769 9 1:30.535 22.462 40.087 27.986 233.7 17:23:45.86 14 1:30.898 22.611 40.184 28.103 235.2 17:31:50.667 10 1:30.398 22.393 39.991 28.014 234.2 17:25:16.26 15 1:30.532 22.459 40.174 27.899 237.3 17:33:21.199 11 4:31.417 22.466 40.020 28.631 235.2 17:26:47.36 16 4:30.766 22.384 40.336 28.036 236.3 17:34:51.955 12 1:30.847 22.441 40.195 28.211 234.7 17:28:18.23 17 4:30.278 22.467 40.187 27.624 236.3 17:36:22.233 13 1:39.738 P 22.580 41.434 35.724 234.2 17:29:57.96 18 4:30.429 22.397 40.161 27.871 236.3 17:37:52.662 14 4:42.785 3:24.826 46.880 31.079 166.6 17:34:40.75 19 1:39.161 P 22.556 41.993 34.612 235.8 17:39:31.823 15 1:30.914 22.552 40.244 28.118 232.7 17:36:11.66 20 1:52.513 P 38.171 40.779 33.563 233.2 17:41:24.336 16 1:30.536 22.447 40.056 28.033 235.2 17:37:42.26 21 3:17.444 P 1:56.980 42.699 37.765 207.6 17:44:41.780 17 1:36.852 22.403 40.150 34.299 235.8 17:39:19.05 18 1:30.488 22.431 40.135 27.922 235.2 17:40:49.54 19 1:30.848 22.431 40.135 27.922 235.2 17:40:49.54 19 1:30.848 22.431 40.135 27.922 235.2 17:40:49.54 20 1:37.804 22.457 42.504 32.843 235.8 17:43:57.57	1 2 3 4 5 6 7	PROAM Time 17:08:32.597 1:32.189 1:31.063 4:31.461 1:34.718 1:33.412 1:33.757 1:32.184	Sector 1 17:07:20.892 22.984 22.599 22.655 22.589 23.811 22.839 22.755	Sector 2 42.075 40.692 40.253 40.621 40.690 40.727 40.746 41.126	29.630 28.513 28.211 28.185 31.439 28.874 30.172 28.303	T. Spd 225.4 233.2 235.2 236.8 237.3 236.8 238.4 235.8	Olimp Racing Elapsed 17:08:32.597 17:10:04.786 17:11:35.849 17:13:07.310 17:14:42.028 17:16:15.440 17:17:49.197 17:19:21.381	26 27 911 Lap D 1 2 3 4	1:32.713 1:40.174 F PROAM Time 17:06:42.019 1:31.692 1:31.146 1:31.172	22.907 24.264 Axel Blom Steve Jans Sector 1 17:05:32.562 22.599 22.579 22.562	41.117 41.060 Sector 2 41.023 40.351 40.354 40.392	28.689 34.850 Merc Sector 3 28.434 28.742 28.213 28.218	233.2 232.7 redes Al 227.8 233.7 235.2 234.7	17:46:30.865 17:48:11.039 MG GT3 2023 GetSpeed Elapsed 17:06:42.019 17:08:13.711 17:09:44.857 17:11:16.029
13 3:30.533 2:20.484 40.909 29.140 230.2 17:30:19.769 9 1:30.535 22.462 40.087 27.986 233.7 17:23:45.86 14 1:30.898 22.611 40.184 28.103 235.2 17:31:50.667 10 1:30.398 22.393 39.991 28.014 234.2 17:25:16.26 15 1:30.532 22.459 40.174 27.899 237.3 17:33:21.199 11 4:31.117 22.466 40.020 28.631 235.2 17:26:47.38 16 1:30.766 22.384 40.336 28.036 236.3 17:34:51.955 12 1:30.847 22.441 40.195 28.211 234.7 17:28:18.23 17 1:30.276 22.467 40.187 27.624 236.3 17:36:22.233 13 1:39.738 P 22.580 41.434 35.724 234.2 17:29:57.96 18 1:30.429 22.397 40.161 27.871 236.3 17:37:52.662 14 4:42.785 3:24.826 46.880 31.079 166.6 17:34:40.75 19 1:39.161 P 22.556 41.993 34.612 235.8 17:39:31.823 15 1:30.914 22.552 40.244 28.118 232.7 17:36:11.66 20 1:52.513 P 38.171 40.779 33.563 233.2 17:41:24.336 16 1:30.536 22.447 40.056 28.033 235.2 17:37:42.20 21 3:17.444 P 1:56.980 42.699 37.765 207.6 17:44:41.780 17 1:36.852 22.403 40.150 34.299 235.8 17:39:19.05 18 1:30.488 22.431 40.135 27.922 235.2 17:40:49.54 19 1:30.226 22.318 39.983 27.924 235.2 17:40:49.54 20 1:37.804 22.457 42.504 32.843 235.8 17:43:57.57	1 2 3 4 5 6 7 8	PROAM Time 17:08:32.597 1:32.189 1:31.063 1:31.461 1:34.718 1:33.412 1:33.757 1:32.184 1:31.426	Sector 1 17:07:20.892 22.984 22.599 22.655 22.589 23.811 22.839 22.755 22.509	Sector 2 42.075 40.692 40.253 40.621 40.690 40.727 40.746 41.126 40.414	29.630 28.513 28.211 28.185 31.439 28.874 30.172 28.303 28.503	T. Spd 225.4 233.2 235.2 236.8 237.3 236.8 238.4 235.8 236.8	Olimp Racing Elapsed 17:08:32.597 17:10:04.786 17:11:35.849 17:13:07.310 17:14:42.028 17:16:15.440 17:17:49.197 17:19:21.381 17:20:52.807	26 27 911 1 2 3 4 5	1:32.713 1:40.174 F PROAM Time 17:06:42.019 1:31.692 1:31.172 1:31.353	22.907 24.264 Axel Blom Steve Jans Sector 1 17:05:32.562 22.599 22.579 22.562 22.543	41.117 41.060 Sector 2 41.023 40.351 40.354 40.392 40.584	28.689 34.850 Merco Sector 3 28.434 28.742 28.213 28.218 28.226	233.2 232.7 redes Al 227.8 233.7 235.2 234.7 235.2	17:46:30.865 17:48:11.039 MG GT3 2023 GetSpeed 17:06:42.019 17:08:13.711 17:09:44.857 17:11:16.029 17:12:47.382
14 1:30.898 22.611 40.184 28.103 235.2 17:31:50.667 10 1:30.398 22.393 39.991 28.014 234.2 17:25:16.26 15 1:30.532 22.459 40.174 27.899 237.3 17:33:21.199 11 4:31.117 22.466 40.020 28.631 235.2 17:26:47.38 16 4:30.756 22.384 40.336 28.036 236.3 17:34:51.955 12 1:30.847 22.441 40.195 28.211 234.7 17:28:18.23 17 4:30.278 22.467 40.187 27.624 236.3 17:36:22.233 13 1:39.738 P 22.580 41.434 35.724 234.2 17:29:57.96 18 4:30.429 22.397 40.161 27.871 236.3 17:37:52.662 14 4:42.785 3:24.826 46.880 31.079 166.6 17:34:40.75 19 1:39.161 P 22.556 41.993 34.612 235.8 17:39:31.823 15 1:30.914 22.552 40.244 28.118 232.7 17:36:11.66 <t< td=""><td>1 2 3 4 5 6 7 8 9</td><td>PROAM Time 17:08:32.597 1:32.189 1:31.063 1:31.461 1:34.718 1:33.412 1:33.757 1:32.184 1:31.426 1:30.970</td><td>Sector 1 17:07:20.892 22.984 22.599 22.655 22.589 23.811 22.839 22.755 22.509 22.385</td><td>Sector 2 42.075 40.692 40.253 40.621 40.690 40.727 40.746 41.126 40.414 40.333</td><td>29.630 28.513 28.211 28.185 31.439 28.874 30.172 28.303 28.503 28.252</td><td>T. Spd 225.4 233.2 235.2 236.8 237.3 236.8 238.4 235.8 236.8</td><td>Olimp Racing Elapsed 17:08:32.597 17:10:04.786 17:11:35.849 17:13:07.310 17:14:42.028 17:16:15.440 17:17:49.197 17:19:21.381 17:20:52.807 17:22:23.777</td><td>26 27 911 1 2 3 4 5 6</td><td>1:32.713 1:40.174 F PROAM Time 17:06:42.019 1:31.692 4:31.146 1:31.172 1:31.353 1:40.876 F</td><td>22.907 24.264 Axel Blom Steve Jans Sector 1 17:05:32.562 22.599 22.579 22.562 22.543 22.473</td><td>41.117 41.060 Sector 2 41.023 40.351 40.354 40.392 40.584 40.730</td><td>28.689 34.850 Merco Sector 3 28.434 28.742 28.213 28.218 28.226 37.673</td><td>233.2 232.7 tedes Al 227.8 233.7 235.2 234.7 235.2 235.2</td><td>17:46:30.865 17:48:11.039 MG GT3 2023 GetSpeed Elapsed 17:06:42.019 17:08:13.711 17:09:44.857 17:11:16.029 17:12:47.382 17:14:28.258</td></t<>	1 2 3 4 5 6 7 8 9	PROAM Time 17:08:32.597 1:32.189 1:31.063 1:31.461 1:34.718 1:33.412 1:33.757 1:32.184 1:31.426 1:30.970	Sector 1 17:07:20.892 22.984 22.599 22.655 22.589 23.811 22.839 22.755 22.509 22.385	Sector 2 42.075 40.692 40.253 40.621 40.690 40.727 40.746 41.126 40.414 40.333	29.630 28.513 28.211 28.185 31.439 28.874 30.172 28.303 28.503 28.252	T. Spd 225.4 233.2 235.2 236.8 237.3 236.8 238.4 235.8 236.8	Olimp Racing Elapsed 17:08:32.597 17:10:04.786 17:11:35.849 17:13:07.310 17:14:42.028 17:16:15.440 17:17:49.197 17:19:21.381 17:20:52.807 17:22:23.777	26 27 911 1 2 3 4 5 6	1:32.713 1:40.174 F PROAM Time 17:06:42.019 1:31.692 4:31.146 1:31.172 1:31.353 1:40.876 F	22.907 24.264 Axel Blom Steve Jans Sector 1 17:05:32.562 22.599 22.579 22.562 22.543 22.473	41.117 41.060 Sector 2 41.023 40.351 40.354 40.392 40.584 40.730	28.689 34.850 Merco Sector 3 28.434 28.742 28.213 28.218 28.226 37.673	233.2 232.7 tedes Al 227.8 233.7 235.2 234.7 235.2 235.2	17:46:30.865 17:48:11.039 MG GT3 2023 GetSpeed Elapsed 17:06:42.019 17:08:13.711 17:09:44.857 17:11:16.029 17:12:47.382 17:14:28.258
15 1:30.532 22.459 40.174 27.899 237.3 17:33:21.199 11 4:31.147 22.466 40.020 28.631 235.2 17:26:47.38 16 4:30.756 22.384 40.336 28.036 236.3 17:34:51.955 12 1:30.847 22.441 40.195 28.211 234.7 17:28:18.23 17 4:30.278 22.467 40.187 27.624 236.3 17:36:22.233 13 1:39.738 P 22.580 41.434 35.724 234.2 17:29:57.96 18 4:30.429 22.397 40.161 27.871 236.3 17:37:52.662 14 4:42.785 3:24.826 46.880 31.079 166.6 17:34:40.75 19 1:39.161 P 22.556 41.993 34.612 235.8 17:39:31.823 15 1:30.914 22.552 40.244 28.118 232.7 17:36:11.66 20 1:52.513 P 38.171 40.779 33.563 233.2 17:41:24.336 16 1:30.536 22.447 40.056 28.033 235.2 17:37:42.20 21 <	1 2 3 4 5 6 7 8 9	PROAM Time 17:08:32.597 1:32.189 1:31.063 1:31.461 1:34.718 1:33.412 1:33.757 1:32.184 1:31.426 1:30.970 1:36.633 P	Sector 1 17:07:20.892 22.984 22.599 22.655 22.589 23.811 22.839 22.755 22.509 22.385 22.654	Sector 2 42.075 40.692 40.253 40.621 40.690 40.727 40.746 41.126 40.414 40.333 40.356	29.630 28.513 28.211 28.185 31.439 28.874 30.172 28.303 28.503 28.252 33.623	T. Spd 225.4 233.2 235.2 236.8 237.3 236.8 238.4 235.8 236.8 236.8 236.8	Olimp Racing Elapsed 17:08:32.597 17:10:04.786 17:11:35.849 17:13:07.310 17:14:42.028 17:16:15.440 17:17:49.197 17:19:21.381 17:20:52.807 17:22:23.777 17:24:00.410	26 27 911 1 2 3 4 5 6 7	1:32.713 1:40.174 F PROAM Time 17:06:42.019 1:31.692 1:31.172 1:31.353 1:40.876 F 6:16.333	22.907 24.264 Axel Blom Steve Jans Sector 1 17:05:32.562 22.599 22.579 22.562 22.543 2 22.473 5:07.256	41.117 41.060 Sector 2 41.023 40.351 40.354 40.392 40.584 40.730 40.853	28.689 34.850 Merc Sector 3 28.434 28.742 28.213 28.218 28.226 37.673 28.224	233.2 232.7 redes Al 227.8 233.7 235.2 234.7 235.2 235.2 227.8	17:46:30.865 17:48:11.039 MG GT3 2023 GetSpeed 17:06:42.019 17:08:13.711 17:09:44.857 17:11:16.029 17:12:47.382 17:14:28.258 17:20:44.591
16 4:30.766 22.384 40.336 28.036 236.3 17:34:51.955 12 1:30.847 22.441 40.195 28.211 234.7 17:28:18.23 17 4:30.278 22.467 40.187 27.624 236.3 17:36:22.233 13 1:39.738 P 22.580 41.434 35.724 234.2 17:29:57.96 18 4:30.429 22.397 40.161 27.871 236.3 17:37:52.662 14 4:42.785 3:24.826 46.880 31.079 166.6 17:34:40.75 19 1:39.161 P 22.556 41.993 34.612 235.8 17:39:31.823 15 1:30.914 22.552 40.244 28.118 232.7 17:36:11.66 20 1:52.513 P 38.171 40.779 33.563 233.2 17:41:24.336 16 1:30.536 22.447 40.056 28.033 235.2 17:37:42.20 21 3:17.444 P 1:56.980 42.699 37.765 207.6 17:44:41.780 17 1:36.852 22.403 40.150 34.299 235.2 17:40:49.54 19	1 2 3 4 5 6 7 8 9 10 11	PROAM Time 17:08:32.597 1:32.189 1:31.063 1:31.461 1:34.718 1:33.412 1:33.757 1:32.184 1:31.426 1:30.970 1:36.633 P 2:48.826 P	Sector 1 17:07:20.892 22.984 22.599 22.655 22.589 23.811 22.839 22.755 22.509 22.385 22.654 1:33.086	\$\text{Sector 2}\$ 42.075 40.692 40.253 40.621 40.690 40.727 40.746 41.126 40.414 40.333 40.356 42.263	29.630 28.513 28.211 28.185 31.439 28.874 30.172 28.303 28.503 28.252 33.623 33.477	T. Spd 225.4 233.2 235.2 236.8 237.3 236.8 238.4 235.8 236.8 236.8 236.3 232.7	Olimp Racing Elapsed 17:08:32.597 17:10:04.786 17:11:35.849 17:13:07.310 17:14:42.028 17:16:15.440 17:17:49.197 17:19:21.381 17:20:52.807 17:22:23.777 17:24:00.410 17:26:49.236	26 27 911 1 2 3 4 5 6 7	1:32.713 1:40.174 F PROAM Time 17:06:42.019 1:31.692 1:31.172 1:31.353 1:40.876 F 6:16.333 1:30.743	22.907 24.264 Axel Blom Steve Jans Sector 1 17:05:32.562 22.599 22.579 22.562 22.543 5:07.256 22.562	41.117 41.060 Sector 2 41.023 40.351 40.354 40.392 40.584 40.730 40.853 40.142	28.689 34.850 Merc Sector 3 28.434 28.742 28.213 28.218 28.226 37.673 28.224 28.039	233.2 232.7 redes Al 227.8 233.7 235.2 234.7 235.2 235.2 227.8 232.2	17:46:30.865 17:48:11.039 MG GT3 2023 GetSpeed Elapsed 17:06:42.019 17:08:13.711 17:09:44.857 17:11:16.029 17:12:47.382 17:14:28.258 17:20:44.591 17:22:15.334
17 4:30.278 22.467 40.187 27.624 236.3 17:36:22.233 13 1:39.738 P 22.580 41.434 35.724 234.2 17:29:57.96 18 4:30.429 22.397 40.161 27.871 236.3 17:37:52.662 14 4:42.785 3:24.826 46.880 31.079 166.6 17:34:40.75 19 1:39.161 P 22.556 41.993 34.612 235.8 17:39:31.823 15 1:30.914 22.552 40.244 28.118 232.7 17:36:11.66 20 1:52.513 P 38.171 40.779 33.563 233.2 17:41:24.336 16 1:30.536 22.447 40.056 28.033 235.2 17:37:42.20 21 3:17.444 P 1:56.980 42.699 37.765 207.6 17:44:41.780 17 1:36.852 22.403 40.150 34.299 235.2 17:40:49.54 19 4:30.226 22.318 39.983 27.924 235.2 17:42:19.76 20 1:37.804 22.457 42.504 32.843 235.8 17:43:57.57 <	1 2 3 4 5 6 7 8 9 10 11 12	PROAM Time 17:08:32.597 1:32.189 1:31.063 1:31.461 1:34.718 1:33.412 1:33.757 1:32.184 1:31.426 1:30.970 1:36.633 P 2:48.826 P 3:30.533	Sector 1 17:07:20.892 22.984 22.599 22.655 22.589 23.811 22.839 22.755 22.509 22.385 22.654 1:33.086 2:20.484	\$\text{Sector 2}\$ 42.075 40.692 40.253 40.621 40.690 40.727 40.746 41.126 40.414 40.333 40.356 42.263 40.909	29.630 28.513 28.211 28.185 31.439 28.874 30.172 28.303 28.503 28.252 33.623 33.477 29.140	T. Spd 225.4 233.2 235.2 236.8 237.3 236.8 238.4 235.8 236.8 236.8 236.3 232.7	Olimp Racing Elapsed 17:08:32.597 17:10:04.786 17:11:35.849 17:13:07.310 17:14:42.028 17:16:15.440 17:17:49.197 17:19:21.381 17:20:52.807 17:22:23.777 17:24:00.410 17:26:49.236 17:30:19.769	26 27 911 1 2 3 4 5 6 7 8	1:32.713 1:40.174 F PROAM Time 17:06:42.019 1:31.692 1:31.146 1:31.172 1:31.353 1:40.876 F 6:16.333 1:30.743 1:30.743	22.907 24.264 Axel Blom Steve Jans Sector 1 17:05:32.562 22.579 22.562 22.543 5:07.256 22.562 22.462	41.117 41.060 Sector 2 41.023 40.351 40.354 40.392 40.584 40.730 40.853 40.142 40.087	28.689 34.850 Merc Sector 3 28.434 28.742 28.213 28.218 28.226 37.673 28.224 28.039 27.986	233.2 232.7 redes Al 227.8 233.7 235.2 234.7 235.2 235.2 227.8 232.2 233.7	17:46:30.865 17:48:11.039 MG GT3 2023 GetSpeed Elapsed 17:06:42.019 17:08:13.711 17:09:44.857 17:11:16.029 17:12:47.382 17:14:28.258 17:20:44.591 17:22:15.334 17:23:45.869
18 4:30.429 22.397 40.161 27.871 236.3 17:37:52.662 14 4:42.785 3:24.826 46.880 31.079 166.6 17:34:40.75 19 1:39.161 P 22.556 41.993 34.612 235.8 17:39:31.823 15 1:30.914 22.552 40.244 28.118 232.7 17:36:11.66 20 1:52.513 P 38.171 40.779 33.563 233.2 17:41:24.336 16 1:30.536 22.447 40.056 28.033 235.2 17:37:42.20 21 3:17.444 P 1:56.980 42.699 37.765 207.6 17:44:41.780 17 1:36.852 22.403 40.150 34.299 235.2 17:39:19.05 18 1:30.488 22.431 40.135 27.922 235.2 17:42:19.76 19 4:30.226 22.318 39.983 27.924 235.2 17:42:19.76 20 1:37.804 22.457 42.504 32.843 235.8 17:43:57.57	1 2 3 4 5 6 7 8 9 10 11 12 13	PROAM Time 17:08:32.597 1:32.189 1:31.063 1:31.461 1:34.718 1:33.412 1:33.757 1:32.184 1:31.426 1:30.970 1:36.633 P 2:48.826 P 3:30.533 1:30.898	Sector 1 17:07:20.892 22.984 22.599 22.655 22.589 23.811 22.839 22.755 22.509 22.385 22.654 1:33.086 2:20.484 22.611	\$\text{Sector 2}\$ 42.075 40.692 40.253 40.621 40.690 40.727 40.746 41.126 40.414 40.333 40.356 42.263 40.909 40.184	29.630 28.513 28.211 28.185 31.439 28.874 30.172 28.303 28.503 28.252 33.623 33.477 29.140 28.103	T. Spd 225.4 233.2 235.2 236.8 237.3 236.8 238.4 235.8 236.8 236.8 236.3 232.7 230.2 235.2	Olimp Racing Elapsed 17:08:32.597 17:10:04.786 17:11:35.849 17:13:07.310 17:14:42.028 17:16:15.440 17:17:49.197 17:20:52.807 17:22:23.777 17:24:00.410 17:26:49.236 17:30:19.769 17:31:50.667	26 27 911 1 2 3 4 5 6 7 8 9	1:32.713 1:40.174 F PROAM Time 17:06:42.019 1:31.692 1:31.172 1:31.353 1:40.876 F 6:16.333 1:30.743 1:30.535 1:30.398	22.907 24.264 Axel Blom Steve Jans Sector 1 17:05:32.562 22.579 22.562 22.543 5:07.256 22.473 5:07.256 22.462 22.393	41.117 41.060 Sector 2 41.023 40.351 40.354 40.392 40.584 40.730 40.853 40.142 40.087 39.991	28.689 34.850 Merc Sector 3 28.434 28.742 28.213 28.218 28.226 37.673 28.224 28.039 27.986 28.014	233.2 232.7 redes Al 227.8 233.7 235.2 234.7 235.2 227.8 232.2 233.7 234.2	17:46:30.865 17:48:11.039 MG GT3 2023 GetSpeed 17:06:42.019 17:08:13.711 17:09:44.857 17:11:16.029 17:12:47.382 17:14:28.258 17:20:44.591 17:22:15.334 17:23:45.869 17:25:16.267
19	1 2 3 4 5 6 7 8 9 10 11 12 13 14	Time 17:08:32.597 1:32.189 1:31.063 1:31.461 1:34.718 1:33.412 1:33.757 1:32.184 1:31.426 1:30.970 1:36.633 P 2:48.826 P 3:30.533 1:30.898 1:30.898	Sector 1 17:07:20.892 22.984 22.599 22.655 22.589 23.811 22.839 22.755 22.509 22.385 22.654 1:33.086 2:20.484 22.611 22.459	\$\text{Sector 2}\$ 42.075 40.692 40.253 40.621 40.690 40.727 40.746 41.126 40.414 40.333 40.356 42.263 40.909 40.184 40.174	29.630 28.513 28.211 28.185 31.439 28.874 30.172 28.303 28.503 28.252 33.623 33.477 29.140 28.103 27.899	T. Spd 225.4 233.2 235.2 236.8 237.3 236.8 238.4 235.8 236.8 236.8 236.3 232.7 230.2 235.2 237.3	Olimp Racing Elapsed 17:08:32.597 17:10:04.786 17:11:35.849 17:13:07.310 17:14:42.028 17:16:15.440 17:17:49.197 17:21:381 17:20:52.807 17:22:23.777 17:24:00.410 17:26:49.236 17:30:19.769 17:31:50.667 17:33:21.199	26 27 911 1 2 3 4 5 6 7 8 9 10	1:32.713 1:40.174 F PROAM Time 17:06:42.019 1:31.692 1:31.172 1:31.353 1:40.876 F 6:16.333 1:30.743 1:30.535 1:30.398 1:31.117	22.907 24.264 Axel Blom Steve Jans Sector 1 17:05:32.562 22.599 22.579 22.562 22.543 22.473 5:07.256 22.562 22.462 22.393 22.466	41.117 41.060 Sector 2 41.023 40.351 40.354 40.392 40.584 40.730 40.853 40.142 40.087 39.991 40.020	28.689 34.850 Merc Sector 3 28.434 28.742 28.213 28.218 28.226 37.673 28.224 28.039 27.986 28.014 28.631	233.2 232.7 redes Al 227.8 233.7 235.2 234.7 235.2 227.8 232.2 233.7 234.2 235.2	17:46:30.865 17:48:11.039 MG GT3 2023 GetSpeed Elapsed 17:06:42.019 17:08:13.711 17:09:44.857 17:11:16.029 17:12:47.382 17:14:28.258 17:20:44.591 17:22:15.334 17:23:45.869 17:25:16.267 17:26:47.384
20 1:52.513 P 38.171 40.779 33.563 233.2 17:41:24.336 16 1:30.536 22.447 40.056 28.033 235.2 17:37:42.20 21 3:17.444 P 1:56.980 42.699 37.765 207.6 17:44:41.780 17 1:36.852 22.403 40.150 34.299 235.8 17:39:19.05 18 1:30.488 22.431 40.135 27.922 235.2 17:40:49.54 19 4:30.225 22.318 39.983 27.924 235.2 17:42:19.76 20 1:37.804 22.457 42.504 32.843 235.8 17:43:57.57	1 2 3 4 5 6 7 8 9 10 11 12 13 14 15 16	PROAM Time 17:08:32.597 1:32.189 1:31.063 1:31.461 1:34.718 1:33.412 1:33.757 1:32.184 1:31.426 1:30.970 1:36.633 P 2:48.826 P 3:30.533 1:30.898 1:30.532 1:30.756	Sector 1 17:07:20.892 22.984 22.599 22.655 22.589 23.811 22.839 22.755 22.509 22.385 22.654 1:33.086 2:20.484 22.611 22.459 22.384	\$\text{Sector 2}\$ 42.075 40.692 40.253 40.621 40.690 40.727 40.746 41.126 40.414 40.333 40.356 42.263 40.909 40.184 40.174 40.336	29.630 28.513 28.211 28.185 31.439 28.874 30.172 28.303 28.503 28.252 33.623 33.477 29.140 28.103 27.899 28.036	T. Spd 225.4 233.2 235.2 236.8 237.3 236.8 235.8 236.8 236.8 236.8 236.3 232.7 230.2 235.2 237.3 236.3	Olimp Racing Elapsed 17:08:32.597 17:10:04.786 17:11:35.849 17:13:07.310 17:14:42.028 17:16:15.440 17:19:21.381 17:20:52.807 17:22:23.777 17:24:00.410 17:26:49.236 17:30:19.769 17:31:50.667 17:33:21.199 17:34:51.955	26 27 911 1 2 3 4 5 6 7 8 9 10 11	1:32.713 1:40.174 F PROAM Time 17:06:42.019 1:31.692 1:31.172 1:31.353 1:40.876 F 6:16.333 1:30.743 1:30.535 1:30.398 1:31.117 1:30.847	22.907 24.264 Axel Blom Steve Jans Sector 1 17:05:32.562 22.599 22.562 22.543 22.473 5:07.256 22.562 22.462 22.393 22.466 22.441	41.117 41.060 Sector 2 41.023 40.351 40.354 40.392 40.584 40.730 40.853 40.142 40.087 39.991 40.020 40.195	28.689 34.850 Merc Sector 3 28.434 28.742 28.213 28.218 28.226 37.673 28.224 28.039 27.986 28.014 28.631 28.211	233.2 232.7 redes Al 227.8 233.7 235.2 234.7 235.2 227.8 232.2 233.7 234.2 235.2 235.2	17:46:30.865 17:48:11.039 MG GT3 2023 GetSpeed Elapsed 17:06:42.019 17:08:13.711 17:09:44.857 17:11:16.029 17:12:47.382 17:14:28.258 17:20:44.591 17:22:15.334 17:23:45.869 17:25:16.267 17:26:47.384 17:28:18.231
21 3:17.444 P 1:56.980 42.699 37.765 207.6 17:44:41.780 17 1:36.852 22.403 40.150 34.299 235.8 17:39:19.05 18 1:30.488 22.431 40.135 27.922 235.2 17:40:49.54 19 1:30.225 22.318 39.983 27.924 235.2 17:42:19.76 20 1:37.804 22.457 42.504 32.843 235.8 17:43:57.57	1 2 3 4 5 6 7 8 9 10 11 12 13 14 15 16 17	PROAM Time 17:08:32.597 1:32.189 1:31.063 1:31.461 1:34.718 1:33.412 1:33.757 1:32.184 1:31.426 1:30.970 1:36.633 P 2:48.826 P 3:30.533 1:30.898 1:30.532 1:30.756 1:30.756	Sector 1 17:07:20.892 22.984 22.599 22.655 22.589 23.811 22.839 22.755 22.509 22.385 22.654 1:33.086 2:20.484 22.611 22.459 22.384 22.467	\$\text{Sector 2}\$ 42.075 40.692 40.253 40.621 40.690 40.727 40.746 41.126 40.414 40.333 40.356 42.263 40.909 40.184 40.174 40.336 40.187	29.630 28.513 28.211 28.185 31.439 28.874 30.172 28.303 28.503 28.252 33.623 33.477 29.140 28.103 27.899 28.036 27.624	T. Spd 225.4 233.2 235.2 236.8 237.3 236.8 236.8 236.8 236.8 236.3 232.7 230.2 235.2 237.3 236.3 236.3	Olimp Racing Elapsed 17:08:32.597 17:10:04.786 17:11:35.849 17:13:07.310 17:14:42.028 17:16:15.440 17:17:49.197 17:20:52.807 17:22:23.777 17:24:00.410 17:26:49.236 17:30:19.769 17:31:50.667 17:33:21.199 17:36:22.233	26 27 911 1 2 3 4 5 6 7 8 9 10 11 12 13	1:32.713 1:40.174 F PROAM Time 17:06:42.019 1:31.692 1:31.172 1:31.353 1:40.876 F 6:16.333 1:30.743 1:30.535 1:30.398 1:31.117 1:30.847 1:39.738 F	22.907 24.264 Axel Blom Steve Jans Sector 1 17:05:32.562 22.599 22.579 22.562 22.543 5:07.256 22.462 22.462 22.393 22.466 22.441 22.580	41.117 41.060 Sector 2 41.023 40.351 40.354 40.392 40.584 40.730 40.853 40.142 40.087 39.991 40.020 40.195 41.434	28.689 34.850 Merc Sector 3 28.434 28.742 28.213 28.218 28.226 37.673 28.224 28.039 27.986 28.014 28.631 28.211 35.724	233.2 232.7 redes Al 227.8 233.7 235.2 234.7 235.2 227.8 232.2 233.7 234.2 235.2 234.7 234.2	17:46:30.865 17:48:11.039 MG GT3 2023 GetSpeed Elapsed 17:06:42.019 17:08:13.711 17:09:44.857 17:11:16.029 17:12:47.382 17:14:28.258 17:20:44.591 17:22:15.334 17:23:45.869 17:25:16.267 17:26:47.384 17:28:18.231 17:29:57.969
18 1:30.488 22.431 40.135 27.922 235.2 17:40:49.54 19 1:30.225 22.318 39.983 27.924 235.2 17:42:19.76 20 1:37.804 22.457 42.504 32.843 235.8 17:43:57.57	1 2 3 4 5 6 7 8 9 10 11 12 13 14 15 16 17	PROAM Time 17:08:32.597 1:32.189 1:31.063 1:31.461 1:34.718 1:33.412 1:33.757 1:32.184 1:31.426 1:30.970 1:36.633 P 2:48.826 P 3:30.533 1:30.898 1:30.532 1:30.756 1:30.278 1:30.429	Sector 1 17:07:20.892 22.984 22.599 22.655 22.589 23.811 22.839 22.755 22.509 22.385 22.654 1:33.086 2:20.484 22.611 22.459 22.384 22.467 22.397	\$\text{Sector 2}\$ 42.075 40.692 40.253 40.621 40.690 40.727 40.746 41.126 40.414 40.333 40.356 42.263 40.909 40.184 40.174 40.336 40.187 40.161	29.630 28.513 28.211 28.185 31.439 28.874 30.172 28.303 28.503 28.252 33.623 33.477 29.140 28.103 27.899 28.036 27.624 27.871	T. Spd 225.4 233.2 235.2 236.8 237.3 236.8 236.8 236.8 236.8 236.3 232.7 230.2 235.2 237.3 236.3 236.3 236.3	Olimp Racing Elapsed 17:08:32.597 17:10:04.786 17:11:35.849 17:13:07.310 17:14:42.028 17:16:15.440 17:17:49.197 17:20:52.807 17:22:23.777 17:24:00.410 17:26:49.236 17:30:19.769 17:31:50.667 17:34:51.955 17:36:22.233 17:37:52.662	26 27 911 Lap D 1 2 3 4 5 6 7 8 9 10 11 12 13 14	1:32.713 1:40.174 F PROAM Time 17:06:42.019 1:31.692 1:31.172 1:31.353 1:40.876 F 6:16.333 1:30.743 1:30.535 1:30.398 1:31.117 1:30.847 1:39.738 F 4:42.785	22.907 24.264 Axel Blom Steve Jans Sector 1 17:05:32.562 22.599 22.579 22.562 22.543 5:07.256 22.562 22.462 22.393 22.466 22.441 22.580 3:24.826	41.117 41.060 Sector 2 41.023 40.351 40.354 40.392 40.584 40.730 40.853 40.142 40.087 39.991 40.020 40.195 41.434 46.880	28.689 34.850 Merc Sector 3 28.434 28.742 28.213 28.226 37.673 28.224 28.039 27.986 28.014 28.631 28.211 35.724 31.079	233.2 232.7 redes Al 227.8 233.7 235.2 234.7 235.2 227.8 235.2 237.8 232.2 233.7 234.2 235.2 234.7 234.2	17:46:30.865 17:48:11.039 MG GT3 2023 GetSpeed Elapsed 17:06:42.019 17:08:13.711 17:09:44.857 17:11:16.029 17:12:47.382 17:14:28.258 17:20:44.591 17:22:15.334 17:23:45.869 17:25:16.267 17:26:47.384 17:28:18.231 17:29:57.969 17:34:40.754
19 4:30.225 22.318 39.983 27.924 235.2 17:42:19.76 20 1:37.804 22.457 42.504 32.843 235.8 17:43:57.57	1 2 3 4 5 6 7 8 9 10 11 12 13 14 15 16 17	PROAM Time 17:08:32.597 1:32.189 1:31.063 1:31.461 1:34.718 1:33.412 1:33.757 1:32.184 1:31.426 1:30.970 1:36.633 P 2:48.826 P 3:30.533 1:30.898 1:30.532 1:30.756 1:30.278 1:30.429 1:39.161 P	Sector 1 17:07:20.892 22.984 22.599 22.655 22.589 23.811 22.839 22.755 22.509 22.385 22.654 1:33.086 2:20.484 22.611 22.459 22.384 22.467 22.397 22.556	Sector 2 42.075 40.692 40.253 40.621 40.690 40.727 40.746 41.126 40.414 40.333 40.356 42.263 40.909 40.184 40.174 40.336 40.187 40.161 41.993	29.630 28.513 28.211 28.185 31.439 28.874 30.172 28.303 28.503 28.252 33.623 33.477 29.140 28.103 27.899 28.036 27.624 27.871 34.612	T. Spd 225.4 233.2 235.2 236.8 237.3 236.8 238.4 235.8 236.8 236.8 236.3 232.7 230.2 235.2 237.3 236.3 236.3 236.3 236.3	Olimp Racing Elapsed 17:08:32.597 17:10:04.786 17:11:35.849 17:13:07.310 17:14:42.028 17:16:15.440 17:17:49.197 17:29:23.777 17:24:00.410 17:26:49.236 17:30:19.769 17:31:50.667 17:33:21.199 17:34:51.955 17:36:22.233 17:37:52.662 17:39:31.823	26 27 911 Lap D 1 2 3 4 5 6 7 8 9 10 11 12 13 14 15	1:32.713 1:40.174 F PROAM Time 17:06:42.019 1:31.692 1:31.146 1:31.172 1:31.353 1:40.876 F 6:16.333 1:30.743 1:30.535 1:30.398 1:31.117 1:30.847 1:30.847 1:39.738 F 4:42.785 1:30.914	22.907 24.264 Axel Blom Steve Jans Sector 1 17:05:32.562 22.579 22.562 22.543 22.473 5:07.256 22.462 22.462 22.393 22.466 22.441 22.580 3:24.826 22.552	41.117 41.060 Sector 2 41.023 40.351 40.354 40.392 40.584 40.730 40.853 40.142 40.087 39.991 40.020 40.195 41.434 46.880 40.244	28.689 34.850 Merc Sector 3 28.434 28.742 28.213 28.218 28.226 37.673 28.224 28.039 27.986 28.014 28.631 28.211 35.724 31.079 28.118	233.2 232.7 redes Al 227.8 233.7 235.2 234.7 235.2 227.8 232.2 233.7 234.2 235.2 234.7 234.2 235.2	17:46:30.865 17:48:11.039 MG GT3 2023 GetSpeed Elapsed 17:06:42.019 17:08:13.711 17:09:44.857 17:11:16.029 17:12:47.382 17:14:28.258 17:20:44.591 17:22:15.334 17:23:45.869 17:25:16.267 17:26:47.384 17:28:18.231 17:29:57.969 17:34:40.754 17:36:11.668
20 1:37.804 22.457 42.504 32.843 235.8 17:43:57.57	1 2 3 4 5 6 7 8 9 10 11 12 13 14 15 16 17 18 19 20	PROAM Time 17:08:32.597 1:32.189 1:31.063 1:31.461 1:34.718 1:33.412 1:33.757 1:32.184 1:31.426 1:30.970 1:36.633 P 2:48.826 P 3:30.533 1:30.898 1:30.532 1:30.756 1:30.756 1:30.429 1:39.161 P 1:52.513 P	Sector 1 17:07:20.892 22.984 22.599 22.655 22.589 23.811 22.839 22.755 22.509 22.385 22.654 1:33.086 2:20.484 22.611 22.459 22.384 22.467 22.397 22.556 38.171	\$\text{Sector 2}\$ 42.075 40.692 40.253 40.621 40.690 40.727 40.746 41.126 40.414 40.333 40.356 42.263 40.909 40.184 40.174 40.336 40.187 40.161 41.993 40.779	29.630 28.513 28.211 28.185 31.439 28.874 30.172 28.303 28.503 28.252 33.623 33.477 29.140 28.103 27.899 28.036 27.624 27.871 34.612 33.563	T. Spd 225.4 233.2 235.2 236.8 237.3 236.8 238.4 235.8 236.8 236.3 232.7 230.2 235.2 237.3 236.3 236.3 236.3 236.3 235.8 233.2	Olimp Racing Elapsed 17:08:32.597 17:10:04.786 17:11:35.849 17:13:07.310 17:14:42.028 17:16:15.440 17:17:49.197 17:29:23.777 17:24:00.410 17:26:49.236 17:30:19.769 17:31:50.667 17:33:21.199 17:34:51.955 17:36:22.233 17:37:52.662 17:39:31.823 17:41:24.336	26 27 911 1 2 3 4 5 6 7 8 9 10 11 12 13 14 15 16	1:32.713 1:40.174 F PROAM Time 17:06:42.019 1:31.692 1:31.172 1:31.353 1:40.876 F 6:16.333 1:30.743 1:30.535 1:30.398 1:31.117 1:30.847 1:39.738 F 4:42.785 1:30.914 1:30.536	22.907 24.264 Axel Blom Steve Jans Sector 1 17:05:32.562 22.579 22.562 22.543 22.473 5:07.256 22.462 22.493 22.462 22.393 22.466 22.441 22.580 3:24.826 22.552 22.447	41.117 41.060 Sector 2 41.023 40.351 40.354 40.392 40.584 40.730 40.853 40.142 40.087 39.991 40.020 40.195 41.434 46.880 40.244 40.056	28.689 34.850 Merc Sector 3 28.434 28.742 28.213 28.218 28.226 37.673 28.224 28.039 27.986 28.014 28.631 28.211 35.724 31.079 28.118 28.033	233.2 232.7 redes Al 227.8 233.7 235.2 234.7 235.2 237.8 232.2 233.7 234.2 235.2 234.7 234.2 235.2	17:46:30.865 17:48:11.039 MG GT3 2023 GetSpeed Elapsed 17:06:42.019 17:08:13.711 17:09:44.857 17:11:16.029 17:12:47.382 17:14:28.258 17:20:44.591 17:22:15.334 17:23:45.869 17:25:16.267 17:26:47.384 17:28:18.231 17:29:57.969 17:34:40.754 17:36:11.668 17:37:42.204
	1 2 3 4 5 6 7 8 9 10 11 12 13 14 15 16 17 18 19 20	PROAM Time 17:08:32.597 1:32.189 1:31.063 1:31.461 1:34.718 1:33.412 1:33.757 1:32.184 1:31.426 1:30.970 1:36.633 P 2:48.826 P 3:30.533 1:30.898 1:30.532 1:30.756 1:30.756 1:30.429 1:39.161 P 1:52.513 P	Sector 1 17:07:20.892 22.984 22.599 22.655 22.589 23.811 22.839 22.755 22.509 22.385 22.654 1:33.086 2:20.484 22.611 22.459 22.384 22.467 22.397 22.556 38.171	\$\text{Sector 2}\$ 42.075 40.692 40.253 40.621 40.690 40.727 40.746 41.126 40.414 40.333 40.356 42.263 40.909 40.184 40.174 40.336 40.187 40.161 41.993 40.779	29.630 28.513 28.211 28.185 31.439 28.874 30.172 28.303 28.503 28.252 33.623 33.477 29.140 28.103 27.899 28.036 27.624 27.871 34.612 33.563	T. Spd 225.4 233.2 235.2 236.8 237.3 236.8 238.4 235.8 236.8 236.3 232.7 230.2 235.2 237.3 236.3 236.3 236.3 236.3 235.8 233.2	Olimp Racing Elapsed 17:08:32.597 17:10:04.786 17:11:35.849 17:13:07.310 17:14:42.028 17:16:15.440 17:17:49.197 17:29:23.777 17:24:00.410 17:26:49.236 17:30:19.769 17:31:50.667 17:33:21.199 17:34:51.955 17:36:22.233 17:37:52.662 17:39:31.823 17:41:24.336	26 27 911 1 2 3 4 5 6 7 8 9 10 11 12 13 14 15 16 17	1:32.713 1:40.174 F PROAM Time 17:06:42.019 1:31.692 1:31.172 1:31.353 1:40.876 F 6:16.333 1:30.743 1:30.535 1:30.398 1:31.117 1:30.847 1:39.738 F 4:42.785 1:30.914 1:30.536 1:30.536	22.907 24.264 Axel Blom Steve Jans Sector 1 17:05:32.562 22.579 22.562 22.543 22.473 5:07.256 22.462 22.393 22.466 22.441 22.580 3:24.826 22.552 22.447 22.403	41.117 41.060 Sector 2 41.023 40.351 40.354 40.392 40.584 40.730 40.853 40.142 40.087 39.991 40.020 40.195 41.434 46.880 40.244 40.056 40.150	28.689 34.850 Merc Sector 3 28.434 28.742 28.213 28.218 28.226 37.673 28.224 28.039 27.986 28.014 28.631 28.211 35.724 31.079 28.118 28.033 34.299	233.2 232.7 redes Al 227.8 233.7 235.2 234.7 235.2 235.2 233.7 234.2 235.2 234.7 234.2 235.2 235.2 235.2	17:46:30.865 17:48:11.039 MG GT3 2023 GetSpeed Elapsed 17:06:42.019 17:08:13.711 17:09:44.857 17:11:16.029 17:12:47.382 17:14:28.258 17:20:44.591 17:22:15.334 17:23:45.869 17:25:16.267 17:26:47.384 17:28:18.231 17:29:57.969 17:34:40.754 17:36:11.668 17:37:42.204 17:39:19.056
21 1:44.774 P 22.445 45.665 36.664 229.7 17:45:42.34	1 2 3 4 5 6 7 8 9 10 11 12 13 14 15 16 17 18 19 20	PROAM Time 17:08:32.597 1:32.189 1:31.063 1:31.461 1:34.718 1:33.412 1:33.757 1:32.184 1:31.426 1:30.970 1:36.633 P 2:48.826 P 3:30.533 1:30.898 1:30.532 1:30.756 1:30.756 1:30.429 1:39.161 P 1:52.513 P	Sector 1 17:07:20.892 22.984 22.599 22.655 22.589 23.811 22.839 22.755 22.509 22.385 22.654 1:33.086 2:20.484 22.611 22.459 22.384 22.467 22.397 22.556 38.171	\$\text{Sector 2}\$ 42.075 40.692 40.253 40.621 40.690 40.727 40.746 41.126 40.414 40.333 40.356 42.263 40.909 40.184 40.174 40.336 40.187 40.161 41.993 40.779	29.630 28.513 28.211 28.185 31.439 28.874 30.172 28.303 28.503 28.252 33.623 33.477 29.140 28.103 27.899 28.036 27.624 27.871 34.612 33.563	T. Spd 225.4 233.2 235.2 236.8 237.3 236.8 238.4 235.8 236.8 236.3 232.7 230.2 235.2 237.3 236.3 236.3 236.3 236.3 235.8 233.2	Olimp Racing Elapsed 17:08:32.597 17:10:04.786 17:11:35.849 17:13:07.310 17:14:42.028 17:16:15.440 17:17:49.197 17:29:23.777 17:24:00.410 17:26:49.236 17:30:19.769 17:31:50.667 17:33:21.199 17:34:51.955 17:36:22.233 17:37:52.662 17:39:31.823 17:41:24.336	26 27 911 1 2 3 4 5 6 7 8 9 10 11 12 13 14 15 16 17 18	1:32.713 1:40.174 F PROAM Time 17:06:42.019 1:31.692 1:31.172 1:31.353 1:40.876 F 6:16.333 1:30.743 1:30.535 1:30.398 1:31.117 1:30.847 1:39.738 F 4:42.785 1:30.914 1:30.536 1:36.852 1:30.488	22.907 24.264 Axel Blom Steve Jans Sector 1 17:05:32.562 22.599 22.579 22.562 22.543 22.473 5:07.256 22.393 22.462 22.393 22.466 22.441 22.580 3:24.826 22.552 22.403 22.447 22.403 22.431	41.117 41.060 Sector 2 41.023 40.351 40.354 40.392 40.584 40.730 40.853 40.142 40.087 39.991 40.020 40.195 41.434 46.880 40.244 40.056 40.150 40.135	28.689 34.850 Merc \$28.434 28.742 28.213 28.218 28.226 37.673 28.224 28.039 27.986 28.014 28.631 28.211 35.724 31.079 28.118 28.033 34.299 27.922	233.2 232.7 redes Al 227.8 233.7 235.2 234.7 235.2 227.8 232.2 233.7 234.2 235.2 234.7 234.2 235.2 235.2 235.2	17:46:30.865 17:48:11.039 MG GT3 2023 GetSpeed Elapsed 17:06:42.019 17:08:13.711 17:09:44.857 17:11:16.029 17:12:47.382 17:14:28.258 17:20:44.591 17:22:15.334 17:23:45.869 17:25:16.267 17:26:47.384 17:29:57.969 17:34:40.754 17:36:11.668 17:37:42.204 17:39:19.056 17:40:49.544
	1 2 3 4 5 6 7 8 9 10 11 12 13 14 15 16 17 18 19 20	PROAM Time 17:08:32.597 1:32.189 1:31.063 1:31.461 1:34.718 1:33.412 1:33.757 1:32.184 1:31.426 1:30.970 1:36.633 P 2:48.826 P 3:30.533 1:30.898 1:30.532 1:30.756 1:30.756 1:30.429 1:39.161 P 1:52.513 P	Sector 1 17:07:20.892 22.984 22.599 22.655 22.589 23.811 22.839 22.755 22.509 22.385 22.654 1:33.086 2:20.484 22.611 22.459 22.384 22.467 22.397 22.556 38.171	\$\text{Sector 2}\$ 42.075 40.692 40.253 40.621 40.690 40.727 40.746 41.126 40.414 40.333 40.356 42.263 40.909 40.184 40.174 40.336 40.187 40.161 41.993 40.779	29.630 28.513 28.211 28.185 31.439 28.874 30.172 28.303 28.503 28.252 33.623 33.477 29.140 28.103 27.899 28.036 27.624 27.871 34.612 33.563	T. Spd 225.4 233.2 235.2 236.8 237.3 236.8 238.4 235.8 236.8 236.3 232.7 230.2 235.2 237.3 236.3 236.3 236.3 236.3 235.8 233.2	Olimp Racing Elapsed 17:08:32.597 17:10:04.786 17:11:35.849 17:13:07.310 17:14:42.028 17:16:15.440 17:17:49.197 17:29:23.777 17:24:00.410 17:26:49.236 17:30:19.769 17:31:50.667 17:33:21.199 17:34:51.955 17:36:22.233 17:37:52.662 17:39:31.823 17:41:24.336	26 27 911 1 2 3 4 5 6 7 8 9 10 11 12 13 14 15 16 17 18	1:32.713 1:40.174 F PROAM Time 17:06:42.019 1:31.692 1:31.172 1:31.353 1:40.876 F 6:16.333 1:30.743 1:30.535 1:30.398 1:31.117 1:30.847 1:39.738 F 4:42.785 1:30.914 1:30.536 1:30.488 1:30.488	22.907 24.264 Axel Blom Steve Jans Sector 1 17:05:32.562 22.599 22.579 22.562 22.543 5:07.256 22.462 22.393 22.466 22.441 22.580 3:24.826 22.552 22.447 22.403 22.431 22.318	41.117 41.060 Sector 2 41.023 40.351 40.354 40.392 40.584 40.730 40.853 40.142 40.087 39.991 40.020 40.195 41.434 46.880 40.244 40.056 40.150 40.135 39.983	28.689 34.850 Merc Sector 3 28.434 28.742 28.213 28.218 28.226 37.673 28.224 28.039 27.986 28.014 28.631 28.211 35.724 31.079 28.118 28.033 34.299 27.922 27.924	233.2 232.7 redes Al 227.8 233.7 235.2 234.7 235.2 227.8 232.2 233.7 234.2 235.2 234.7 234.2 166.6 232.7 235.2 235.8 235.2	17:46:30.865 17:48:11.039 MG GT3 2023 GetSpeed Elapsed 17:06:42.019 17:08:13.711 17:09:44.857 17:11:16.029 17:12:47.382 17:14:28.258 17:20:44.591 17:22:15.334 17:23:45.869 17:25:16.267 17:26:47.384 17:29:57.969 17:34:40.754 17:36:11.668 17:37:42.204 17:39:19.056 17:40:49.544 17:42:19.769























007	,	Jahid Fazal-K	arim	Aston Marti	in GT3 A	AMR MY2019
	AM	Pascal Bachm	nann		Str	eet-Art Racing
Lap D	<u>Time</u>	Sector 1	Sector 2	Sector 3	T. Spd	Elapsed
1	17:07:45.643	17:06:34.124	41.710	29.809	225.9	17:07:45.643
2	1:33.793	23.608	41.167	29.018	229.7	17:09:19.436
3	1:33.295	23.282	40.980	29.033	231.7	17:10:52.731
4	1:33.487	23.055	41.032	29.400	232.2	17:12:26.218
5	1:33.475	23.165	40.761	29.549	232.2	17:13:59.693
6	1:32.927	23.010	40.912	29.005	232.7	17:15:32.620
7	1:32.983	22.970	40.836	29.177	233.2	17:17:05.603
8	1:34.836	23.016	42.418	29.402	233.2	17:18:40.439
9	1:32.489	22.793	<u>40.685</u>	29.011	233.7	17:20:12.928
10	1:39.889	P 22.869	41.453	35.567	234.7	17:21:52.817
11	3:11.590	1:51.944	42.895	36.751	217.3	17:25:04.407
12	1:44.719	26.816	44.474	33.429		17:26:49.126
13	1:36.421	24.411	42.100	29.910	228.8	17:28:25.547
14	1:36.166	23.400	42.592	30.174	236.3	17:30:01.713
15	2:24.779	23.430	1:24.682	36.667		17:32:26.492
16	1:37.948	23.278	41.839	32.831	233.7	17:34:04.440
17	1:34.787	23.421	41.698	29.668	230.7	17:35:39.227
18	1:33.544	23.132	41.211	29.201	233.7	17:37:12.771
19	1:33.058	22.873	40.988	29.197	233.2	17:38:45.829
20	1:37.946	25.582	43.031	29.333	199.2	17:40:23.775
21	<u>1:32.675</u>	22.894	40.846	<u>28.935</u>	232.7	17:41:56.450
22	1:37.165	24.995	42.864	29.306	210.1	17:43:33.615
23	1:34.139	23.128	41.902	29.109	237.8	17:45:07.754
24	1:42.728	P 23.485	41.091	38.152	232.2	17:46:50.482







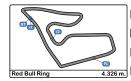












Red Bull Ring International GT Open Free Practice - 3 Best Sectors Results



	Sector - 1		Sector - 2		Sector - 3			Ideal Lap vs Be	st Lap		
Clas	Nº Driver	<u>Time</u>	Nº Driver	<u>Time</u>	Nº Driver	<u>Time</u>	Clas	Nº Driver	<u>Ideal Lap</u>	Best Lap	Clas
1	65 Neumann - Rumpfkeil	22.223	91 Kirchmayr - Baron	39.697	777 Jedliński - Basz	27.624	1	91 Kirchmayr - Baron	1:30.071	1:30.084	1
2	911 Blom - Jans	22.318	65 Neumann - Rumpfkeil	39.838	911 Blom - Jans	27.922	2	777 Jedliński - Basz	1:30.169	1:30.532	4
3	8 Giuseppe Cipriani	22.357	38 Rosi - Schirò	39.980	91 Kirchmayr - Baron	28.008	3	65 Neumann - Rumpfkeil	1:30.194	1:30.377	2
4	88 Forgione - Montermini	22.365	911 Blom - Jans	39.983	38 Rosi - Schirò	28.023	4	911 Blom - Jans	1:30.223	1:30.398	3
5	91 Kirchmayr - Baron	22.366	8 Giuseppe Cipriani	40.051	27 Pulcini - Cheever III	28.048	5	38 Rosi - Schirò	1:30.413	1:30.647	5
6	66 Proctor - Proctor	22.368	27 Pulcini - Cheever III	40.055	8 Giuseppe Cipriani	28.058	6	8 Giuseppe Cipriani	1:30.466	1:30.667	6
7	27 Pulcini - Cheever III	22.372	66 Proctor - Proctor	40.132	25 Cozzi - Sernagiotto	28.094	7	27 Pulcini - Cheever III	1:30.475	1:30.822	7
8	777 Jedliński - Basz	22.384	777 Jedliński - Basz	40.161	65 Neumann - Rumpfkeil	28.133	8	25 Cozzi - Sernagiotto	1:30.780	1:31.187	9
9	84 Gilbert - Rueda	22.392	25 Cozzi - Sernagiotto	40.266	786 Kiki - Osieka	28.134	9	786 Kiki - Osieka	1:30.886	1:31.079	8
10	38 Rosi - Schirò	22.410	786 Kiki - Osieka	40.282	5 Jedliński - Korzeniowski	28.211	10	5 Jedliński - Korzeniowski	1:31.212	1:31.496	13
11	25 Cozzi - Sernagiotto	22.420	84 Gilbert - Rueda	40.424	88 Forgione - Montermini	28.433	11	84 Gilbert - Rueda	1:31.261	1:31.399	12
12	786 Kiki - Osieka	22.470	5 Jedliński - Korzeniowski	40.442	84 Gilbert - Rueda	28.445	12	88 Forgione - Montermini	1:31.267	1:31.353	11
13	5 Jedliński - Korzeniowski	22.559	88 Forgione - Montermini	40.469	54 Müller - Mettler	28.739	13	66 Proctor - Proctor	1:31.293	1:31.345	10
14	54 Müller - Mettler	22.762	007 Fazal-Karim - Bachmann	40.685	66 Proctor - Proctor	28.793	14	007 Fazal-Karim - Bachmann	1:32.413	1:32.675	15
15	007 Fazal-Karim - Bachmann	22.793	61 Saada - Grunewald	40.835	33 Pavlović - Jao-Javanil	28.797	15	54 Müller - Mettler	1:32.416	1:32.497	14
16	33 Pavlović - Jao-Javanil	22.893	54 Müller - Mettler	40.915	007 Fazal-Karim - Bachmann	28.935	16	33 Pavlović - Jao-Javanil	1:32.691	1:32.817	16
17	61 Saada - Grunewald	22.906	33 Pavlović - Jao-Javanil	41.001	61 Saada - Grunewald	29.065	17	61 Saada - Grunewald	1:32.806	1:33.058	17









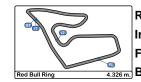












Red Bull Ring
International GT Open
Free Practice - 3
Best 5 Lap Times



								Best 1	L	Best 2	<u> </u>	Best 3	<u>l</u>	Best 4	<u>4</u>	Best :	<u>5</u>
CI Nº Entrant/Team	Nat Driver 1	<u>Nat</u>	Driver 2	<u>Nat</u>	<u>Vehicle</u>	<u>Cat</u>	<u>CI</u>	<u>Time</u>	<u>Lap</u>								
1 91 Team Baron Motorsport	₹ Ernst Kirchmayr	AUT.	Philipp Baron	Į.	Ferrari 488 GT3 Evo	AM	1	1:30.084	11	1:30.529	10	1:30.655	13	1:30.888	9	1:31.214	22
2 65 Team Motopark	Heiko Neumann	DEU	Timo Rumpfkeil	n Be	Mercedes AMG GT3 2020	AM	2	1:30.377	15	1:30.678	12	1:30.853	14	1:31.050	5	1:31.223	8
3 911 GetSpeed	a Axel Blom	Z.	Steve Jans	ž	Mercedes AMG GT3 2023	PROAM	1	1:30.398	10	1:30.488	18	1:30.535	9	1:30.536	16	1:30.743	8
4 777 Olimp Racing	g Marcin Jedliński	호	Karol Basz	호	Audi R8 LMS 2018	PROAM	2	1:30.532	15	1:30.898	14	1:30.970	10	1:31.063	3	1:31.426	9
5 38 Kessel Racing		₹ 3	Niccolò Schirò	€	Ferrari 296 GT3	PROAM	3	1:30.647	17	1:30.831	9	1:30.955	16	1:31.467	7	1:32.302	3
6 8 II Barone Rampante	Giuseppe Cipriani	€			Lamborghini Huracan GT3 EVO	AM	3	1:30.667	11	1:31.017	12	1:31.527	7	1:32.303	3	1:33.422	2
7 27 AF Corse	≦ Marco Pulcini	€	Eddie Cheever III	€	Ferrari 296 GT3	PROAM	4	1:30.822	14	1:30.878	25	1:30.901	18	1:31.350	13	1:32.079	5
8 786 GetSpeed	Kiki Sak Nana	£ £	Adam Osieka	DEU	Mercedes AMG GT3 2023	AM	4	1:31.079	5	1:31.170	7	1:31.241	4	1:32.049	21	1:32.125	2
9 25 AF Corse		€	Giorgio Sernagiotto	€	Ferrari 296 GT3	AM*	5	1:31.187	8	1:31.360	11	1:31.504	15	1:33.045	2	1:35.832	16
10 66 Greystone GT	Stewart Proctor	GBR	Lewis Proctor	S M M	McLaren 720S GT3	PROAM	5	1:31.345	22	1:31.872	19	1:31.936	13	1:31.998	25	1:32.047	21
11 88 AF Corse	Gino Forgione	품	Andrea Montermini	€	Ferrari 488 GT3 MY 2020	AM*	6	1:31.353	22	1:31.481	20	1:31.733	23	1:31.867	13	1:31.885	21
12 84 Altitude Racing by Optimum Motorsport	Andrew Gilbert	Ser Ser	Fran Rueda	- Si	McLaren 720S GT3	PROAM	6	1:31.399	5	1:31.822	14	1:32.032	21	1:32.395	23	1:32.414	3
13 5 Olimp Racing	ੂੰ Stanislaw Jedliński	<u> </u>	Krystian Korzeniowski	POL	Ferrari 296 GT3	AM	7	1:31.496	2	1:33.818	3	1:36.665	4	1:36.666	18	1:36.823	15
14 54 CBRX by SPS	n Dexter Müller	## ## ## ## ## ## ## ## ## ## ## ## ##	Yannick Mettler	불	Mercedes AMG GT3	PROAM	7	1:32.497	24	1:32.519	23	1:32.607	16	1:32.700	19	1:32.700	21
15 007 Street-Art Racing		FRA	Pascal Bachmann	품	Aston Martin GT3 AMR MY2019	AM	8	1:32.675	21	1:32.927	6	1:33.058	19	1:33.475	5	1:33.487	4
16 33 Bonaldi Motorsport	≦ Miloš Pavlović	S & &	Sanporn Jao-Javanil	HE AH	Lamborghini Huracan GT3 EVO2	PROAM	8	1:32.817	16	1:33.006	21	1:33.210	13	1:33.289	8	1:33.357	9
17 61 AF Corse	Jean-Claude Saada	NSA	Conrad Grunewald	wsn	Ferrari 488 GT3 MY 2020	AM*	9	1:33.058	14	1:33.307	19	1:33.442	17	1:33.508	23	1:33.518	18









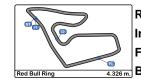












Red Bull Ring
International GT Open
Free Practice - 3
Best 5 Top Speeds



											Top	<u>1</u>	<u>Top</u>	2	Top:	<u>3</u>	Top ·	4	<u>Top</u>	<u>5</u>	
<u>CI</u>	Nº Entrant/Team	Na	Driver 1		Nat	Driver 2	<u>Nat</u>	<u>Vehicle</u>	Cat	<u>CI</u>	Km/h	<u>Lap</u>	Km/h	<u>Lap</u>	Km/h	<u>Lap</u>	Km/h	<u>Lap</u>	Km/h	<u>Lap</u>	Avg
1	777 Olimp Racing		g Marcin Jedliński		og.	Karol Basz	P.O.	Audi R8 LMS 2018	PROAM	1	238.4	7	237.3	5	237.3	15	236.8	4	236.8	6	237.3
2	007 Street-Art Racing		Jahid Fazal-Karim		FRA	Pascal Bachmann	풍	Aston Martin GT3 AMR MY2019	AM	1	237.8	23	236.3	14	234.7	10	233.7	9	233.7	16	235.3
3	65 Team Motopark		Heiko Neumann		DEC	Timo Rumpfkeil	DEU	Mercedes AMG GT3 2020	AM	2	237.3	16	235.8	5	235.8	6	235.8	9	235.8	13	236.1
4	66 Greystone GT		Stewart Proctor		Se R	Lewis Proctor	OBR A	McLaren 720S GT3	PROAM	2	237.3	20	236.3	6	236.3	8	236.3	16	236.3	17	236.5
5	84 Altitude Racing by Optimum Motorsport		andrew Gilbert	<u> </u>	Ser Ser	Fran Rueda	ESP GS	McLaren 720S GT3	PROAM	3	237.3	5	236.8	6	235.8	15	235.2	4	235.2	20	236.1
6	8 II Barone Rampante		Giuseppe Cipriani		Ę			Lamborghini Huracan GT3 EVO	AM	3	236.8	13	236.3	11	235.8	12	235.8	14	235.8	15	236.1
7	38 Kessel Racing	+	∄ Nicolò Rosi	5	3 8	Niccolò Schirò	≦	Ferrari 296 GT3	PROAM	4	236.8	11	236.8	14	236.3	12	235.8	10	235.2	8	236.2
8	91 Team Baron Motorsport		Ernst Kirchmayr		TU4	Philipp Baron	TUA	Ferrari 488 GT3 Evo	AM	4	236.8	7	236.3	11	235.8	13	235.8	14	234.7	4	235.9
9	61 AF Corse		Jean-Claude Saada		es n	Conrad Grunewald	₩ S	Ferrari 488 GT3 MY 2020	AM*	5	235.8	11	233.7	12	232.7	9	231.7	7	231.2	17	233.0
10	911 GetSpeed		Axel Blom	- 8	를	Steve Jans	Ě	Mercedes AMG GT3 2023	PROAM	5	235.8	17	235.8	20	235.2	3	235.2	5	235.2	6	235.4
11	25 AF Corse		Alessandro Cozzi		₹	Giorgio Sernagiotto	≦	Ferrari 296 GT3	AM*	6	235.2	13	234.2	16	233.7	3	233.7	9	233.7	10	234.1
12	27 AF Corse		≜ Marco Pulcini		¥.	Eddie Cheever III	¥	Ferrari 296 GT3	PROAM	6	235.2	6	235.2	8	235.2	17	235.2	19	234.7	11	235.1
13	88 AF Corse		Gino Forgione	5	₹	Andrea Montermini	€	Ferrari 488 GT3 MY 2020	AM*	7	235.2	11	234.2	20	234.2	22	233.7	4	233.7	12	234.2
14	786 GetSpeed		Kiki Sak Nana		₹ ¥	Adam Osieka	DEU	Mercedes AMG GT3 2023	AM	8	234.7	8	234.7	21	234.2	11	233.7	9	233.7	17	234.2
15	5 Olimp Racing		g Stanislaw Jedliński		<u></u> ž	Krystian Korzeniowski	₫	Ferrari 296 GT3	AM	9	233.7	4	233.2	3	232.2	2	231.7	14	231.7	20	232.5
16	54 CBRX by SPS		Dexter Müller	E	뿡	Yannick Mettler	CHE CHE	Mercedes AMG GT3	PROAM	7	231.7	14	231.2	19	230.7	10	230.7	18	230.7	25	231.0
17	33 Bonaldi Motorsport		≦ Miloš Pavlović	ě	SS SS	Sanporn Jao-Javanil	¥	Lamborghini Huracan GT3 EVO2	PROAM	8	231.2	10	231.2	16	231.2	17	231.2	20	231.2	21	231.2





















Red Bull Ring International GT Open Free Practice - 3



Fastest Laps Sequence

<u>Lap</u>	Time of Day	Session Time	N° Entrant/Team	Nat	<u>Driver 1</u>	<u>Nat</u>	Driver 2	<u>Nat</u>	<u>Vehicle</u>	Cat	<u>Time</u>	Km/h
2	17:08:10.933	3:10.933	786 GetSpeed	DEU	Kiki Sak Nana	¥	Adam Osieka	DEU	Mercedes AMG GT3 2023	AM	1:32.125	169.0
2	17:08:13.711	3:13.711	911 GetSpeed	DEU	Axel Blom	N N	Steve Jans	רפּג	Mercedes AMG GT3 2023	PROAM	1:31.692	169.8
2	17:09:27.890	4:27.890	5 Olimp Racing	2	Stanislaw Jedliński	호	Krystian Korzeniowski	호	Ferrari 296 GT3	AM	1:31.496	170.2
4	17:11:13.624	6:13.624	786 GetSpeed	DEU	Kiki Sak Nana	H AH	Adam Osieka	DEU	Mercedes AMG GT3 2023	AM	1:31.241	170.6
4	17:11:16.029	6:16.029	911 GetSpeed	DEC	Axel Blom	<u>Z</u>	Steve Jans	ř.	Mercedes AMG GT3 2023	PROAM	1:31.172	170.8
3	17:11:35.849	6:35.849	777 Olimp Racing	<u></u>	Marcin Jedliński	<u> </u>	Karol Basz	<u> </u>	Audi R8 LMS 2018	PROAM	1:31.063	171.0
5	17:12:57.734	7:57.734	65 Team Motopark	DEU	Heiko Neumann	DEU	Timo Rumpfkeil	DEU	Mercedes AMG GT3 2020	AM	1:31.050	171.0
9	17:20:49.575	15:49.575	38 Kessel Racing	4	Nicolò Rosi	불	Niccolò Schirò	€	Ferrari 296 GT3	PROAM	1:30.831	171.4
8	17:22:15.334	17:15.334	911 GetSpeed	DEU	Axel Blom	N. N.	Steve Jans	re re	Mercedes AMG GT3 2023	PROAM	1:30.743	171.6
9	17:23:45.869	18:45.869	911 GetSpeed	DEU	Axel Blom	N N	Steve Jans	- rex	Mercedes AMG GT3 2023	PROAM	1:30.535	172.0
10	17:23:49.464	18:49.464	91 Team Baron Motorsport	AUT	Ernst Kirchmayr	AUT	Philipp Baron	TUA	Ferrari 488 GT3 Evo	AM	1:30.529	172.0
10	17:25:16.267	20:16.267	911 GetSpeed	DEG .	Axel Blom	E E	Steve Jans	×	Mercedes AMG GT3 2023	PROAM	1:30.398	172.2
11	17:25:19.548	20:19.548	91 Team Baron Motorsport	TUA	Ernst Kirchmayr	TUA	Philipp Baron	TUA	Ferrari 488 GT3 Evo	AM	1:30.084	172.8





















Red Bull Ring International GT Open Free Practice - 3



Event Best Maximum Speed

Nº Entrant/Team	<u>Nat</u>	<u>Driver 1</u>	<u>Nat</u>	<u>Driver 2</u>	<u>Nat</u>	<u>Vehicle</u>	<u>Cat</u>	Km/h Session
84 Altitude Racing by Optimum Motorsport		Andrew Gilbert	N N N	Fran Rueda	ES B	McLaren 720S GT3	PROAM	242.6 Free Practice - 1
777 Olimp Racing	ā	Marcin Jedliński	호	Karol Basz	ğ	Audi R8 LMS 2018	PROAM	242.6 Free Practice - 2
69 Optimum Motorsport		Samuel De Haan	5	Charlie Fagg	988	McLaren 720S GT3	PRO	242.1 Free Practice - 1
66 Greystone GT		Stewart Proctor	*	Lewis Proctor	*	McLaren 720S GT3	PROAM	240.5 Free Practice - 1
91 Team Baron Motorsport	100	Ernst Kirchmayr	TUA	Philipp Baron	AUT	Ferrari 488 GT3 Evo	AM	240.5 Free Practice - 1
23 Eastalent-Racing	1	Simon Reicher	TUA	Christopher Haase	DEU	Audi R8 LMS GT3 Evo II	PRO	240.5 Free Practice - 1
88 AF Corse	Ē	Gino Forgione	#	Andrea Montermini	₹ <u></u>	Ferrari 488 GT3 MY 2020	AM*	240.0 Free Practice - 1
65 Team Motopark	ā	Heiko Neumann	Dec	Timo Rumpfkeil	DEU	Mercedes AMG GT3 2020	AM	239.4 Free Practice - 1
25 AF Corse	E	Alessandro Cozzi	€	Giorgio Sernagiotto	ĕ	Ferrari 296 GT3	AM*	239.4 Free Practice - 2
61 AF Corse	8	Jean-Claude Saada	ASS.	Conrad Grunewald	ns A	Ferrari 488 GT3 MY 2020	AM*	238.9 Free Practice - 1
17 Team Motopark	ē	B Diego Menchaca	WEX WEX	Marcos Siebert	ARG ARG	Mercedes AMG GT3 2020	PRO	238.9 Free Practice - 1
63 Oregon Team	8	Pierre Louis Chovet	FRA	Maximilian Paul	DEU	Lamborghini Huracan GT3 EVO2	PRO	238.4 Free Practice - 1
786 GetSpeed	Ē	Kiki Sak Nana	¥	Adam Osieka	DEU DEU	Mercedes AMG GT3 2023	AM	238.4 Free Practice - 1
911 GetSpeed	ā	Axel Blom	Z Z	Steve Jans	- PE	Mercedes AMG GT3 2023	PROAM	238.4 Free Practice - 1
007 Street-Art Racing	ä	Jahid Fazal-Karim	ž.	Pascal Bachmann	뿔	Aston Martin GT3 AMR MY2019	AM	238.4 Free Practice - 1
51 AF Corse	8	Nicola Marinangeli	€	Riccardo Agostini	Ę	Ferrari 296 GT3	PRO	238.4 Free Practice - 2
38 Kessel Racing	8	Nicolò Rosi	₹ 8	Niccolò Schirò	₫	Ferrari 296 GT3	PROAM	238.4 Free Practice - 2
8 II Barone Rampante	8	Giuseppe Cipriani	€			Lamborghini Huracan GT3 EVO	AM	237.8 Free Practice - 1
54 CBRX by SPS	ē	Dexter Müller	# #	Yannick Mettler	뿔	Mercedes AMG GT3	PROAM	237.8 Free Practice - 2
20 SPS Automotive Performance	ē	Reece Barr	표	Mikaeel Pitamber	ZAF	Mercedes AMG GT3	PRO	237.3 Free Practice - 1
27 AF Corse	B	Marco Pulcini	€	Eddie Cheever III	Ę	Ferrari 296 GT3	PROAM	236.8 Free Practice - 2
19 Oregon Team	8	Pietro Perolini	Ę	Daan Arrow	N O O	Lamborghini Huracan GT3 EVO2	PRO	236.3 Free Practice - 1
33 Bonaldi Motorsport	8	Miloš Pavlović	S B B	Sanporn Jao-Javanil	¥.	Lamborghini Huracan GT3 EVO2	PROAM	236.3 Free Practice - 1
6 GetSpeed	ē	Anthony Bartone	as n	Aaron Walker		Mercedes AMG GT3 2023	PRO	235.8 Free Practice - 2
5 Olimp Racing	S	Stanislaw Jedliński	- P.	Krystian Korzeniowski	POL.	Ferrari 296 GT3	AM	235.2 Free Practice - 2























5							
J		Stanislaw Jed	liński		Fe	errari 296	GT3
	AM	Krystian Korze	eniowski			Olimp Ra	acina
N°	In Day Time	In Time	Out Time	Pit Time	T. Pit Time		Diff.
1	17:12:33.605	17:12:33.605	17:14:45.260	2:11.655	2:11.655		
2	17:21:40.352	17:21:40.352	17:23:51.604	2:11.252	4:22.907		
8		Giuseppe Cip	riani	Lam	borghini Hura	can GT3	EVO
J	AM				J		
Nº	In Day Time	In Time	Out Time	Pit Time	T. Pit Time	one Ramp	Diff.
		17:19:04.451		4:10.145	4:10.145	Папасар	<u> </u>
_	_			4.10.143			
2)	Alessandro Co	OZZÍ		Fe	errari 296	GT3
	AM*	Giorgio Serna	giotto			AF C	Corse
<u>N°</u>	In Day Time	In Time	Out Time	Pit Time	T. Pit Time	Handicap	Diff.
_1	17:17:15.611	17:17:15.611	17:19:53.465	2:37.854	2:37.854		
27	7	Marco Pulcini			Fe	errari 296	GT3
	PROAM	Eddie Cheeve	er III			AF C	Corse
N°	In Day Time	In Time	Out Time	Pit Time	T. Pit Time	Handicap	Diff.
1	17:23:11.789	17:23:11.789	17:24:34.278	1:22.489	1:22.489		
33	3	Miloš Pavlović	ζ	Lamb	orghini Hurac	an GT3 F	 -\/\O2
٥,	_			Lamb	· ·		
- NO	PROAM	Sanporn Jao-		D': T'		aldi Motor	
Nº	In Day Time			Pit Time	T. Pit Time	<u>Handicap</u>	<u>Diff.</u>
1		17:17:52.332		1:27.219	1:27.219		
_	_	17:38:04.995	17.39.20.193	1:21.198	2:48.417		
38	3	Nicolò Rosi			Fe	errari 296	GT3
	PROAM	Niccolò Schirò)			Kessel Ra	acing
<u>N°</u>	In Day Time	<u>In Time</u>	Out Time	Pit Time	T. Pit Time	Handicap	Diff.
1							
		17:13:27.001	17:14:42.227	1:15.226	1:15.226		
54		17:13:27.001 Dexter Müller	17:14:42.227	1:15.226		des AMG	GT3
54				1:15.226	Merce	des AMG	
5⁴ №	4	Dexter Müller Yannick Mettle		1:15.226	Merce	CBRX by	
	PROAM In Day Time	Dexter Müller Yannick Mettle	er Out Time		Merce	CBRX by	SPS
<u>N°</u> 1	PROAM In Day Time	Dexter Müller Yannick Mettle	Out Time 17:26:47.843	Pit Time	Merce	CBRX by	SPS Diff.
N°	PROAM In Day Time 17:25:35.481	Dexter Müller Yannick Mettle In Time 17:25:35.481 Jean-Claude \$	Out Time 17:26:47.843 Saada	Pit Time	Merce <u>T. Pit Time</u> 1:12.362	CBRX by Handicap GT3 MY	SPS Diff. 2020
№ 1 6′	PROAM In Day Time 17:25:35.481 AM*	Dexter Müller Yannick Mettle In Time 17:25:35.481 Jean-Claude S Conrad Grune	Out Time 17:26:47.843 Saada	Pit Time 1:12.362	T. Pit Time 1:12.362 Ferrari 488	CBRX by Handicap GT3 MY AF C	SPS Diff. 2020 Corse
№ 1 6′	PROAM In Day Time 17:25:35.481 AM* In Day Time	Dexter Müller Yannick Mettle In Time 17:25:35.481 Jean-Claude S Conrad Grune In Time	Out Time 17:26:47.843 Saada ewald Out Time	Pit Time 1:12.362 Pit Time	T. Pit Time 1:12.362 Ferrari 488 T. Pit Time	CBRX by Handicap GT3 MY AF C	SPS Diff. 2020
<u>№</u> 1 6′	PROAM In Day Time 17:25:35.481 AM* In Day Time 17:24:55.669	Dexter Müller Yannick Mettle In Time 17:25:35.481 Jean-Claude S Conrad Grune In Time 17:24:55.669	Out Time 17:26:47.843 Saada ewald Out Time 17:26:17.771	Pit Time 1:12.362 Pit Time 1:22.102	T. Pit Time 1:12.362 Ferrari 488 T. Pit Time 1:22.102	CBRX by Handicap GT3 MY AF C	SPS Diff. 2020 Corse
<u>N°</u> 1 6′ N° 1 2	PROAM In Day Time 17:25:35.481 AM* In Day Time 17:24:55.669 17:31:00.888	Dexter Müller Yannick Mettle In Time 17:25:35.481 Jean-Claude S Conrad Grune In Time 17:24:55.669 17:31:00.888	Out Time 17:26:47.843 Saada swald Out Time 17:26:17.771 17:31:53.845	Pit Time 1:12.362 Pit Time	T. Pit Time 1:12.362 Ferrari 488 T. Pit Time 1:22.102 2:15.059	CBRX by Handicap GT3 MY AF C Handicap	SPS Diff. 2020 Corse Diff.
№ 1 6′ № 1	PROAM In Day Time 17:25:35.481 AM* In Day Time 17:24:55.669 17:31:00.888	Dexter Müller Yannick Mettle In Time 17:25:35.481 Jean-Claude S Conrad Grune In Time 17:24:55.669 17:31:00.888 Heiko Neuman	Out Time 17:26:47.843 Saada ewald Out Time 17:26:17.771 17:31:53.845	Pit Time 1:12.362 Pit Time 1:22.102	T. Pit Time 1:12.362 Ferrari 488 T. Pit Time 1:22.102 2:15.059 Mercedes A	CBRX by Handicap GT3 MY AF C Handicap	SPS Diff. 2020 Corse Diff.
№° 1 6 1 2 6 4	PROAM In Day Time 17:25:35.481 AM* In Day Time 17:24:55.669 17:31:00.888 AM	Dexter Müller Yannick Mettle In Time 17:25:35.481 Jean-Claude S Conrad Grune In Time 17:24:55.669 17:31:00.888 Heiko Neuman	Out Time 17:26:47.843 Saada ewald Out Time 17:26:17.771 17:31:53.845 nn	Pit Time 1:12.362 Pit Time 1:22.102 52.957	T. Pit Time 1:12.362 Ferrari 488 T. Pit Time 1:22.102 2:15.059 Mercedes A	CBRX by Handicap GT3 MY AF C Handicap MG GT3 earn Moto	SPS Diff. 2020 Corse Diff. 2020 ppark
№ 1 6′ 1 2 6′	PROAM In Day Time 17:25:35.481 AM* In Day Time 17:24:55.669 17:31:00.888 AM In Day Time	Dexter Müller Yannick Mettle In Time 17:25:35.481 Jean-Claude S Conrad Grune In Time 17:24:55.669 17:31:00.888 Heiko Neumal Timo Rumpfke In Time	Out Time 17:26:47.843 Saada ewald Out Time 17:26:17.771 17:31:53.845 nn eil Out Time	Pit Time 1:12.362 Pit Time 1:22.102 52.957 Pit Time	T. Pit Time 1:12.362 Ferrari 488 T. Pit Time 1:22.102 2:15.059 Mercedes A T. Pit Time	CBRX by Handicap GT3 MY AF C Handicap MG GT3 earn Moto	SPS Diff. 2020 Corse Diff.
N° 1 6 1 2 6 N° 1 2 1 1	PROAM In Day Time 17:25:35.481 AM* In Day Time 17:24:55.669 17:31:00.888 AM In Day Time 17:19:30.362	Dexter Müller Yannick Mettle In Time 17:25:35.481 Jean-Claude S Conrad Grune In Time 17:24:55.669 17:31:00.888 Heiko Neuman Timo Rumpfke In Time 17:19:30.362	Out Time 17:26:47.843 Saada swald Out Time 17:26:17.771 17:31:53.845 nn sil Out Time 17:23:18.296	Pit Time 1:12.362 Pit Time 1:22.102 52.957 Pit Time 3:47.934	T. Pit Time 1:12.362 Ferrari 488 T. Pit Time 1:22.102 2:15.059 Mercedes A T. T. Pit Time 3:47.934	CBRX by Handicap GT3 MY AF C Handicap MG GT3 earn Moto	SPS Diff. 2020 Corse Diff. 2020 ppark
N° 1 2 6 € 1 2 1 2	PROAM In Day Time 17:25:35.481 AM* In Day Time 17:24:55.669 17:31:00.888 AM In Day Time 17:19:30.362 17:34:00.217	Dexter Müller Yannick Mettle In Time 17:25:35.481 Jean-Claude S Conrad Grune In Time 17:24:55.669 17:31:00.888 Heiko Neuman Timo Rumpfke In Time 17:19:30.362 17:34:00.217	Out Time 17:26:47.843 Saada ewald Out Time 17:26:17.771 17:31:53.845 nn eil Out Time 17:23:18.296 17:35:16.028	Pit Time 1:12.362 Pit Time 1:22.102 52.957 Pit Time 3:47.934 1:15.811	T. Pit Time 1:12.362 Ferrari 488 T. Pit Time 1:22.102 2:15.059 Mercedes A T. T. Pit Time 3:47.934 5:03.745	CBRX by Handicap GT3 MY AF C Handicap MG GT3 earn Moto	SPS Diff. 2020 Corse Diff. 2020 ppark
N° 1 2 6 € 1 2 3	PROAM In Day Time 17:25:35.481 AM* In Day Time 17:24:55.669 17:31:00.888 AM In Day Time 17:19:30.362 17:34:00.217 17:36:46.197	Dexter Müller Yannick Mettle In Time 17:25:35.481 Jean-Claude S Conrad Grune In Time 17:24:55.669 17:31:00.888 Heiko Neuman Timo Rumpfke In Time 17:19:30.362 17:34:00.217 17:36:46.197	Out Time 17:26:47.843 Saada ewald Out Time 17:26:17.771 17:31:53.845 nn eiil Out Time 17:23:18.296 17:35:16.028 17:42:25.786	Pit Time 1:12.362 Pit Time 1:22.102 52.957 Pit Time 3:47.934	T. Pit Time 1:12.362 Ferrari 488 T. Pit Time 1:22.102 2:15.059 Mercedes A T. T. Pit Time 3:47.934 5:03.745 10:43.334	CBRX by Handicap GT3 MY AF C Handicap MG GT3 eam Moto Handicap	Diff. 2020 Diff. 2020 Diff. Diff.
N° 1 2 6 € 1 2 1 2	PROAM In Day Time 17:25:35.481 AM* In Day Time 17:24:55.669 17:31:00.888 AM In Day Time 17:19:30.362 17:34:00.217 17:36:46.197	Dexter Müller Yannick Mettle In Time 17:25:35.481 Jean-Claude S Conrad Grune In Time 17:24:55.669 17:31:00.888 Heiko Neuman Timo Rumpfke In Time 17:19:30.362 17:34:00.217	Out Time 17:26:47.843 Saada ewald Out Time 17:26:17.771 17:31:53.845 nn eiil Out Time 17:23:18.296 17:35:16.028 17:42:25.786	Pit Time 1:12.362 Pit Time 1:22.102 52.957 Pit Time 3:47.934 1:15.811	T. Pit Time 1:12.362 Ferrari 488 T. Pit Time 1:22.102 2:15.059 Mercedes A T. T. Pit Time 3:47.934 5:03.745 10:43.334	CBRX by Handicap GT3 MY AF C Handicap MG GT3 earn Moto	Diff. 2020 Diff. 2020 Diff. Diff.
N° 1 2 6 € 1 2 3	PROAM In Day Time 17:25:35.481 AM* In Day Time 17:24:55.669 17:31:00.888 AM In Day Time 17:19:30.362 17:34:00.217 17:36:46.197	Dexter Müller Yannick Mettle In Time 17:25:35.481 Jean-Claude S Conrad Grune In Time 17:24:55.669 17:31:00.888 Heiko Neuman Timo Rumpfke In Time 17:19:30.362 17:34:00.217 17:36:46.197	Out Time 17:26:47.843 Saada ewald Out Time 17:26:17.771 17:31:53.845 nn eiil Out Time 17:23:18.296 17:35:16.028 17:42:25.786	Pit Time 1:12.362 Pit Time 1:22.102 52.957 Pit Time 3:47.934 1:15.811	T. Pit Time 1:12.362 Ferrari 488 T. Pit Time 1:22.102 2:15.059 Mercedes A T. T. Pit Time 3:47.934 5:03.745 10:43.334 McLa	CBRX by Handicap GT3 MY AF C Handicap MG GT3 eam Moto Handicap	Diff. 2020 Corse Diff. 2020 Diff. GT3
N° 1 2 6 € 1 2 3	PROAM In Day Time 17:25:35.481 AM* In Day Time 17:24:55.669 17:31:00.888 AM In Day Time 17:19:30.362 17:34:00.217 17:36:46.197	Dexter Müller Yannick Mettle In Time 17:25:35.481 Jean-Claude S Conrad Grune In Time 17:24:55.669 17:31:00.888 Heiko Neuman Timo Rumpfke In Time 17:19:30.362 17:34:00.217 17:36:46.197 Stewart Procte	Out Time 17:26:47.843 Saada ewald Out Time 17:26:17.771 17:31:53.845 nn eiil Out Time 17:23:18.296 17:35:16.028 17:42:25.786	Pit Time 1:12.362 Pit Time 1:22.102 52.957 Pit Time 3:47.934 1:15.811	T. Pit Time 1:12.362 Ferrari 488 T. Pit Time 1:22.102 2:15.059 Mercedes A T. T. Pit Time 3:47.934 5:03.745 10:43.334 McLa	CBRX by Handicap GT3 MY AF C Handicap MG GT3 eam Moto Handicap ren 720S Greyston	Diff. 2020 Corse Diff. 2020 Diff. GT3
№° 1 6 1 2 6 1 2 3 66	PROAM In Day Time 17:25:35.481 AM* In Day Time 17:24:55.669 17:31:00.888 AM In Day Time 17:19:30.362 17:34:00.217 17:36:46.197 PROAM In Day Time In Day Time	Dexter Müller Yannick Mettle In Time 17:25:35.481 Jean-Claude S Conrad Grune In Time 17:24:55.669 17:31:00.888 Heiko Neuman Timo Rumpfke In Time 17:19:30.362 17:34:00.217 17:36:46.197 Stewart Proctor	Out Time 17:26:47.843 Saada ewald Out Time 17:26:17.771 17:31:53.845 nn eil Out Time 17:23:18.296 17:35:16.028 17:42:25.786 or Out Time	Pit Time 1:12.362 Pit Time 1:22.102 52.957 Pit Time 3:47.934 1:15.811 5:39.589	T. Pit Time 1:12.362 Ferrari 488 T. Pit Time 1:22.102 2:15.059 Mercedes A T. Pit Time 3:47.934 5:03.745 10:43.334 McLa	CBRX by Handicap GT3 MY AF C Handicap MG GT3 eam Moto Handicap ren 720S Greyston	Diff. 2020 Corse Diff. 2020 GT3 e GT
№° 1 6 1 2 6 1 2 3 66	PROAM In Day Time 17:25:35.481 AM* In Day Time 17:24:55.669 17:31:00.888 AM In Day Time 17:19:30.362 17:34:00.217 17:36:46.197 PROAM In Day Time 17:22:37.264	Dexter Müller Yannick Mettle In Time 17:25:35.481 Jean-Claude S Conrad Grune In Time 17:24:55.669 17:31:00.888 Heiko Neuman Timo Rumpfke In Time 17:19:30.362 17:34:00.217 17:36:46.197 Stewart Proctor In Time	Out Time 17:26:47.843 Saada ewald Out Time 17:26:17.771 17:31:53.845 nn eiil Out Time 17:23:18.296 17:35:16.028 17:42:25.786 or Out Time 17:23:55.158	Pit Time 1:12.362 Pit Time 1:22.102 52.957 Pit Time 3:47.934 1:15.811 5:39.589	T. Pit Time 1:12.362 Ferrari 488 T. Pit Time 1:22.102 2:15.059 Mercedes A T. T. Pit Time 3:47.934 5:03.745 10:43.334 McLa T. Pit Time 1:17.894	CBRX by Handicap GT3 MY AF C Handicap MG GT3 eam Moto Handicap ren 720S Greyston	Diff. 2020 Corse Diff. 2020 Corse Diff. GT3 e GT Diff.
№° 1 6 1 2 6 1 2 6 1 2 1 2 1 2 1 2 3 6 1 1 2 3	PROAM In Day Time 17:25:35.481 AM* In Day Time 17:24:55.669 17:31:00.888 AM In Day Time 17:19:30.362 17:34:00.217 17:36:46.197 PROAM In Day Time 17:22:37.264 14	Dexter Müller Yannick Mettle In Time 17:25:35.481 Jean-Claude S Conrad Grune In Time 17:24:55.669 17:31:00.888 Heiko Neuman Timo Rumpfke In Time 17:19:30.362 17:34:00.217 17:36:46.197 Stewart Proctor In Time 17:22:37.264 Andrew Gilber	Out Time 17:26:47.843 Saada ewald Out Time 17:26:17.771 17:31:53.845 nn eiil Out Time 17:23:18.296 17:35:16.028 17:42:25.786 or Out Time 17:23:55.158	Pit Time 1:12.362 Pit Time 1:22.102 52.957 Pit Time 3:47.934 1:15.811 5:39.589 Pit Time 1:17.894	T. Pit Time 1:12.362 Ferrari 488 T. Pit Time 1:22.102 2:15.059 Mercedes A T. Pit Time 3:47.934 5:03.745 10:43.334 McLa T. Pit Time 1:17.894 McLa	GRX by Handicap GT3 MY AF C Handicap MG GT3 eam Moto Handicap ren 720S Greyston Handicap	SPS Diff. 2020 Corse Diff. 2020 GT3 e GT3 GT3
N° 1 2 6 € 1 2 3 6 € 1 8 4 4 4 4 4 4 4 4 4 4 4 4 4 4 4 4 4 4	PROAM In Day Time 17:25:35.481 AM* In Day Time 17:24:55.669 17:31:00.888 AM In Day Time 17:19:30.362 17:34:00.217 17:36:46.197 PROAM In Day Time 17:22:37.264 PROAM	Dexter Müller Yannick Mettle In Time 17:25:35.481 Jean-Claude S Conrad Grune In Time 17:24:55.669 17:31:00.888 Heiko Neuman Timo Rumpfke In Time 17:19:30.362 17:34:00.217 17:36:46.197 Stewart Proctor In Time 17:22:37.264 Andrew Gilber Fran Rueda	Out Time 17:26:47.843 Saada ewald Out Time 17:26:17.771 17:31:53.845 nn eiil Out Time 17:23:18.296 17:35:16.028 17:42:25.786 or Out Time 17:23:55.158	Pit Time 1:12.362 Pit Time 1:22.102 52.957 Pit Time 3:47.934 1:15.811 5:39.589 Pit Time 1:17.894 Altitude Race	T. Pit Time 1:12.362 Ferrari 488 T. Pit Time 1:22.102 2:15.059 Mercedes A T. T. Pit Time 3:47.934 5:03.745 10:43.334 McLa T. Pit Time 1:17.894 McLa	GRX by Handicap GT3 MY AF C Handicap MG GT3 earn Motor ren 720S Greyston Handicap ren 720S um Motor	SPS Diff. 2020 Corse Diff. 2020 GT3 e GT3 GT3 sport
№° 1 6 1 2 6 1 2 6 1 2 3 6 1 8 4	PROAM In Day Time 17:25:35.481 AM* In Day Time 17:24:55.669 17:31:00.888 AM In Day Time 17:19:30.362 17:34:00.217 17:36:46.197 PROAM In Day Time 17:22:37.264 PROAM In Day Time	Dexter Müller Yannick Mettle In Time 17:25:35.481 Jean-Claude S Conrad Grune In Time 17:24:55.669 17:31:00.888 Heiko Neuman Timo Rumpfke In Time 17:19:30.362 17:34:00.217 17:36:46.197 Stewart Proctor In Time 17:22:37.264 Andrew Gilber	Out Time 17:26:47.843 Saada swald Out Time 17:26:17.771 17:31:53.845 nn sil Out Time 17:23:18.296 17:35:16.028 17:42:25.786 or Out Time 17:23:55.158 rt	Pit Time 1:12.362 Pit Time 1:22.102 52.957 Pit Time 3:47.934 1:15.811 5:39.589 Pit Time 1:17.894	T. Pit Time 1:12.362 Ferrari 488 T. Pit Time 1:22.102 2:15.059 Mercedes A T. Pit Time 3:47.934 5:03.745 10:43.334 McLa T. Pit Time 1:17.894 McLa	GRX by Handicap GT3 MY AF C Handicap MG GT3 earn Motor ren 720S Greyston Handicap ren 720S um Motor	SPS Diff. 2020 Corse Diff. 2020 GT3 e GT3 GT3

88	3	Gino Forgione			Ferrari 488	GT3 MY	2020
	AM*	Andrea Monte	rmini			AF	Corse
Nº	In Day Time	In Time	Out Time	Pit Time	T. Pit Time	Handicap	Diff.
1	17:16:44.400	17:16:44.400	17:18:43.731	1:59.331	1:59.331		
9	1	Ernst Kirchma	yr		Ferrar	i 488 GT	3 Evo
	AM	Philipp Baron			Team Ba	ron Moto	rsport
<u>Nº</u>	In Day Time	In Time	Out Time	Pit Time	T. Pit Time	<u>Handicap</u>	Diff.
1	17:17:54.913	17:17:54.913	17:19:10.137	1:15.224	1:15.224		
2	17:29:56.887	17:29:56.887	17:32:25.330	2:28.443	3:43.667		
7	77	Marcin Jedlińs	ki		Audi	R8 LMS	2018
	PROAM	Karol Basz				Olimp R	acing
<u>Nº</u>	In Day Time	In Time	Out Time	Pit Time	T. Pit Time	<u>Handicap</u>	Diff.
1	17:23:55.803	17:23:55.803	17:25:09.878	1:14.075	1:14.075		
2	17:26:45.679	17:26:45.679	17:28:47.617	2:01.938	3:16.013		
3	17:39:28.022	17:39:28.022	17:39:48.573	20.551	3:36.564		
4	17:41:21.426	17:41:21.426	17:42:59.057	1:37.631	5:14.195		
78	36	Kiki Sak Nana			Mercedes A	MG GT3	2023
	AM	Adam Osieka				GetS	Speed
<u>Nº</u>	In Day Time	In Time	Out Time	Pit Time	T. Pit Time	<u>Handicap</u>	Diff.
1	17:18:52.039	17:18:52.039	17:20:10.718	1:18.679	1:18.679		
9	11	Axel Blom			Mercedes A	MG GT3	2023
	PROAM	Steve Jans				GetS	Speed
<u>Nº</u>	In Day Time	In Time	Out Time	Pit Time	T. Pit Time	<u>Handicap</u>	Diff.
1	17:14:23.630	17:14:23.630	17:19:05.193	4:41.563	4:41.563		
2	17:29:53.324	17:29:53.324	17:32:58.875	3:05.551	7:47.114		
00	07	Jahid Fazal-Ka	arim	Astor	Martin GT3	AMR MY	/2019
	AM	Pascal Bachm	ann		Str	eet-Art R	acing
<u>Nº</u>	In Day Time	In Time	Out Time	Pit Time	T. Pit Time	Handicap	Diff.
1	17:21:47.710	17:21:47.710	17:23:21.185	1:33.475	1:33.475		











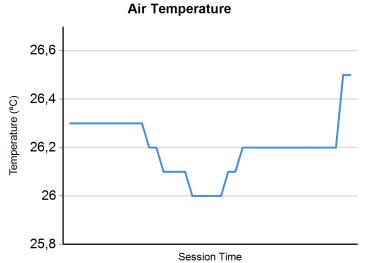


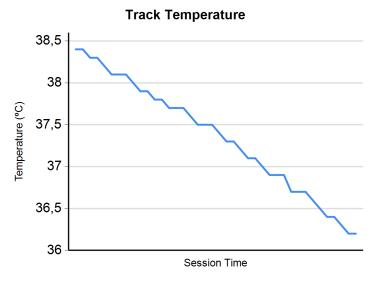


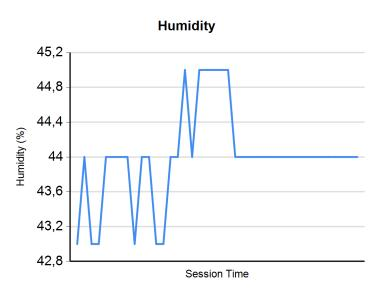


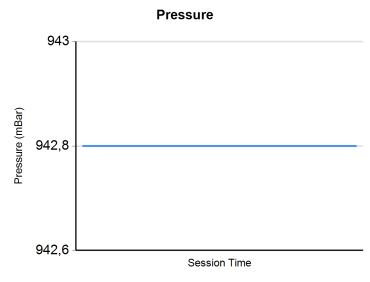


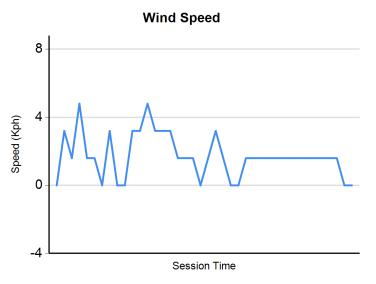


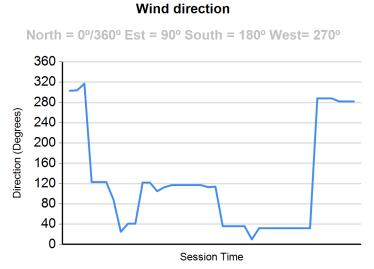
































Red Bull Ring
International GT Open
Free Practice - 1 - 2 - 3
Combined Results



Cls Nº	Entrant/Team	<u>Nat</u>	<u>Driver 1</u>	<u>Nat</u>	Driver 2	<u>Nat</u>	<u>Vehicle</u>	<u>Cat</u>	Cls	<u>Laps</u>	<u>FP1</u>		FP2		FP3		Best	Gap	Interval	Km/h
1 88	AF Corse	£	Gino Forgione	 #	Andrea Montermini	2	Ferrari 488 GT3 MY 2020	AM*	1	88	1:29.447	2	1:30.420	3	1:31.353	2 1:	29.447			174.1
2 54	CBRX by SPS	į.	Dexter Müller	 #	Yannick Mettler	4	Mercedes AMG GT3	PROAM	1	80	1:29.601	1	1:30.221	7	1:32.497	2 1::	29.601	0.154	0.154	173.8
3 23	Eastalent-Racing	Fig	Simon Reicher	TAN-	Christopher Haase	- E	Audi R8 LMS GT3 Evo II	PRO	1	39	1:29.823	1	1:29.666	9		1::	29.666	0.219	0.065	173.6
4 17	Team Motopark		Diego Menchaca	® × × × ×	Marcos Siebert	• ARG	Mercedes AMG GT3 2020	PRO	2	59	1:29.687	1	1:30.995	7		1::	29.687	0.240	0.021	173.6
5 69	Optimum Motorsport		Samuel De Haan		Charlie Fagg		McLaren 720S GT3	PRO	3	64	1:30.119	7	1:29.739	4		1::	29.739	0.292	0.052	173.5
6 38	Kessel Racing	# H	Nicolò Rosi	 #	Niccolò Schirò	≦	Ferrari 296 GT3	PROAM	2	76	1:30.310	3	1:29.968	2	1:30.647	1 1::	29.968	0.521	0.229	173.1
7 66	Greystone GT		Stewart Proctor		Lewis Proctor		McLaren 720S GT3	PROAM	3	93	1:30.044	9	1:30.485	5	1:31.345	2 1:	30.044	0.597	0.076	172.9
8 777	Olimp Racing	3	Marcin Jedliński	J. O.	Karol Basz	Pol	Audi R8 LMS 2018	PROAM	4	81	1:30.189	2	1:30.049	2	1:30.532	1 1:	30.049	0.602	0.005	172.9
9 91	Team Baron Motorsport	Lia Lia	Ernst Kirchmayr	TUK	Philipp Baron	TUA	Ferrari 488 GT3 Evo	AM	2	86	1:30.236	1	1:30.552	2	1:30.084	1 1:	30.084	0.637	0.035	172.8
10 51	AF Corse	É	Nicola Marinangeli	€	Riccardo Agostini	≦	Ferrari 296 GT3	PRO	4	61	1:30.213	2	1:30.334	2		1:	30.213	0.766	0.129	172.6
11 25	AF Corse	Ē	Alessandro Cozzi	£	Giorgio Sernagiotto	É	Ferrari 296 GT3	AM*	3	77	1:30.569	2	1:30.223	7	1:31.187	3 1:	30.223	0.776	0.010	172.6
12 911	GetSpeed	=	Axel Blom	- E	Steve Jans	Ě	Mercedes AMG GT3 2023	PROAM	5	83	1:30.269	2	1:30.942	3	1:30.398	1 1:	30.269	0.822	0.046	172.5
13 61	AF Corse	É	Jean-Claude Saada	S S S	Conrad Grunewald	VSD	Ferrari 488 GT3 MY 2020	AM*	4	90	1:30.282	7	1:30.834	9	1:33.058	1 1:	30.282	0.835	0.013	172.4
14 65	Team Motopark	=	Heiko Neumann	DEU	Timo Rumpfkeil	DEO	Mercedes AMG GT3 2020	AM	5	77	1:30.882	2	1:31.154	2	1:30.377	1 1:	30.377	0.930	0.095	172.3
15 84	Altitude Racing by Optimum Motorsport		Andrew Gilbert		Fran Rueda	<u>®</u>	McLaren 720S GT3	PROAM	6	62	1:31.239	2	1:30.485	8	1:31.399	5 1:	30.485	1.038	0.108	172.1
16 27	AF Corse	É	Marco Pulcini	€	Eddie Cheever III	€	Ferrari 296 GT3	PROAM	7	78	1:30.506	1	1:30.635	1	1:30.822	1 1:	30.506	1.059	0.021	172.0
17 20	SPS Automotive Performance	2	Reece Barr	호	Mikaeel Pitamber	Z A	Mercedes AMG GT3	PRO	5	61	1:30.612	2	1:31.441	7		1:	30.612	1.165	0.106	171.8
18 6	GetSpeed	<u> </u>	Anthony Bartone	- SS	Aaron Walker		Mercedes AMG GT3 2023	PRO	6	64	1:30.919	1	1:30.663	7		1:	30.663	1.216	0.051	171.7
19 8	Il Barone Rampante	Ē	Giuseppe Cipriani	≜			Lamborghini Huracan GT3 EVO	AM	6	57	1:30.963	3	1:32.085	8	1:30.667	1 1:	30.667	1.220	0.004	171.7
20 63	Oregon Team	£	Pierre Louis Chovet	FRA	Maximilian Paul	nea nea	Lamborghini Huracan GT3 EVO2	PRO	7	64	1:30.864	8	1:30.785	1		1:	30.785	1.338	0.118	171.5
21 786	GetSpeed	-	Kiki Sak Nana	ž	Adam Osieka	100	Mercedes AMG GT3 2023	AM	7	90	1:31.716	2	1:30.829	1	1:31.079	5 1:	30.829	1.382	0.044	171.4
22 19	Oregon Team	Ē	Pietro Perolini	É	Daan Arrow	g g	Lamborghini Huracan GT3 EVO2	PRO	8	69	1:31.253	9	1:31.085	9		1:	31.085	1.638	0.256	170.9
23 33	Bonaldi Motorsport	ē	Miloš Pavlović	88	Sanporn Jao-Javanil	₹	Lamborghini Huracan GT3 EVO2	PROAM	8	77	1:31.961	1	1:31.198	2	1:32.817	1 1:	31.198	1.751	0.113	170.7
24 5	Olimp Racing	2	Stanislaw Jedliński	Į.	Krystian Korzeniowski	ğ	Ferrari 296 GT3	AM	8	73	1:32.379	2	1:32.330	4	1:31.496	2 1:	31.496	2.049	0.298	170.2
25 007	Street-Art Racing	ū.	Jahid Fazal-Karim	A SA	Pascal Bachmann	#	Aston Martin GT3 AMR MY2019	AM	9	85	1:32.751	1	1:33.507	1	1:32.675	2 1:	32.675	3.228	1.179	168.0

* PENALTIES

CAR 786 TIME 1:32.162 DELETED TRACK LIMITS AT T 10 + NEXT LAP

CAR 61 TIME 1:31.521 DELETED TRACK LIMITS AT T 10 + NEXT LAP

CAR 84 TIME 1:32.398 DELETED TRACK LIMITS AT T 9

CAR 66 TIME 1:30.816 DELETED TRACK LIMITS AT T 10 + NEXT LAP

CAR 51 TIME 14:10:58.475 DELETED TRACK LIMITS AT T 10 + NEXT LAP

CAR 88 TIME 1:33.255 DELETED TRACK LIMITS AT T 10 + NEXT LAP

CAR 33 TIME 1:35.335 DELETED TRACK LIMITS AT T10 + NEXT LAP

CAR 25 TIME 1:40.149 DELETED TRACK LIMITS AT T 9

Published at:....

Race Director: Neus Santamaría Sanromà

DPB-0819-ESP/CAT

Timekeeper:

Luis García JOB-1605-ESP/M





















Red Bull Ring



	International GT Open
	Free Practice - 1 - 2 - 3
Red Bull Ring 4.326 m.	Combined Results
CAR SC TIME 1:25 OF 1 DEL	ETED TRACK LIMITS AT TO

CAR 66 TIME 1:35.954 DELETED TRACK LIMITS AT T 9 CAR 91 TIME 1:31.337 DELETED TRACK LIMITS AT T 10 CAR 8 TIME 1:33.892 DELETED TRACK LIMITS AT T 9 CAR 27 TIME 1:32.731 DELETED TRACK LIMITS AT T 9 CAR 84 TIME 1:30.525 DELETED TRACK LIMITS AT T 10 + NEXT LAP CAR 20 TIME 1:33.594 DELETED TRACK LIMITS AT T 9 CAR 786 TIME 1:31.450 DELETED TRACK LIMITS AT T 9 CAR 23 TIME 2:46.579 DELETED TRACK LIMITS AT T 6 CAR 27 TIME 1:32.634 DELETED TRACK LIMITS AT T 9 CAR 911 TIME 1:31.146 DELETED TRACK LIMITS AT T 9 CAR 63 TIME 1:31.258 DELETED TRACK LIMITS AT T 10 + NEXT LAP CAR 66 TIME 1:30.917 DELETED TRACK LIMITS AT T 9 CAR 54 TIME 1:35.535 DELETED TRACK LIMITS AT T 9 CAR 20 TIME 1:32.090 DELETED TRACK LIMITS AT T 10 + NEXT LAP CAR 88 TIME 1:32.863 DELETED TRACK LIMITS AT T 10 + NEXT LAP CAR 27 TIME 1:39.065 DELETED TRACK LIMITS AT T 9 CAR 65 TIME 1:33.323 DELETED TRACK LIMITS AT T 10 + NEXT LAP CAR 84 TIME 1:35.375 DELETED TRACK LIMITS AT T 9 CAR 007 TIME 1:33.295 DELETED TRACK LIMITS AT T 9 CAR 23 TIME 1:30.019 DELETED TRACK LIMITS AT T 10 + NEXT LAP CAR 27 TIME 1:32.139 DELETED TRACK LIMITS AT T 9 CAR 33 TIME 1:36.247 DELETED TRACK LIMITS AT T 9 CAR 51 TIME 1:31.017 DELETED TRACK LIMITS AT T 10 + NEXT LAP CAR 5 TIME 1:30.530 DELETED TRACK LIMITS AT T 9 CAR 54 TIME 1:35.108 DELETED TRACK LIMITS AT T 9 CAR 66 TIME 1:29.795 DELETED TRACK LIMITS AT T 6 CAR 66 TIME 1:30.359 DELETED TRACK LIMITS AT T 9 CAR 91 TIME 1:31.317 DELETED TRACK LIMITS AT T 9 CAR 25 TIME 1:33.062 DELETED TRACK LIMITS AT T 10 + NEXT LAP

Published at:....

CAR 65 TIME 1:31.718 DELETED TRACK LIMITS AT 9 CAR 84 TIME 1:31,759 DELETED TRACK LIMITS AT T 9

CAR 38 TIME 1:32.721 DELETED TRACK LIMITS AT T 9 CAR 20 TIME 1:31.513 DELETED TRACK LIMITS AT T 6

CAR 33 TIME 1:33.912 DELETED TRACK LIMITS AT T 10 + NEXT LAP CAR 51 TIME 1:31.282 DELETED TRACK LIMITS AT T 10 + NEXT LAP

Race Director:

Neus Santamaría Sanromà

DPB-0819-ESP/CAT













Timekeeper:





JOB-1605-ESP/M



Luis García



Red Bull Ring International GT Open Free Practice - 1 - 2 - 3



CAR 84 TIME 1:33.274 DELETED TRACK LIMITS AT T 9

CAR 61 TIME 1:34.318 DELETED TRACK LIMITS AT T 9

CAR 19 TIME 1:31.160 DELETED TRACK LIMITS AT T 10 + NEXT LAP

CAR 61 TIME 1:31.382 DELETED TRACK LIMITS AT T 10 + NEXT LAP

CAR 8 TIME 1:31.801 DELETED TRACK LIMITS AT T 9

CAR 786 TIME 1:31.416 DELETED TRACK LIMITS AT T 9

CAR 19 TIME 1:32.635 DELETED TRACK LIMITS AT T 9

CAR 777 TIME 1:31.461 DELETED TRACK LIMITS AT T 9

CAR 20 TIME 1:32.429 DELETED TRACK LIMITS AT T 10 + NEXT LAP

CAR 8 TIME 1:33.096 DELETED TRACK LIMITS AT T 9

CAR 88 TIME 1:32.858 DELETED TRACK LIMITS AT T 9

CAR 786 TIME 1:32.291 DELETED TRACK LIMITS AT T 10 + NEXT LAP

CAR 54 TIME 1:30.816 DELETED TRACK LIMITS AT T10 + NEXT LAP

CAR 61 TIME 1:33.725 DELETED TRACK LIMITS AT T 9

CAR 63 TIME 2:45.160 DELETED TRACK LIMITS AT T 10 + NEXT LAP

CAR 911 TIME 1:31,428 DELETED TRACK LIMITS AT T 9

CAR 786 TIME 1:31.207 DELETED TRACK LIMITS AT T 9

CAR 19 TIME 1:31.454 DELETED TRACK LIMITS AT T 10 + NEXT LAP

CAR 20 TIME 1:32.096 DELETED TRACK LIMITS AT T 9

CAR 8 TIME 1:32.103 DELETED TRACK LIMITS AT T 9

CAR 25 TIME 1:33.053 DELETED TRACK LIMITS AT T 10 + NEXT LAP

CAR 007 TIME 1:40.364 DELETED TRACK LIMITS AT T 9

CAR 777 TIME 1:34.718 DELETED TRACK LIMITS AT T 9

CAR 5 TIME 1:31.344 DELETED TRACK LIMITS AT T 10 + NEXT LAP

CAR 777 TIME 1:32.740 DELETED TRACK LIMITS AT T 9

CAR 33 TIME 1:43.062 DELETED TRACK LIMITS AT T 9

CAR 786 TIME 1:30.997 DELETED TRACK LIMITS AT T 9

CAR 69 TIME 1:29.886 DELETED TRACK LIMITS AT T 9

CAR 61 TIME 1:35.021 DELETED TRACK LIMITS AT T 9

CAR 6 TIME 1:32.258 DELETED TRACK LIMITS AT T 10 + NEXT LAP

CAR 65 TIME 1:31.109 DELETED TRACK LIMITS AT T 9

CAR 27 TIME 1:38.705 DELETED TRACK LIMITS AT T 9

CAR 786 TIME 1:30.976 DELETED TRACK LIMITS AT T 10 + NEXT LAP

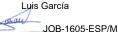
CAR 25 TIME 1:31.155 DELETED TRACK LIMITS AT T 9

CAR 25 TIME 1:32.579 DELETED TRACK LIMITS AT T 9

Published at:....

Neus Santamaría Sanromà Race Director:

DPB-0819-ESP/CAT





















Red Bull Ring



	International GT Open Free Practice - 1 - 2 - 3
Red Bull Ring 4.326 m.	Combined Results
	ETED TRACK LIMITS AT T 1

CAR 84 TIME 1:31.713 DELETED TRACK LIMITS AT T 9 CAR 8 TIME 1:31.600 DELETED TRACK LIMITS AT T 9 CAR 6 TIME 1:32.717 DELETED TRACK LIMITS AT T 9 CAR 777 TIME 1:35.947 DELETED TRACK LIMITS AT T 1 CAR 54 TIME 1:33.374 DELETED TRACK LIMITS AT T 9 CAR 54 TIME 1:31.352 DELETED TRACK LIMITS AT T 10 + NEXT LAP CAR 19 TIME 1:33.571 DELETED TRACK LIMITS AT T 9 CAR 777 TIME 1:33,412 DELETED TRACK LIMITS AT T 9 CAR 786 TIME 1:31.064 DELETED TRACK LIMITS AT T 9 CAR 911 TIME 1:30.897 DELETED TRACK LIMITS AT T 9 CAR 27 TIME 1:32.019 DELETED TRACK LIMITS AT T 9 CAR 63 TIME 1:31.016 DELETED TRACK LIMITS AT T 10 + NEXT LAP CAR 25 TIME 1:30.786 DELETED TRACK LIMITS AT T 1 CAR 007 TIME 1:32.983 DELETED TRACK LIMITS AT T 9 CAR 27 TIME 1:31.655 DELETED TRACK LIMITS AT T 9 CAR 65 TIME 1:30.929 DELETED TRACK LIMITS AT T9 CAR 786 TIME 1:31.169 DELETED TRACK LIMITS AT T 9 CAR 51 TIME 1:30.928 DELETED TRACK LIMITS AT T 9 CAR 51 TIME 1:30.763 DELETED TRACK LIMITS AT T 10 + NEXT LAP CAR 777 TIME 1:33.757 DELETED TRACK LIMITS AT T 9 CAR 66 TIME 3:36.368 DELETED TRACK LIMITS AT T 10 + NEXT LAP CAR 911 TIME 1:41.108 DELETED TRACK LIMITS AT T 9 CAR 27 TIME 1:33.069 DELETED TRACK LIMITS AT T 9 CAR 27 TIME 1:31.291 DELETED TRACK LIMITS AT T 9 CAR 27 TIME 1:31.756 DELETED TRACK LIMITS AT T 9 CAR 007 TIME 1:34.836 DELETED TRACK LIMITS AT T 9 CAR 777 TIME 1:30.016 DELETED TRACK LIMITS AT T 9 CAR 007 TIME 1:34.610 DELETED TRACK LIMITS AT T 9 CAR 38 TIME 1:32.103 DELETED TRACK LIMITS AT T 9 CAR 88 TIME 1:32.428 DELETED TRACK LIMITS AT T 10 + NEXT LAP CAR 63 TIME 1:31.201 DELETED TRACK LIMITS AT T 9 CAR 25 TIME 1:37.059 DELETED TRACK LIMITS AT T 1

CAR 911 TIME 1:31.037 DELETED TRACK LIMITS AT T 1 Published at:....

CAR 91 TIME 1:29.834 DELETED TRACK LIMITS AT T 9

Race Director:

Neus Santamaría Sanromà

DPB-0819-ESP/CAT













Timekeeper:





Luis García





Red Bull Ring International GT Open Free Practice - 1 - 2 - 3



Red Bull Ring 4.326 m. Combined Results
CAR 54 TIME 1:34.483 DELETED TRACK LIMITS AT T 9
CAR 786 TIME 1:35.762 DELETED TRACK LIMITS AT T 1
CAR 766 TIME 1:33.747 DELETED TRACK LIMITS AT T 9
CAR 777 TIME 1:32.184 DELETED TRACK LIMITS AT T 9
CAR 27 TIME 1:31.140 DELETED TRACK LIMITS AT T 1
CAR 25 TIME 1:30.312 DELETED TRACK LIMITS AT T 10 + NEXT LAP
CAR 84 TIME 3:11.740 DELETED TRACK LIMITS AT T 9
CAR 27 TIME 1:31.338 DELETED TRACK LIMITS AT T 9
CAR 88 TIME 1:32.316 DELETED TRACK LIMITS AT T 9
CAR 27 TIME 1:32.119 DELETED TRACK LIMITS AT T 9
CAR 777 TIME 1:29.714 DELETED TRACK LIMITS AT T 10 + NEXT LAP
CAR 8 TIME 1:31.739 DELETED TRACK LIMITS AT T 9
CAR 61 TIME 1:34.827 DELETED TRACK LIMITS AT T 9
CAR 777 TIME 1:29.663 DELETED TRACK LIMITS AT T 9
CAR 38 TIME 1:30.352 DELETED TRACK LIMITS AT T 9
CAR 007 TIME 1:32.489 DELETED TRACK LIMITS AT T 9
CAR 88 TIME 1:32.078 DELETED TRACK LIMITS AT T 9
CAR 91 TIME 1:32.623 DELETED TRACK LIMITS AT T 9
CAR 88 TIME 3:31.471 DELETED TRACK LIMITS AT T 9
CAR 8 TIME 1:32.446 DELETED TRACK LIMITS AT T 9
CAR 23 TIME 1:29.889 DELETED TRACK LIMITS AT T 9
CAR 84 TIME 1:33.272 DELETED TRACK LIMITS AT T 9
CAR 51 TIME 1:30.391 DELETED TRACK LIMITS AT T 9
CAR 777 TIME 1:33.893 DELETED TRACK LIMITS AT T 9
CAR 27 TIME 1:31.802 DELETED TRACK LIMITS AT T 9
CAR 63 TIME 1:30.654 DELETED TRACK LIMITS AT T 10 + NEXT LAP
CAR 88 TIME 1:31.986 DELETED TRACK LIMITS AT T 9

CAR 54 TIME 1:33.458 DELETED TRACK LIMITS AT T 9

CAR 23 TIME 1:29.766 DELETED TRACK LIMITS AT T 10 + NEXT LAP

CAR 51 TIME 1:31.078 DELETED TRACK LIMITS AT T 9

CAR 38 TIME 1:30.608 DELETED TRACK LIMITS AT T 9 CAR 27 TIME 1:30.890 DELETED TRACK LIMITS AT T 9 CAR 6 TIME 1:30.583 DELETED TRACK LIMITS AT T 9

CAR 84 TIME 1:32.966 DELETED TRACK LIMITS AT T 9

CAR 20 TIME 1:31.217 DELETED TRACK LIMITS AT T 10 + NEXT LAP

Published at:....

Race Director:

Neus Santamaría Sanromà

DPB-0819-ESP/CAT

Luis García Timekeeper: JOB-1605-ESP/M





















Red Bull Ring



International GT Open	
Free Practice - 1 - 2 - 3	
Red Bull Ring 4.326 m. Combined Results	
CAR 27 TIME 1:31.589 DELETED TRACK LIMITS AT T 9	
CAR 25 TIME 1:31.413 DELETED TRACK LIMITS AT T 9	
CAR 19 TIME 1:31.582 DELETED TRACK LIMITS AT T 9	
CAR 007 TIME 1:34 092 DELETED TRACK LIMITS AT T.9	

CAR 61 TIME 1:33.717 DELETED TRACK LIMITS AT T 9 CAR 19 TIME 1:31.226 DELETED TRACK LIMITS AT T 10 + NEXT LAP CAR 88 TIME 1:31.744 DELETED TRACK LIMITS AT T 9 CAR 88 TIME 1:31.725 DELETED TRACK LIMITS AT T 9 CAR 777 TIME 1:30.216 DELETED TRACK LIMITS AT 9 CAR 33 TIME 1:33.945 DELETED TRACK LIMITS AT T 9 CAR 38 TIME 1:30.604 DELETED TRACK LIMITS AT T 9 CAR 69 TIME 1:30.165 DELETED TRACK LIMITS AT T 9 CAR 23 TIME 1:30.448 DELETED TRACK LIMITS AT T 9 CAR 54 TIME 1:33.141 DELETED TRACK LIMITS AT T 9 CAR 69 TIME 1:29.901 DELETED TRACK LIMITS AT T 10 + NEXT LAP CAR 38 TIME 3:11.448 DELETED TRACK LIMITS AT T 9 CAR 38 TIME 1:30.724 DELETED TRACK LIMITS AT T 9 CAR 88 TIME 1:32.421 DELETED TRACK LIMITS AT T 10 + NEXT LAP CAR 20 TIME 1:32.339 DELETED TRACK LIMITS AT T 9 CAR 33 TIME 1:33.654 DELETED TRACK LIMITS AT T 9 CAR 51 TIME 1:32.060 DELETED TRACK LIMITS AT T 9 CAR 66 TIME 2:53.352 DELETED TRACK LIMITS AT T 9 CAR 25 TIME 1:31.611 DELETED TRACK LIMITS AT T 9 CAR 66 TIME 1:29.837 DELETED TRACK LIMITS AT T 1 CAR 27 TIME 1:32.064 DELETED TRACK LIMITS AT T 9 CAR 27 TIME 2:49.856 DELETED TRACK LIMITS AT T 9 CAR 786 TIME 1:33.019 DELETED TRACK LIMITS AT T 9 CAR 69 TIME 1:31,295 DELETED TRACK LIMITS AT T 9 CAR 8 TIME 1:30.936 DELETED TRACK LIMITS AT T 9 CAR 51 TIME 1:30.605 DELETED TRACK LIMITS AT T 9 CAR 777 TIME 1:31,986 DELETED TRACK LIMITS AT T 9 CAR 88 TIME 1:38.876 DELETED TRACK LIMITS AT T 9

CAR 65 TIME 2:42.999 DELETED TRACK LIMITS AT T 10 + NEXT LAP

CAR 786 TIME 1:31.103 DELETED TRACK LIMITS AT T 9

CAR 911 TIME 1:31.117 DELETED TRACK LIMITS AT T 9

Published at:....

Race Director:

Neus Santamaría Sanromà

DPB-0819-ESP/CAT

Timekeeper:

Luis García JOB-1605-ESP/M



















Red Bull Ring International GT Open Free Practice - 1 - 2 - 3 Combined Results



100 Juli Hing 10
CAR 911 TIME 1:31.267 DELETED TRACK LIMITS AT T 9
CAR 54 TIME 1:30.438 DELETED TRACK LIMITS AT T 9
CAR 38 TIME 1:30.659 DELETED TRACK LIMITS AT T 9
CAR 17 TIME 1:29.834 DELETED TRACK LIMITS AT T 9
CAR 33 TIME 1:35.190 DELETED TRACK LIMITS AT T 9
CAR 84 TIME 1:32:354 DELETED TRACK LIMITS AT T 9
CAR 786 TIME 1:30.790 DELETED TRACK LIMITS AT 9
CAR 88 TIME 1:36.027 DELETED TRACK LIMITS AT T 9
CAR 25 TIME 1:31.253 DELETED TRACK LIMITS AT T 9
CAR 911 TIME 1:31.986 DELETED TRACK LIMITS AT T 9
CAR 5 TIME 1:46.106 DELETED TRACK LIMITS AT T 9
CAR 54 TIME 2:40.353 DELETED TRACK LIMITS AT T 9
CAR 20 TIME 1:30.857 DELETED TRACK LIMITS AT T 9
CAR 20 TIME 1:31.488 DELETED TRACK LIMITS AT T 9
CAR 54 TIME 1:33.104 DELETED TRACK LIMITS AT T 9
CAR 19 TIME 1:31.569 DELETED TRACK LIMITS AT T 9
CAR 69 TIME 1:31.027 DELETED TRACK LIMITS AT T 9
CAR 84 TIME 1:31.842 DELETED TRACK LIMITS AT T 9
CAR 33 TIME 1:32.277 DELETED TRACK LIMITS AT T 9
CAR 786 TIME 1:31.925 DELETED TRACK LIMITS AT T 9
CAR 25 TIME 1:30.938 DELETED TRACK LIMITS AT T 9
CAR 66 TIME 1:30.207 DELETED TRACK LIMITS AT T 6
CAR 63 TIME 1:34.057 DELETED TRACK LIMITS AT T 9
CAR 27 TIME 1:30.786 DELETED TRACK LIMITS AT T 9
CAR 23 TIME 1:34.218 DELETED TRACK LIMITS AT T 6
CAR 54 TIME 1:30.584 DELETED TRACK LIMITS AT T 9
CAR 8 TIME 1:31.856 DELETED TRACK LIMITS AT T 9
CAR 25 TIME 5:08.477 DELETED TRACK LIMITS AT T 10 + NEXT LAP
CAR 51 TIME 3:32.916 DELETED TRACK LIMITS AT T TEAM MANAGERS CAR 19 REPORT TO RACE CONTROL IMMEDIATELY
CAR 25 TIME 1:33.685 DELETED TRACK LIMITS AT T 9
CAR 51 TIME 7:11.527 DELETED TRACK LIMITS AT T 10 + NEXT LAP
CAR 51 TIME 3:32.916 DELETED TRACK LIMITS AT T10 + NEXT LAP
CAR 33 TIME 1:35.331 DELETED TRACK LIMITS AT T 9
CAR 33 TIME 5:46.897 DELETED TRACK LIMITS AT T 10 + NEXT LAP
CAR 19 TIME 1:31.327 DELETED TRACK LIMITS AT T 9

Published at:....

Race Director: Neus Santamaría Sanromà

DPB-0819-ESP/CAT

Timekeeper:



JOB-1605-ESP/M

Luis García















Red Bull Ring



	International GT Open
	Free Practice - 1 - 2 - 3
Red Bull Ring 4.326 m.	Combined Results
CAR 25 TIME 1:21 294 DEI	ETED TRACK LIMITS AT TO

CAR 25 TIME 1:31.384 DELETED TRACK LIMITS AT T 9 CAR 38 TIME 1:32.531 DELETED TRACK LIMITS AT T 9 CAR 6 TIME 1:32.204 DELETED TRACK LIMITS AT 9 CAR 27 TIME 1:32.213 DELETED TRACK LIMITS AT T 9 CAR 69 TIME 1:32.348 DELETED TRACK LIMITS AT T 10 + NEXT LAP CAR 33 TIME 1:33.786 DELETED TRACK LIMITS AT T 9 CAR 8 TIME 1:30.901 DELETED TRACK LIMITS AT T 9 CAR 19 TIME 1:37.584 DELETED TRACK LIMITS AT T 1 CAR 25 TIME 1:32.570 DELETED TRACK LIMITS AT T 9 CAR 88 TIME 1:40.376 DELETED TRACK LIMITS AT T 9 CAR 88 TIME 1:36.233 DELETED TRACK LIMITS AT T 9 CAR 8 TIME 1:33.564 DELETED TRACK LIMITS AT T 9 CAR 54 TIME 1:32.509 DELETED TRACK LIMITS AT T 9 CAR 51 TIME 1:30.562 DELETED TRACK LIMITS AT T 9 CAR 19 TIME 1:31.165 DELETED TRACK LIMITS AT T 10 + NEXT LAP CAR 777 TIME 1:30.756 DELETED TRACK LIMITS AT T 9 CAR 23 TIME 1:29.651 DELETED TRACK LIMITS AT T 9 CAR 63 TIME 1:31.325 DELETED TRACK LIMITS AT T 9 CAR 777 TIME 1:30.278 DELETED TRACK LIMITS AT T 9 CAR 69 TIME 1:33.155 DELETED TRACK LIMITS AT T 10 + NEXT LAP CAR 20 TIME 1:31.112 DELETED TRACK LIMITS AT T 9 CAR 33 TIME 1:33.753 DELETED TRACK LIMITS AT T 9 CAR 6 TIME 1:31.911 DELETED TRACK LIMITS AT T 6 CAR 911 TIME 1:32.011 DELETED TRACK LIMITS AT T 9 CAR 84 TIME 1:32.534 DELETED TRACK LIMITS AT T 9 CAR 88 TIME 1:32.429 DELETED TRACK LIMITS AT T 10 + NEXT LAP CAR 6 TIME 1:32.176 DELETED TRACK LIMITS AT T 9 CAR 777 TIME 1:30.429 DELETED TRACK LIMITS AT T 9 CAR 65 TIME 7:39.196 DELETED TRACK LIMITS AT T 10 + NEXT LAP CAR 007 TIME 1:34.186 DELETED TRACK LIMITS AT T 9 CAR 27 TIME 1:30.592 DELETED TRACK LIMITS AT T 9 CAR 25 TIME 1:33.173 DELETED TRACK LIMITS AT T 9 CAR 25 TIME 1:33.653 DELETED TRACK LIMITS AT T 9 CAR 61 TIME 1:33.065 DELETED TRACK LIMITS AT T 9

Published at:....

Race Director: Neus Santamaría Sanromà

CAR 17 TIME 7:07.530 DELETED TRACK LIMITS AT T 10 + NEXT LAP

DPB-0819-ESP/CAT











Timekeeper:





JOB-1605-ESP/M





Luis García



Red Bull Ring



	International G1 Open
	Free Practice - 1 - 2 - 3
Red Bull Ring 4.326 m.	Combined Results
	-

CAR 27 TIME 1:30.615 DELETED TRACK LIMITS AT T 9 CAR 27 TIME 1:30.628 DELETED TRACK LIMITS AT T 9 CAR 6 TIME 1:31.634 DELETED TRACK LIMITS AT T 10 + NEXT LAP CAR 777 TIME 1:32.070 DELETED TRACK LIMITS AT T 9 CAR 33 TIME 2:48.202 DELETED TRACK LIMITS AT T 9 CAR 19 TIME 1:33.818 DELETED TRACK LIMITS AT T 9 CAR 33 TIME 1:33.964 DELETED TRACK LIMITS AT T 9 CAR 27 TIME 1:30.807 DELETED TRACK LIMITS AT T 10 + NEXT LAP CAR 38 TIME 1:32.128 DELETED TRACK LIMITS AT T 10 + NEXT LAP CAR 69 TIME 1:31.400 DELETED TRACK LIMITS AT T 9 CAR 91 TIME 1:31.710 DELETED TRACK LIMITS AT T 9 CAR 51 TIME 1:39.415 DELETED TRACK LIMITS AT T 9 CAR 20 TIME 1:31.169 DELETED TRACK LIMITS AT T 9 CAR 911 TIME 1:30.225 DELETED TRACK LIMITS AT T 9 CAR 54 TIME 14:22.628 DELETED TRACK LIMITS AT T 10 + NEXT LAP CAR 777 TIME 1:32.858 DELETED TRACK LIMITS AT T 1 CAR 33 TIME 1:33.396 DELETED TRACK LIMITS AT T 9 CAR 25 TIME 1:32.394 DELETED TRACK LIMITS AT T 10 + NEXT LAP CAR 51 TIME 1:34.974 DELETED TRACK LIMITS AT T 9 CAR 91 TIME 1:36.369 DELETED TRACK LIMITS AT T 9 CAR 69 TIME 1:30.004 DELETED TRACK LIMITS AT T 10 + NEXT LAP CAR 25 TIME 1:31.919 DELETED TRACK LIMITS AT T 1 CAR 84 TIME 2:13.196 DELETED TRACK LIMITS AT T 9 CAR 20 TIME 1:33.126 DELETED TRACK LIMITS AT T 1 CAR 007 TIME 1:33.313 DELETED TRACK LIMITS AT T 9 CAR 5 TIME 1:37.169 DELETED TRACK LIMITS AT T 9 CAR 20 TIME 1:34.447 DELETED TRACK LIMITS AT T 9 CAR 33 TIME 1:34.367 DELETED TRACK LIMITS AT T 9 CAR 007 TIME 1:37.165 DELETED TRACK LIMITS AT T 9 CAR 911 TIME 1:30.689 DELETED TRACK LIMITS AT T 10 + NEXT LAP

CAR 786 TIME 1:31.085 DELETED TRACK LIMITS AT T 9

CAR 65 TIME 7:09.455 DELETED TRACK LIMITS AT T 9

CAR 54 TIME 1:31.442 DELETED TRACK LIMITS AT T 10 + NEXT LAP

CAR 20 TIME 1:30.852 DELETED TRACK LIMITS AT T 9

CAR 27 TIME 1:30.963 DELETED TRACK LIMITS AT T 9

Published at:....

Race Director: Neus Santamaría Sanromà

DPB-0819-ESP/CAT

Luis García Timekeeper: JOB-1605-ESP/M





















Red Bull Ring International GT Open Free Practice - 1 - 2 - 3



CAR 38 TIME 1:32.225 DELETED TRACK LIMITS AT T 10 + NEXT LAP

CAR 51 TIME 1:31.574 DELETED TRACK LIMITS AT T 9

CAR 007 TIME 1:34.139 DELETED TRACK LIMITS AT T 9

CAR 88 TIME 1:32.967 DELETED TRACK LIMITS AT T 10 + NEXT LAP

CAR 33 TIME 1:33.754 DELETED TRACK LIMITS AT T 9

CAR 33 TIME 1:33.945 DELETED TRACK LIMITS AT T 10 + NEXT LAP

CAR 19 TIME 1:33.527 DELETED TRACK LIMITS AT T 10 + NEXT LAP

CAR 20 TIME 1:30.785 DELETED TRACK LIMITS AT T 9

CAR 5 TIME 1:40.554 DELETED TRACK LIMITS AT T 9

CAR 65 TIME 1:32.153 DELETED TRACK LIMITS AT T 10 + NEXT LAP

CAR 33 TIME 1:33.963 DELETED TRACK LIMITS AT T 9

CAR 65 TIME 1:32.198 DELETED TRACK LIMITS AT T 9

CAR 6 TIME 1:31.354 DELETED TRACK LIMITS AT T 10 + NEXT LAP

CAR 69 TIME 1:31.114 DELETED TRACK LIMITS AT T 9

CAR 777 TIME 1:35.316 DELETED TRACK LIMITS AT T 9

CAR 63 TIME 4:16,272 DELETED TRACK LIMITS AT T 9

CAR 19 TIME 1:33.298 DELETED TRACK LIMITS AT T 9

CAR 786 TIME 2:42.187 DELETED TRACK LIMITS AT T 10 + NEXT LAP

CAR 54 TIME 1:30.799 DELETED TRACK LIMITS AT T 10 + NEXT LAP

CAR 38 TIME 1:32.254 DELETED TRACK LIMITS AT T 9

CAR 51 TIME 1:30.179 DELETED TRACK LIMITS AT T 9

CAR 27 TIME 1:30.964 DELETED TRACK LIMITS AT T 1

CAR 51 TIME 1:29.950 DELETED TRACK LIMITS AT T 10 + NEXT LAP

CAR 33 TIME 1:33,868 DELETED TRACK LIMITS AT T 9

CAR 5 TIME 1:37.879 DELETED TRACK LIMITS AT T 9

CAR 54 TIME 1:30.988 DELETED TRACK LIMITS AT T 9

CAR 8 TIME 1:31.680 DELETED TRACK LIMITS AT T 9

CAR 38 TIME 1:32.496 DELETED TRACK LIMITS AT T 9

CAR 23 TIME 1:33.482 DELETED TRACK LIMITS AT T 9

CAR 63 TIME 1:31.014 DELETED TRACK LIMITS AT T 9

CAR 25 TIME 1:32.116 DELETED TRACK LIMITS AT T 10 + NEXT LAP

CAR 19 TIME 1:32.853 DELETED TRACK LIMITS AT T 9

CAR 61 TIME 1:32.935 DELETED TRACK LIMITS AT T 9

CAR 777 TIME 3:53.421 DELETED TRACK LIMITS AT T 9

CAR 25 TIME 1:32.294 DELETED TRACK LIMITS AT T 9

Published at:....

Race Director:

Neus Santamaría Sanromà

DPB-0819-ESP/CAT





















Red Bull Ring International GT Open Free Practice - 1 - 2 - 3



Red Bull Ring 4.326 m. Combined Results
CAR 27 TIME 1:33.863 DELETED TRACK LIMITS AT T 9
CAR 777 TIME 1:32.066 DELETED TRACK LIMITS AT T 9
CAR 19 TIME 1:39.727 DELETED TRACK LIMITS AT T 9
CAR 6 TIME 1:31.586 DELETED TRACK LIMITS AT T 10 + NEXT LAP
CAR 911 TIME 1:32.126 DELETED TRACK LIMITS AT T 9
CAR 19 TIME 1:33.102 DELETED TRACK LIMITS AT T 9
CAR 27 TIME 1:30.259 DELETED TRACK LIMITS AT T 1
CAR 65 TIME 1:32.823 DELETED TRACK LIMITS AT T 9
CAR 17 TIME 1:31.002 DELETED TRACK LIMITS AT T 9
CAR 27 TIME 1:32.404 DELETED TRACK LIMITS AT T 9
CAR 19 TIME 1:32.717 DELETED TRACK LIMITS AT T 9
CAR 69 TIME 1:31.273 DELETED TRACK LIMITS AT T 1
CAR 911 TIME 1:31.814 DELETED TRACK LIMITS AT T 9
CAR 8 TIME 3:21.073 DELETED TRACK LIMITS AT T 10 + NEXT LAP
CAR 33 TIME 3:21.284 DELETED TRACK LIMITS AT T 9
CAR 63 TIME 1:31.278 DELETED TRACK LIMITS AT T 9
CAR 6 TIME 1:32.646 DELETED TRACK LIMITS AT T 9
CAR 33 TIME 1:33.968 DELETED TRACK LIMITS AT T 10 + NEXT LAP
CAR 65 TIME 1:31.230 DELETED TRACK LIMITS AT T 9
CAR 19 TIME 1:34.003 DELETED TRACK LIMITS AT T 9
CAR 69 TIME 1:30.798 DELETED TRACK LIMITS AT T 9
CAR 51 TIME 1:36.633 DELETED TRACK LIMITS AT T 9
CAR 51 TIME 1:31.494 DELETED TRACK LIMITS AT T 9
CAR 007 TIME 1:35.842 DELETED TRACK LIMITS AT T 9
CAR 17 TIME 1:31.174 DELETED TRACK LIMITS AT T 9
CAR 63 TIME 1:31.558 DELETED TRACK LIMITS AT T 10 + NEXT LAP

CAR 777 TIME 1:30.216 DELETED TRACK LIMITS AT T 9

CAR 61 TIME 1:33.204 DELETED TRACK LIMITS AT T 9

CAR 33 TIME 1:32.824 DELETED TRACK LIMITS AT T 9

CAR 25 TIME 1:32.023 DELETED TRACK LIMITS AT T 9

CAR 88 TIME 1:31.202 DELETED TRACK LIMITS AT T 9

CAR 8 TIME 1:31.571 DELETED TRACK LIMITS AT T 10 + NEXT LAP

CAR 6 TIME 1:32.389 DELETED TRACK LIMITS AT T 9

CAR 911 TIME 1:30.861 DELETED TRACK LIMITS AT T 9

CAR 65 TIME 1:34.247 DELETED TRACK LIMITS AT T 9

Published at:....

Race Director:

Neus Santamaría Sanromà

DPB-0819-ESP/CAT















JOB-1605-ESP/M

Luis García







Red Bull Ring



	International GT Open
	Free Practice - 1 - 2 - 3
	Combined Results
CAR 65 TIME 1:21 112 DEL	ETED TRACK LIMITS AT TO

CAR 65 TIME 1:31.112 DELETED TRACK LIMITS AT T 9 CAR 51 TIME 1:30.529 DELETED TRACK LIMITS AT T 9 CAR 27 TIME 1:34,771 DELETED TRACK LIMITS AT T 9 CAR 33 TIME 1:33.275 DELETED TRACK LIMITS AT T 9 CAR 25 TIME 1:32.117 DELETED TRACK LIMITS AT T 10 + NEXT LAP CAR 61 TIME 1:32.971 DELETED TRACK LIMITS AT T 9 CAR 69 TIME 1:30.712 DELETED TRACK LIMITS AT T 9 CAR 17 TIME 1:31.248 DELETED TRACK LIMITS AT T 9 CAR 33 TIME 1:30.827 DELETED TRACK LIMITS AT T 10 + NEXT LAP CAR 69 TIME 1:31.155 DELETED TRACK LIMITS AT T 1 CAR 20 TIME 1:31.831 DELETED TRACK LIMITS AT T 10 + NEXT LAP CAR 007 TIME 2:06.889 DELETED TRACK LIMITS AT T 9 CAR 66 TIME 1:31.740 DELETED TRACK LIMITS AT T 9 CAR 61 TIME 1:34.303 DELETED TRACK LIMITS AT T 9 CAR 51 TIME 5:25.027 DELETED TRACK LIMITS AT T 10 + NEXT LAP CAR 25 TIME 1:32.267 DELETED TRACK LIMITS AT T 9 CAR 69 TIME 1:30.892 DELETED TRACK LIMITS AT T 9 CAR 007 TIME 1:37.447 DELETED TRACK LIMITS AT T 10 + NEXT LAP CAR 25 TIME 1:31.851 DELETED TRACK LIMITS AT T 9 CAR 63 TIME 1:31.926 DELETED TRACK LIMITS AT T 9 CAR 69 TIME 1:31.002 DELETED TRACK LIMITS AT T 9 CAR 786 TIME 1:32.288 DELETED TRACK LIMITS AT T 9 CAR 23 TIME 1:32.502 DELETED TRACK LIMITS AT T 10 + NEXT LAP CAR 19 TIME 1:34.249 DELETED TRACK LIMITS AT T 9 CAR 6 TIME 1:30.912 DELETED TRACK LIMITS AT T 10 + NEXT LAP CAR 25 TIME 1:32.548 DELETED TRACK LIMITS AT T 9 CAR 38 TIME 1:31.914 DELETED TRACK LIMITS AT T 9 CAR 27 TIME 1:34.232 DELETED TRACK LIMITS AT T 9 CAR 777 TIME 1:32.289 DELETED TRACK LIMITS AT T 9 CAR 33 TIME 1:32.197 DELETED TRACK LIMITS AT T 9 CAR 17 TIME 1:31.113 DELETED TRACK LIMITS AT T 10 + NEXT LAP CAR 88 TIME 1:30.790 DELETED TRACK LIMITS AT T 9 CAR 20 TIME 1:34.053 DELETED TRACK LIMITS AT T 9

Published at:....

CAR 6 TIME 1:31.749 DELETED TRACK LIMITS AT T 9

Race Director: Neus Santamaría Sanromà

CAR 786 TIME 1:32.171 DELETED TRACK LIMITS AT T 10 + NEXT LAP

DPB-0819-ESP/CAT









Luis García



JOB-1605-ESP/M









Red Bull Ring



	International GT Open
	Free Practice - 1 - 2 - 3
Red Bull Ring 4.326 m.	Combined Results
	ETER TRACK 11 41 TO AT T A

CAR 84 TIME 1:32.872 DELETED TRACK LIMITS AT T 9 CAR 91 TIME 1:31.802 DELETED TRACK LIMITS AT T 9 CAR 61 TIME 1:32.877 DELETED TRACK LIMITS AT T 9 CAR 69 TIME 1:31.041 DELETED TRACK LIMITS AT T 9 CAR 5 TIME 1:30.839 DELETED TRACK LIMITS AT T 10 + NEXT LAP CAR 51 TIME 1:31.669 DELETED TRACK LIMITS AT T 10 + NEXT LAP CAR 19 TIME 2:58.286 DELETED TRACK LIMITS AT T 9 CAR 61 TIME 1:33.502 DELETED TRACK LIMITS AT T 9 CAR 51 TIME 1:30,464 DELETED TRACK LIMITS AT T 9 CAR 17 TIME 1:30.442 DELETED TRACK LIMITS AT T 10 + NEXT LAP CAR 65 TIME 1:30.872 DELETED TRACK LIMITS AT T 9 CAR 63 TIME 1:30.499 DELETED TRACK LIMITS AT T 10 + NEXT LAP CAR 84 TIME 1:33,230 DELETED TRACK LIMITS AT T 9 CAR 91 TIME 1:31.469 DELETED TRACK LIMITS AT T 9 CAR 63 TIME 1:31.617 DELETED TRACK LIMITS AT T 9 CAR 20 TIME 1:31.144 DELETED TRACK LIMITS AT T 9 CAR 6 TIME 1:31.340 DELETED TRACK LIMITS AT T 9 CAR 17 TIME 1:30.557 DELETED TRACK LIMITS AT T 10 + NEXT LAP CAR 33 TIME 1:32.012 DELETED TRACK LIMITS AT T 9 CAR 777 TIME 1:32.333 DELETED TRACK LIMITS AT T 9 CAR 54 TIME 1:34.437 DELETED TRACK LIMITS AT T 9 CAR 51 TIME 1:31.221 DELETED TRACK LIMITS AT T 10 + NEXT LAP CAR 20 TIME 1:31.898 DELETED TRACK LIMITS AT T 9 CAR 91 TIME 1:30.876 DELETED TRACK LIMITS AT T 10 + NEXT LAP CAR 65 TIME 1:31.108 DELETED TRACK LIMITS AT T 9 CAR 17 TIME 1:30.587 DELETED TRACK LIMITS AT T 10 + NEXT LAP CAR 69 TIME 1:30.428 DELETED TRACK LIMITS AT T 9 CAR 63 TIME 1:30.596 DELETED TRACK LIMITS AT T 10 + NEXT LAP

CAR 84 TIME 1:33.235 DELETED TRACK LIMITS AT T 9

CAR 63 TIME 1:30.596 DELETED TRACK LIMITS AT T 9

CAR 6 TIME 1:31.881 DELETED TRACK LIMITS AT T 9

CAR 38 TIME 1:30.803 DELETED TRACK LIMITS AT T 10 + NEXT LAP

CAR 5 TIME 1:30.213 DELETED TRACK LIMITS AT T 10 + NEXT LAP

CAR 8 TIME 1:32.280 DELETED TRACK LIMITS AT T 9

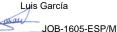
CAR 007 TIME 1:36.157 DELETED TRACK LIMITS AT T 9

Published at:....

Race Director:

Neus Santamaría Sanromà

DPB-0819-ESP/CAT























Red Bull Ring International GT Open



Free Practice - 1 - 2 - 3 4.326 m. Combined Results

CAR 20 TIME 1:31.567 DELETED TRACK LIMITS AT T 10 + NEXT LAP

CAR 33 TIME 1:31.288 DELETED TRACK LIMITS AT T 9

CAR 51 TIME 1:36.095 DELETED TRACK LIMITS AT T 10 + NEXT LAP

CAR 51 TIME 1:30.886 DELETED TRACK LIMITS AT T 9

CAR 61 TIME 1:32.830 DELETED TRACK LIMITS AT T 9

CAR 19 TIME 1:33.982 DELETED TRACK LIMITS AT T 9

CAR 88 TIME 3:33.471 DELETED TRACK LIMITS AT T 10 + NEXT LAP

CAR 66 TIME 2:41.340 DELETED TRACK LIMITS AT T 9

CAR 27 TIME 1:33.599 DELETED TRACK LIMITS AT T 9

CAR 65 TIME 1:30.992 DELETED TRACK LIMITS AT T 9

CAR 19 TIME 1:32.078 DELETED TRACK LIMITS AT T 10 + NEXT LAP

CAR 88 TIME 1:30.584 DELETED TRACK LIMITS AT T 9

CAR 33 TIME 1:32.641 DELETED TRACK LIMITS AT T 9

CAR 38 TIME 1:31.072 DELETED TRACK LIMITS AT T 10 + NEXT LAP

CAR 8 TIME 1:32.274 DELETED TRACK LIMITS AT T 9

CAR 17 TIME 1:29.927 DELETED TRACK LIMITS AT T 10 + NEXT LAP

CAR 51 TIME 1:37.196 DELETED TRACK LIMITS AT T 10 + NEXT LAP

CAR 61 TIME 1:32.512 DELETED TRACK LIMITS AT T 9

CORRECTION CAR 51 TIME 1:37.196 DELETED TRACK LIMITS AT T 1

CAR 65 TIME 1:30.873 DELETED TRACK LIMITS AT T 9

CAR 786 TIME 4:10.003 DELETED TRACK LIMITS AT T 10 + NEXT LAP

CAR 33 TIME 1:32.313 DELETED TRACK LIMITS AT T 9

CAR 69 TIME 3:24.388 DELETED TRACK LIMITS AT T 10 + NEXT LAP

CAR 19 TIME 1:33,211 DELETED TRACK LIMITS AT T 9

CAR 25 TIME 1:30.857 DELETED TRACK LIMITS AT T 9

CAR 33 TIME 1:34.793 DELETED TRACK LIMITS AT T 10 + NEXT LAP

CAR 6 TIME 1:31.884 DELETED TRACK LIMITS AT T 9

CAR 19 TIME 1:32.128 DELETED TRACK LIMITS AT T 10 + NEXT LAP

CAR 65 TIME 1:31.295 DELETED TRACK LIMITS AT T 9

CAR 91 TIME 1:31.324 DELETED TRACK LIMITS AT T 9

CAR 786 TIME 1:35.244 DELETED TRACK LIMITS AT T 10 + NEXT LAP

CAR 61 TIME 1:31.747 DELETED TRACK LIMITS AT T 9

CAR 63 TIME 2:34.050 DELETED TRACK LIMITS AT T 10 + NEXT LAP

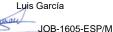
CAR 17 TIME 1:30.105 DELETED TRACK LIMITS AT T 10 + NEXT LAP

CAR 69 TIME 1:30.926 DELETED TRACK LIMITS AT T 10 + NEXT LAP

Published at:....

Neus Santamaría Sanromà Race Director:

Timekeeper:



DPB-0819-ESP/CAT





















Red Bull Ring International GT Open Free Practice - 1 - 2 - 3 Combined Results



CAR 91 TIME 1:30.879 DELETED TRACK LIMITS AT T 9

CAR 54 TIME 1:32.965 DELETED TRACK LIMITS AT T 9

CAR 51 TIME 1:30.636 DELETED TRACK LIMITS AT T 10 + NEXT LAP

CAR 19 TIME 1:32.072 DELETED TRACK LIMITS AT T 9

CAR 6 TIME 1:31.456 DELETED TRACK LIMITS AT T 10 + NEXT LAP

CAR 911 TIME 1:31.596 DELETED TRACK LIMITS AT T 9

CAR 8 TIME 3:26.123 DELETED TRACK LIMITS AT T 10 + NEXT LAP

CAR 6 TIME 1:31.512 DELETED TRACK LIMITS AT T 9

CAR 91 TIME 1:31.418 DELETED TRACK LIMITS AT T 9

CAR 17 TIME 1:30.648 DELETED TRACK LIMITS AT T 10 + NEXT LAP

CAR 33 TIME 1:33.388 DELETED TRACK LIMITS AT T 9

CAR 51 TIME 1:31.418 DELETED TRACK LIMITS AT T 10 + NEXT LAP

CAR 19 TIME 1:32.299 DELETED TRACK LIMITS AT T 9

CAR 19 TIME 1:32.227 DELETED TRACK LIMITS AT T 10 + NEXT LAP

CAR 007 TIME 1:37.792 DELETED TRACK LIMITS AT T 9

CAR 911 TIME 1:31.500 DELETED TRACK LIMITS AT T 9

CAR 007 TIME 1:43.578 DELETED TRACK LIMITS AT T 10 + NEXT LAP

CAR 786 TIME 1:31.225 DELETED TRACK LIMITS AT T 9

CAR 25 TIME 1:30.814 DELETED TRACK LIMITS AT T 10 + NEXT LAP

CAR 786 TIME 1:31.196 DELETED TRACK LIMITS AT T 10 + NEXT LAP

CAR 91 TIME 1:32.692 DELETED TRACK LIMITS AT T 9

CAR 20 TIME 1:31.294 DELETED TRACK LIMITS AT T 10 + NEXT LAP

CAR 777 TIME 1:30.208 DELETED TRACK LIMITS AT T 10 + NEXT LAP

CAR 69 TIME 1:30.640 DELETED TRACK LIMITS AT T 9

CAR 63 TIME 1:30.113 DELETED TRACK LIMITS AT T 10 + NEXT LAP

CAR 8 TIME 1:31.722 DELETED TRACK LIMITS AT T 9

CAR 19 TIME 1:32.883 DELETED TRACK LIMITS AT T 10 + NEXT LAP

CAR 63 TIME 1:30.341 DELETED TRACK LIMITS AT T 9

CAR 51 TIME 1:30.818 DELETED TRACK LIMITS AT T 9

CAR 007 TIME 1:34.110 DELETED TRACK LIMITS AT T 10 + NEXT LAP

CAR 20 TIME 1:30.374 DELETED TRACK LIMITS AT T 10 + NEXT LAP

CAR 63 TIME 1:29.920 DELETED TRACK LIMITS AT T 10 + NEXT LAP

CAR 69 TIME 1:30.736 DELETED TRACK LIMITS AT T 9

CAR 61 TIME 1:33.135 DELETED TRACK LIMITS AT T 9

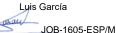
CAR 8 TIME 1:32.101 DELETED TRACK LIMITS AT T 9

Published at:....

Race Director:

Neus Santamaría Sanromà

DPB-0819-ESP/CAT























Red Bull Ring International GT Open Free Practice - 1 - 2 - 3 4.326 m. Combined Results



CAR 786 TIME 1:30.644 DELETED TRACK LIMITS AT T 9 CAR 69 TIME 1:30.790 DELETED TRACK LIMITS AT T 9 CAR 911 TIME 1:31.138 DELETED TRACK LIMITS AT T 9 CAR 8 TIME 1:31.132 DELETED TRACK LIMITS AT T 9 CAR 786 TIME 1:30.650 DELETED TRACK LIMITS AT T 9 CAR 69 TIME 1:30.655 DELETED TRACK LIMITS AT T 9 CAR 777 TIME 1:30.050 DELETED TRACK LIMITS AT T 9

Published at:....

Race Director: Neus Santamaría Sanromà

DPB-0819-ESP/CAT



















