

Paul Ricard
International GT Open
Free Practice - 3 -bronze drivers5.822 m. Provisional Results



Cls Ν° Entrant/Team Nat Driver 1 Nat Driver 2 Nat Vehicle Cat Cls Laps **Best** Time Gap Interval Km/h 1 911 GetSpeed Axel Blom Steve Jans Mercedes AMG GT3 2023 **PROAM** 14 6 2:03.233 170.0 Mercedes AMG GT3 2020 7 65 Team Motopark Heiko Neumann Timo Rumpfkeil AM 15 2:03.586 0.353 0.353 169.5 3 Olimp Racing Marcin Jedliński Karol Basz Audi R8 LMS 2018 **PROAM** 2 11 9 2:04.665 1.432 1.079 168.1 8 II Barone Rampante Giuseppe Cipriani Lamborghini Huracan GT3 EVO 2:04.732 AM 2 15 10 1.499 0.067 168.0 5 133 Kessel Racing Murat Ruhi Cuhadaroglu C× Emanuele Maria Tabacchi Ferrari 488 GT3 Evo AM 3 17 16 2:05.003 1.770 0.271 167.6 Marco Pulcini Ferrari 488 GT3 MY 2020 AF Corse Eddie Cheever III PROAM 3 14 2:05.072 1.839 0.069 167.5 7 Team Baron Motorsport Ernst Kirchmayr Philipp Baron Ferrari 488 GT3 Evo 2 2:05.095 1.862 167.5 91 AM 4 14 0.023 Kiki Sak Nana Adam Osieka Mercedes AMG GT3 2023 AM 786 GetSpeed 5 14 14 2:05.140 1 907 0.045 167.4 Kessel Racing Nicolò Rosi Niccolò Schirò Ferrari 296 GT3 **PROAM** 4 15 13 2:05.717 2.484 0.577 166.7 Ferrari 296 GT3 10 25 AF Corse Alessandro Cozzi Giorgio Sernagiotto AM* 14 2:06.276 165.9 6 11 3.043 0.559 Dexter Müller 54 CBRX by SPS Yannick Mettler Mercedes AMG GT3 **PROAM** 0.005 11 5 13 13 2:06.281 3.048 165.9 12 Laurent De Meeus Jamie Stanley Ferrari 488 GT3 MY 2020 PROAM 55 AF Corse 6 16 14 2:06.320 3.087 0.039 165.9 13 88 AF Corse Gino Forgione Andrea Montermini Ferrari 488 GT3 MY 2020 AM* 7 15 14 2:06.645 3.412 0.325 165.4 14 Jahid Fazal-Karim Pascal Bachmann Aston Martin GT3 AMR MY2019 007 Street-Art Racing AM 8 15 2 2:06.820 3.587 0.175 165.2 Ferrari 488 GT3 MY 2020 15 61 AF Corse Jean-Claude Saada Conrad Grunewald AM* 9 16 16 2:07.042 3.809 0.222 164.9 16 33 Bonaldi Motorsport Miloš Pavlović Sanporn Jao-Javanil Lamborghini Huracan GT3 EVO2 PROAM 15 13 2:07.092 3.859 0.050 164.9 N/ 17 Altitude Racing by Optimum Motorsport Andrew Gilbert Fran Rueda McLaren 720S GT3 **PROAM** 8 15 15 2:07.198 3.965 0.106 164.7 Franck Dezoteux 18 71 AF Corse Ferrari 488 GT3 MY 2020 AM 10 2:07.431 4.198 0.233 164.4 16 11 Stefan Aust Jacob Schell Ferrari 488 GT3 2020 19 10 racing one AM 11 16 10 2:07.514 4.281 0.083 164.3 20 Andrés Latorre 6 GetSpeed Aaron Walker Mercedes AMG GT3 2023 PROAM 9 14 2:07.877 4.644 0.363 163.9 21 11 Kessel Racing Frédéric Jousset David Fumanelli Ferrari 296 GT3 PROAM 10 16 13 2:07.909 4.676 0.032 163.8 22 26 racing one Omar Jackson **Axcil Jefferies** Ferrari 296 GT3 PROAM 11 12 10 2:08.952 5.719 1.043 162.5 23 5 Olimp Racing Stanislaw Jedliński Krystian Korzeniowski Ferrari 488 GT3 MY 2021 AM 12 14 2 2:16.922 13.689 7.970 153.0

* PENALTIES

CAR 10 TIME 2:09.192 DELETED TRACK LIMITS AT T 7

CAR 55 TIME 2:10.556 DELETED TRACK LIMITS AT T 10

CAR 25 TIME 2:08.926 DELETED TRACK LIMITS AT T7

CAR 26 TIME 2:18.631 DELETED TRACK LIMITS AT T 10

CAR 911 TIME 2:05.353 DELETED TRACK LIMITS AT T 10

CAR 91 TIME 2:05.031 DELETED TRACK LIMITS AT T 10

CAR 8 TIME 2:05.939 DELETED TRACK LIMITS AT T 10

CAR 84 TIME 2:09.687 DELETED TRACK LIMITS AT T 10

CAR 54 TIME 2:08.951 DELETED TRACK LIMITS AT 10

Published at: Track Temp: 36.6 °C Air Temp: 27.4 °C Humidity: 46 % Track Status: DRY

Race Director: Neus Santamaría Sanromà

DPB-0819-ESP/CAT



Timekeeper:





JOB-1605-ESP/M

Luis García

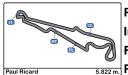












Paul Ricard International GT Open Free Practice - 3 -bronze drivers-5.822 m. Provisional Results



CAR 33 TIME 2:10.537 DELETED TRACK LIMITS AT T 10 CAR 8 TIME 2:05.849 DELETED TRACK LIMITS AT T 10 CAR 1007 TIME 2:06.567 DELETED TRACK LIMITS AT T 10 CAR 133 TIME 2:10.018 DELETED TRACK LIMITS AT T 10 CAR 61 TIME 2:08.903 DELETED TRACK LIMITS AT T 10 CAR 55 TIME 2:08.348 DELETED TRACK LIMITS AT T 10 CAR 38 TIME 2:08.358 DELETED TRACK LIMITS AT T 10 CAR 33 TIME 2:08.948 DELETED TRACK LIMITS AT T 10 CAR 38 TIME 2:07.984 DELETED TRACK LIMITS AT T.7 CAR 5 TIME 2:21.745 DELETED TRACK LIMITS AT T 7 CAR 8 TIME 2:05.346 DELETED TRACK LIMITS AT T 10 CAR 10 TIME 2:08.610 DELETED TRACK LIMITS AT T 10 CAR 61 TIME 2:09.522 DELETED TRACK LIMITS AT T 10 CAR 65 TIME 2:04.656 DELETED TRACK LIMITS AT T 10 CAR 33 TIME 2:06.743 DELETED TRACK LIMITS AT T 10 CAR 84 TIME 2:23,789 DELETED TRACK LIMITS AT T 10 CAR 71 TIME 2:09.133 DELETED TRACK LIMITS AT T 7 CAR 10 TIME 2:07.924 DELETED TRACK LIMITS AT T 10 CAR 65 TIME 2:04.488 DELETED TRACK LIMITS AT T 7 CAR 91 TIME 2:32.410 DELETED TRACK LIMITS AT T 7 CAR 84 TIME 2:07.361 DELETED TRACK LIMITS AT T 10 CAR 61 TIME 2:08.199 DELETED TRACK LIMITS AT T 7 CAR 38 TIME 2:06.478 DELETED TRACK LIMITS AT T 10 CAR 65 TIME 2:03.860 DELETED TRACK LIMITS AT T 10 CAR 33 TIME 2:06.870 DELETED TRACK LIMITS AT T 10 CAR 1007 TIME 2:32.985 DELETED TRACK LIMITS AT T 10 CAR 91 TIME 2:07.882 DELETED TRACK LIMITS AT T 10 CAR 54 TIME 2:07.509 DELETED TRACK LIMITS AT T 10 CAR 10 TIME 2:15.314 DELETED TRACK LIMITS AT T 10 CAR 65 TIME 2:03.850 DELETED TRACK LIMITS AT T 10 CAR 33 TIME 2:07.941 DELETED TRACK LIMITS AT 10 CAR 777 TIME 2:12.725 DELETED TRACK LIMITS AT T 10 CAR 5 TIME 2:18.078 DELETED TRACK LIMITS AT T 7 CAR 1007 TIME 2:11.343 DELETED TRACK LIMITS AT T 10 CAR 133 TIME 3:40.660 DELETED TRACK LIMITS AT T 10 Track Temp: 36.6 °C Air Temp: 27.4 °C Humidity: 46 % Track Status: DRY Published at:....

Race Director:

Neus Santamaría Sanromà

DPB-0819-ESP/CAT

Luis García Timekeeper:
























	Dravicional Poculte
Paul Ricard	5.822 m. Provisional Results
	9.612 DELETED TRACK LIMITS AT T 10
	256 DELETED TRACK LIMITS AT T 10
	51 DELETED TRACK LIMITS AT T 10
	24 DELETED TRACK LIMITS AT T 10
	86 DELETED TRACK LIMITS AT T 7
CAR 133 TIME 2:09	450 DELETED TRACK LIMITS AT T 7
CAR 5 TIME 2:16.33	7 DELETED TRACK LIMITS AT T 7
CAR 5 TIME 2:14.94	5 DELETED TRACK LIMITS AT T 7
CAR 38 TIME 2:05.8	44 DELETED TRACK LIMITS AT T 7
CAR 61 TIME 2:07.4	86 DELETED TRACK LIMITS AT T 10
CAR 55 TIME 2:08.2	32 DELETED TRACK LIMITS AT T 10
CAR 25 TIME 2:11.8	94 DELETED TRACK LIMITS AT 10
CAR 911 TIME 2:20	760 DELETED TRACK LIMITS AT T 10
CAR 5 TIME 2:15.46	5 DELETED TRACK LIMITS AT T 7
CAR 88 TIME 2:07.1	72 DELETED TRACK LIMITS AT T 10
CAR 25 TIME 2:06.3	66 DELETED TRACK LIMITS AT T 7
CAR 911 TIME 2:04	709 DELETED TRACK LIMITS AT T 7
CAR 10 TIME 2:10.4	01 DELETED TRACK LIMITS AT T 7
CAR 5 TIME 2:16.08	4 DELETED TRACK LIMITS AT T 7
CAR 786 TIME 2:05	532 DELETED TRACK LIMITS AT T 10
CAR 8 TIME 2:11.82	7 DELETED TRACK LIMITS AT T 7
CAR 5 TIME 2:14.94	2 DELETED TRACK LIMITS AT T 7
CAR 19 TIME 2:06.9	65 DELETED TRACK LIMITS AT T 10
CAR 84 TIME 2:06.7	32 DELETED TRACK LIMITS AT T 10
CAR 65 TIME 2:03.7	57 DELETED TRACK LIMITS AT T 10
CAR 911 TIME 2:05	271 DELETED TRACK LIMITS AT T 10
CAR 27 TIME 2:05.9	12 DELETED TRACK LIMITS AT T 10
CAR 61 TIME 2:07.3	98 DELETED TRACK LIMITS AT T 10
CAR 33 TIME 2:06.8	34 DELETED TRACK LIMITS AT T 10
CAR 133 TIME 2:05	794 DELETED TRACK LIMITS AT T 10

Track Temp: 36.6 °C Air Temp: 27.4 °C Humidity: 46 % Track Status: DRY Published at:....

Race Director: Neus Santamaría Sanromà

DPB-0819-ESP/CAT

Luis García Timekeeper: JOB-1605-ESP/M







CAR 133 TIME 2:13.777 DELETED TRACK LIMITS AT T 10 *** CAR 91 TIME 2:22.732 DELETED TRACK LIMITS AT T 10 CAR 65 TIME 2:03.899 DELETED TRACK LIMITS AT T 10 CAR 71 TIME 2:07.624 DELETED TRACK LIMITS AT T 10 CAR 5 TIME 2:30.306 DELETED TRACK LIMITS AT T 10

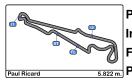












Paul Ricard
International GT Open
Free Practice - 3 -bronze driversProvisional Results



CAR 65 TIME 2:04.807 DELETED TRACK LIMITS AT T 10

Published at:...... Track Temp: 36.6 °C Air Temp: 27.4 °C Humidity: 46 % Track Status: DRY

Race Director:

Neus Santamaría Sanromà

DPB-0819-ESP/CAT

DPB-0819-ESP/CAT

DPB-0819-ESP/CAT

DPB-0819-ESP/CAT






















Paul Ricard
International GT Open
Free Practice - 3 -bronze drivers5.822m. Provisional Results by Category



		PROAM														
Cls	<u>N°</u>	Entrant/Team	<u>Nat</u>	<u>Driver 1</u>	<u>Nat</u>	Driver 2	<u>Nat</u>	<u>Vehicle</u>	<u>Cat</u>	Cls	<u>Laps</u>	Best	<u>Time</u>	<u>Gap</u>	Interval	Km/h
1	911	GetSpeed		Axel Blom	ž.	Steve Jans	ž	Mercedes AMG GT3 2023	PROAM	1	14	6	2:03.233			170.0
2	777	Olimp Racing	3	Marcin Jedliński	ž Ž	Karol Basz	ž Ž	Audi R8 LMS 2018	PROAM	2	11	9	2:04.665	1.432	1.432	168.1
3	27	AF Corse	1	Marco Pulcini	ž.	Eddie Cheever III	₹	Ferrari 488 GT3 MY 2020	PROAM	3	14	7	2:05.072	1.839	0.407	167.5
4	38	Kessel Racing		Nicolò Rosi	# #	Niccolò Schirò	≝	Ferrari 296 GT3	PROAM	4	15	13	2:05.717	2.484	0.645	166.7
5	54	CBRX by SPS	i i	Dexter Müller	# # #	Yannick Mettler	불	Mercedes AMG GT3	PROAM	5	13	13	2:06.281	3.048	0.564	165.9
6	55	AF Corse	É	Laurent De Meeus	표	Jamie Stanley	OBR GBR	Ferrari 488 GT3 MY 2020	PROAM	6	16	14	2:06.320	3.087	0.039	165.9
7	33	Bonaldi Motorsport	É	Miloš Pavlović	88	Sanporn Jao-Javanil	¥	Lamborghini Huracan GT3 EVO2	PROAM	7	15	13	2:07.092	3.859	0.772	164.9
8	84	Altitude Racing by Optimum Motorsport		Andrew Gilbert	*	Fran Rueda	ESP	McLaren 720S GT3	PROAM	8	15	15	2:07.198	3.965	0.106	164.7
9	6	GetSpeed	i	Andrés Latorre	AUS GB	Aaron Walker	88 B	Mercedes AMG GT3 2023	PROAM	9	14	13	2:07.877	4.644	0.679	163.9
10	11	Kessel Racing		Frédéric Jousset	FRA	David Fumanelli	€	Ferrari 296 GT3	PROAM	10	16	13	2:07.909	4.676	0.032	163.8
11	26	racing one		Mar Jackson	a a	Axcil Jefferies	ZWE	Ferrari 296 GT3	PROAM	11	12	10	2:08.952	5.719	1.043	162.5
		AM														
Cls	N°	Entrant/Team	<u>Nat</u>	Driver 1	<u>Nat</u>	Driver 2	<u>Nat</u>	<u>Vehicle</u>	<u>Cat</u>	Cls	<u>Laps</u>	Best	<u>Time</u>	<u>Gap</u>	Interval	Km/h
1	65	Team Motopark		Heiko Neumann	DEU	Timo Rumpfkeil	DE O	Mercedes AMG GT3 2020	AM	1	15	7	2:03.586			169.5
2	8	Il Barone Rampante	1	Giuseppe Cipriani	¥.			Lamborghini Huracan GT3 EVO	AM	2	15	10	2:04.732	1.146	1.146	168.0
3	133	Kessel Racing		Murat Ruhi Cuhadaroglu	C∗ å	Emanuele Maria Tabacchi	ξ	Ferrari 488 GT3 Evo	AM	3	17	16	2:05.003	1.417	0.271	167.6
4	91	Team Baron Motorsport		Ernst Kirchmayr	5	Philipp Baron	5	F 400 OTO F	AM	4	14	2	2:05.095	1.509	0.092	167.5
			1			i iiiipp baioii	₹	Ferrari 488 GT3 Evo	Aivi	-		_		1.000		
5	786	GetSpeed		Kiki Sak Nana	HT.	Adam Osieka	DEU A	Mercedes AMG GT3 2023	AM	5	14	14	2:05.140	1.554	0.045	167.4
5 6		•		•	THA THA		TIA DEU		2 22 2	•		_	2:05.140 2:06.276			167.4 165.9
	25	AF Corse		Kiki Sak Nana	CHE ITA PA	Adam Osieka	TTA TTA DEU A	Mercedes AMG GT3 2023	AM	5	14	14		1.554	1.136	-
6	25	AF Corse AF Corse	1 de	Kiki Sak Nana Alessandro Cozzi	FRA CHE ITA THA .	Adam Osieka Giorgio Sernagiotto	OF TA PER OFF	Mercedes AMG GT3 2023 Ferrari 296 GT3	AM AM*	5 6	14 14	14 11	2:06.276	1.554 2.690	1.136 0.369	165.9
6	25 88 007	AF Corse AF Corse	1 1 1 1 1 1 1 1 1 1 1 1 1 1 1 1 1 1 1	Kiki Sak Nana Alessandro Cozzi Gino Forgione	USA FRA CHE MA THA N	Adam Osieka Giorgio Sernagiotto Andrea Montermini	THE	Mercedes AMG GT3 2023 Ferrari 296 GT3 Ferrari 488 GT3 MY 2020	AM AM* AM*	5 6 7	14 14 15	14 11 14	2:06.276 2:06.645	1.554 2.690 3.059	1.136 0.369 0.175	165.9 165.4
6 7 8	25 88 007 61	AF Corse AF Corse Street-Art Racing	1 1 1 1 1 1 1 1 1 1 1 1 1 1 1 1 1 1 1	Kiki Sak Nana Alessandro Cozzi Gino Forgione Jahid Fazal-Karim	FRA USA FRA CHE ITA THA A	Adam Osieka Giorgio Sernagiotto Andrea Montermini Pascal Bachmann	THE	Mercedes AMG GT3 2023 Ferrari 296 GT3 Ferrari 488 GT3 MY 2020 Aston Martin GT3 AMR MY2019	AM* AM* AM*	5 6 7 8	14 14 15 15	14 11 14 2	2:06.276 2:06.645 2:06.820	1.554 2.690 3.059 3.234	1.136 0.369 0.175 0.222	165.9 165.4 165.2
6 7 8 9	25 88 007 61 71	AF Corse AF Corse Street-Art Racing AF Corse AF Corse	1100 11	Kiki Sak Nana Alessandro Cozzi Gino Forgione Jahid Fazal-Karim Jean-Claude Saada	DEU FRA USA FRA CHE ITA THA A	Adam Osieka Giorgio Sernagiotto Andrea Montermini Pascal Bachmann	New Open 129 Page 129	Mercedes AMG GT3 2023 Ferrari 296 GT3 Ferrari 488 GT3 MY 2020 Aston Martin GT3 AMR MY2019 Ferrari 488 GT3 MY 2020	AM AM* AM* AM AM*	5 6 7 8 9	14 14 15 15	14 11 14 2 16	2:06.276 2:06.645 2:06.820 2:07.042	1.554 2.690 3.059 3.234 3.456	1.136 0.369 0.175 0.222 0.389	165.9 165.4 165.2 164.9

* PENALTIES

CAR 10 TIME 2:09.192 DELETED TRACK LIMITS AT T 7

CAR 55 TIME 2:10.556 DELETED TRACK LIMITS AT T 10

CAR 25 TIME 2:08.926 DELETED TRACK LIMITS AT T 7

CAR 26 TIME 2:18.631 DELETED TRACK LIMITS AT T 10

CAR 911 TIME 2:05.353 DELETED TRACK LIMITS AT T 10

Race Director: Neus Santamaría Sanromà

DPB-0819-ESP/CAT






















Paul Ricard International GT Open Free Practice - 3 -bronze drivers-Provisional Results by Category



Race Director: Neus Santamaría Sant	romà			Tir	nekeeper:		Luis García	
Published at:	Track T	emp: 36.6 °C	C Air Temp:	27.4 °C	Humidity:	46 %	Track Status:	DRY
CAR 33 TIME 2:07.941 DELETED TRACK LIMITS AT 10								
CAR 65 TIME 2:03.850 DELETED TRACK LIMITS AT T 10								
CAR 10 TIME 2:15.314 DELETED TRACK LIMITS AT T 10								
CAR 54 TIME 2:07.509 DELETED TRACK LIMITS AT T 10								
CAR 91 TIME 2:07.882 DELETED TRACK LIMITS AT T 10								
CAR 1007 TIME 2:32.985 DELETED TRACK LIMITS AT T 10								
CAR 33 TIME 2:06.870 DELETED TRACK LIMITS AT T 10								
CAR 65 TIME 2:03.860 DELETED TRACK LIMITS AT T 10								
CAR 38 TIME 2:06.478 DELETED TRACK LIMITS AT T 10								
CAR 61 TIME 2:08.199 DELETED TRACK LIMITS AT T 7								
CAR 84 TIME 2:07.361 DELETED TRACK LIMITS AT T 10								
CAR 91 TIME 2:32.410 DELETED TRACK LIMITS AT T 7								
CAR 65 TIME 2:04.488 DELETED TRACK LIMITS AT T 7								
CAR 10 TIME 2:07.924 DELETED TRACK LIMITS AT T 10								
CAR 71 TIME 2:09.133 DELETED TRACK LIMITS AT T 7								
CAR 84 TIME 2:23.789 DELETED TRACK LIMITS AT T 10								
CAR 33 TIME 2:06.743 DELETED TRACK LIMITS AT T 10								
CAR 65 TIME 2:04.656 DELETED TRACK LIMITS AT T 10								
CAR 61 TIME 2:09.522 DELETED TRACK LIMITS AT T 10								
CAR 10 TIME 2:08.610 DELETED TRACK LIMITS AT T 10								
CAR 8 TIME 2:05.346 DELETED TRACK LIMITS AT T 10								
CAR 5 TIME 2:21.745 DELETED TRACK LIMITS AT T 7								
CAR 38 TIME 2:07.984 DELETED TRACK LIMITS AT T 7								
CAR 33 TIME 2:08.948 DELETED TRACK LIMITS AT T 10								
CAR 38 TIME 2:08.358 DELETED TRACK LIMITS AT T 10								
CAR 55 TIME 2:08.348 DELETED TRACK LIMITS AT T 10								
CAR 61 TIME 2:08.903 DELETED TRACK LIMITS AT T 10								
CAR 133 TIME 2:10.018 DELETED TRACK LIMITS AT T 10								
CAR 1007 TIME 2:06.567 DELETED TRACK LIMITS AT T 10								
CAR 8 TIME 2:05.849 DELETED TRACK LIMITS AT T 10								
CAR 33 TIME 2:10.537 DELETED TRACK LIMITS AT T 10								
CAR 54 TIME 2:08.951 DELETED TRACK LIMITS AT 10								
CAR 84 TIME 2:09.687 DELETED TRACK LIMITS AT T 10								
CAR 8 TIME 2:05.939 DELETED TRACK LIMITS AT T 10								
CAR 91 TIME 2:05.031 DELETED TRACK LIMITS AT T 10								
radificate cozzini								

DPB-0819-ESP/CAT

Timekeeper: Luis García JOB-1605-ESP/M




















Paul Ricard International GT Open Free Practice - 3 -bronze drivers-Provisional Results by Category



CAR 777 TIME 2:12.725 DELETED TRACK LIMITS AT T 10								
CAR 5 TIME 2:18.078 DELETED TRACK LIMITS AT T 7								
CAR 1007 TIME 2:11.343 DELETED TRACK LIMITS AT T 10								
CAR 133 TIME 3:40.660 DELETED TRACK LIMITS AT T 10								
CAR 1007 TIME 2:09.612 DELETED TRACK LIMITS AT T 10								
CAR 133 TIME 2:07.256 DELETED TRACK LIMITS AT T 10								
CAR 25 TIME 2:24.851 DELETED TRACK LIMITS AT T 10								
CAR 38 TIME 2:12.424 DELETED TRACK LIMITS AT T 10								
CAR 84 TIME 2:08.086 DELETED TRACK LIMITS AT T 7								
CAR 133 TIME 2:09.450 DELETED TRACK LIMITS AT T 7								
CAR 5 TIME 2:16.337 DELETED TRACK LIMITS AT T 7								
CAR 5 TIME 2:14.945 DELETED TRACK LIMITS AT T 7								
CAR 38 TIME 2:05.844 DELETED TRACK LIMITS AT T 7								
CAR 61 TIME 2:07.486 DELETED TRACK LIMITS AT T 10								
CAR 55 TIME 2:08.232 DELETED TRACK LIMITS AT T 10								
CAR 25 TIME 2:11.894 DELETED TRACK LIMITS AT 10								
CAR 911 TIME 2:20.760 DELETED TRACK LIMITS AT T 10								
CAR 5 TIME 2:15.465 DELETED TRACK LIMITS AT T 7								
CAR 88 TIME 2:07.172 DELETED TRACK LIMITS AT T 10								
CAR 25 TIME 2:06.366 DELETED TRACK LIMITS AT T 7								
CAR 911 TIME 2:04.709 DELETED TRACK LIMITS AT T 7								
CAR 10 TIME 2:10.401 DELETED TRACK LIMITS AT T 7								
CAR 5 TIME 2:16.084 DELETED TRACK LIMITS AT T 7								
CAR 786 TIME 2:05.532 DELETED TRACK LIMITS AT T 10								
CAR 8 TIME 2:11.827 DELETED TRACK LIMITS AT T 7								
CAR 5 TIME 2:14.942 DELETED TRACK LIMITS AT T 7								
CAR 19 TIME 2:06.965 DELETED TRACK LIMITS AT T 10								
CAR 84 TIME 2:06.732 DELETED TRACK LIMITS AT T 10								
CAR 65 TIME 2:03.757 DELETED TRACK LIMITS AT T 10								
CAR 911 TIME 2:05.271 DELETED TRACK LIMITS AT T 10								
CAR 27 TIME 2:05.912 DELETED TRACK LIMITS AT T 10								
CAR 61 TIME 2:07.398 DELETED TRACK LIMITS AT T 10								
CAR 33 TIME 2:06.834 DELETED TRACK LIMITS AT T 10								
CAR 133 TIME 2:05.794 DELETED TRACK LIMITS AT T 10								
CAR 133 TIME 2:13.777 DELETED TRACK LIMITS AT T 10 ***								
Published at:	Track Temp:	36.6 °C	Air Temp:	27.4 °C	Humidity:	46 %	Track Status:	DRY

Published at:....

Race Director:

Neus Santamaría Sanromà

DPB-0819-ESP/CAT

Timekeeper:

Luis García JOB-1605-ESP/M




















Paul Ricard
International GT Open
Free Practice - 3 -bronze driversProvisional Results by Category



CAR 91 TIME 2:22.732 DELETED TRACK LIMITS AT T 10

CAR 65 TIME 2:03.899 DELETED TRACK LIMITS AT T 10

CAR 71 TIME 2:07.624 DELETED TRACK LIMITS AT T 10

CAR 5 TIME 2:30.306 DELETED TRACK LIMITS AT T 10

CAR 65 TIME 2:04.807 DELETED TRACK LIMITS AT T 10

Race Director:

Neus Santamaría Sanromà

DPB-0819-ESP/CAT

DPB-0819-ESP/CAT

Timekeeper:

Luis García

JOB-1605-ESP/M






















Paul Ricard
International GT Open
Free Practice - 3 -bronze drivers5.822 m. Provisional Results by Class



		International GT Open															
Cls	<u>N°</u>	Entrant/Team	Nat	Driver 1	<u>Na</u>	<u>t</u>	Driver 2	<u>Nat</u>	<u>Vehicle</u>	Cat	Cls	<u>Laps</u>	Best	<u>Time</u>	<u>Gap</u>	<u>Interval</u>	Km/h
1	911	GetSpeed		Axel Blom	+	Z.	Steve Jans	×m	Mercedes AMG GT3 2023	GT3	1	14	6	2:03.233			170.0
2	65	Team Motopark		Heiko Neumann		DEU	Timo Rumpfkeil	DEU	Mercedes AMG GT3 2020	GT3	2	15	7	2:03.586	0.353	0.353	169.5
3	777	Olimp Racing		☑ Marcin Jedliński		₫	Karol Basz	<u> </u>	Audi R8 LMS 2018	GT3	3	11	9	2:04.665	1.432	1.079	168.1
4	8	Il Barone Rampante		Giuseppe Cipriani		≝			Lamborghini Huracan GT3 EVO	GT3	4	15	10	2:04.732	1.499	0.067	168.0
5	133	Kessel Racing	+	Murat Ruhi Cuhadaroglu	C*	TL.	Emanuele Maria Tabacchi	€	Ferrari 488 GT3 Evo	GT3	5	17	16	2:05.003	1.770	0.271	167.6
6	27	AF Corse		Marco Pulcini		Ę	Eddie Cheever III	€	Ferrari 488 GT3 MY 2020	GT3	6	14	7	2:05.072	1.839	0.069	167.5
7	91	Team Baron Motorsport		Ernst Kirchmayr		TUA	Philipp Baron	TUA TUA	Ferrari 488 GT3 Evo	GT3	7	14	2	2:05.095	1.862	0.023	167.5
8	786	GetSpeed		Kiki Sak Nana		¥	Adam Osieka	DEU	Mercedes AMG GT3 2023	GT3	8	14	14	2:05.140	1.907	0.045	167.4
9	38	Kessel Racing	+	Nicolò Rosi	+	3	Niccolò Schirò	€	Ferrari 296 GT3	GT3	9	15	13	2:05.717	2.484	0.577	166.7
10	25	AF Corse		Alessandro Cozzi		ĕ	Giorgio Sernagiotto	€	Ferrari 296 GT3	GT3*	10	14	11	2:06.276	3.043	0.559	165.9
11	54	CBRX by SPS		B Dexter Müller	+	SH	Yannick Mettler	픙	Mercedes AMG GT3	GT3	11	13	13	2:06.281	3.048	0.005	165.9
12	55	AF Corse		Laurent De Meeus		폌	Jamie Stanley	Ser Ser	Ferrari 488 GT3 MY 2020	GT3	12	16	14	2:06.320	3.087	0.039	165.9
13	88	AF Corse		Gino Forgione	+	뿡	Andrea Montermini	€	Ferrari 488 GT3 MY 2020	GT3*	13	15	14	2:06.645	3.412	0.325	165.4
14	007	Street-Art Racing		Jahid Fazal-Karim		FRA	Pascal Bachmann	뿡	Aston Martin GT3 AMR MY2019	GT3	14	15	2	2:06.820	3.587	0.175	165.2
15	61	AF Corse		Jean-Claude Saada		NSA N	Conrad Grunewald	nsa usa	Ferrari 488 GT3 MY 2020	GT3*	15	16	16	2:07.042	3.809	0.222	164.9
16	33	Bonaldi Motorsport		Miloš Pavlović	-	SR B	Sanporn Jao-Javanil	¥ .	Lamborghini Huracan GT3 EVO2	GT3	16	15	13	2:07.092	3.859	0.050	164.9
17	84	Altitude Racing by Optimum Motorsport		Mandrew Gilbert		SB SB	Fran Rueda	E S d	McLaren 720S GT3	GT3	17	15	15	2:07.198	3.965	0.106	164.7
18	71	AF Corse		Franck Dezoteux		FRA			Ferrari 488 GT3 MY 2020	GT3	18	16	11	2:07.431	4.198	0.233	164.4
19	10	racing one		Stefan Aust		DEU	Jacob Schell	DEU	Ferrari 488 GT3 2020	GT3	19	16	10	2:07.514	4.281	0.083	164.3
20	6	GetSpeed		Andrés Latorre	*	AUS	Aaron Walker	GBR	Mercedes AMG GT3 2023	GT3	20	14	13	2:07.877	4.644	0.363	163.9
21	11	Kessel Racing	+	Frédéric Jousset		FRA	David Fumanelli	ž.	Ferrari 296 GT3	GT3	21	16	13	2:07.909	4.676	0.032	163.8
22	26	racing one		Mar Jackson		SBR .	Axcil Jefferies	ZWE	Ferrari 296 GT3	GT3	22	12	10	2:08.952	5.719	1.043	162.5
23	5	Olimp Racing		g Stanislaw Jedliński		ğ	Krystian Korzeniowski	20	Ferrari 488 GT3 MY 2021	GT3	23	14	2	2:16.922	13.689	7.970	153.0

* PENALTIES

CAR 10 TIME 2:09.192 DELETED TRACK LIMITS AT T 7

CAR 55 TIME 2:10.556 DELETED TRACK LIMITS AT T 10

CAR 25 TIME 2:08.926 DELETED TRACK LIMITS AT T 7

CAR 26 TIME 2:18.631 DELETED TRACK LIMITS AT T 10

CAR 911 TIME 2:05.353 DELETED TRACK LIMITS AT T 10

CAR 91 TIME 2:05.031 DELETED TRACK LIMITS AT T 10

CAR 8 TIME 2:05.939 DELETED TRACK LIMITS AT T 10

CAR 84 TIME 2:09.687 DELETED TRACK LIMITS AT T 10

Race Director: Neus Santamaría Sanromà

DPB-0819-ESP/CAT

Timekeeper:



Luis García



JOB-1605-ESP/M














Paul Ricard
International GT Open
Free Practice - 3 -bronze drivers5.822m. Provisional Results by Class



CAR 54 TIME 2:08.951 DELETED TRACK LIMITS AT 10								
CAR 33 TIME 2:10.537 DELETED TRACK LIMITS AT T 10								
CAR 8 TIME 2:05.849 DELETED TRACK LIMITS AT T 10								
CAR 1007 TIME 2:06.567 DELETED TRACK LIMITS AT T 10								
CAR 133 TIME 2:10.018 DELETED TRACK LIMITS AT T 10								
CAR 61 TIME 2:08.903 DELETED TRACK LIMITS AT T 10								
CAR 55 TIME 2:08.348 DELETED TRACK LIMITS AT T 10								
CAR 38 TIME 2:08.358 DELETED TRACK LIMITS AT T 10								
CAR 33 TIME 2:08.948 DELETED TRACK LIMITS AT T 10								
CAR 38 TIME 2:07.984 DELETED TRACK LIMITS AT T 7								
CAR 5 TIME 2:21.745 DELETED TRACK LIMITS AT T 7								
CAR 8 TIME 2:05.346 DELETED TRACK LIMITS AT T 10								
CAR 10 TIME 2:08.610 DELETED TRACK LIMITS AT T 10								
CAR 61 TIME 2:09.522 DELETED TRACK LIMITS AT T 10								
CAR 65 TIME 2:04.656 DELETED TRACK LIMITS AT T 10								
CAR 33 TIME 2:06.743 DELETED TRACK LIMITS AT T 10								
CAR 84 TIME 2:23.789 DELETED TRACK LIMITS AT T 10								
CAR 71 TIME 2:09.133 DELETED TRACK LIMITS AT T 7								
CAR 10 TIME 2:07.924 DELETED TRACK LIMITS AT T 10								
CAR 65 TIME 2:04.488 DELETED TRACK LIMITS AT T 7								
CAR 91 TIME 2:32.410 DELETED TRACK LIMITS AT T 7								
CAR 84 TIME 2:07.361 DELETED TRACK LIMITS AT T 10								
CAR 61 TIME 2:08.199 DELETED TRACK LIMITS AT T 7								
CAR 38 TIME 2:06.478 DELETED TRACK LIMITS AT T 10								
CAR 65 TIME 2:03.860 DELETED TRACK LIMITS AT T 10								
CAR 33 TIME 2:06.870 DELETED TRACK LIMITS AT T 10								
CAR 1007 TIME 2:32.985 DELETED TRACK LIMITS AT T 10								
CAR 91 TIME 2:07.882 DELETED TRACK LIMITS AT T 10								
CAR 54 TIME 2:07.509 DELETED TRACK LIMITS AT T 10								
CAR 10 TIME 2:15.314 DELETED TRACK LIMITS AT T 10								
CAR 65 TIME 2:03.850 DELETED TRACK LIMITS AT T 10								
CAR 33 TIME 2:07.941 DELETED TRACK LIMITS AT 10								
CAR 777 TIME 2:12.725 DELETED TRACK LIMITS AT T 10								
CAR 5 TIME 2:18.078 DELETED TRACK LIMITS AT T 7								
CAR 1007 TIME 2:11.343 DELETED TRACK LIMITS AT T 10								
Dublish ad at	Trook Tomas	26 6 °C	Air Tome:	27.4°C	Llumiditu.	46 9/	Track Status:	DBV
Published at:	HACK TEHID.	JU.D C	All Lellib.	41.4 U	i iuiiiuitv.	40 70	HAUK Status.	ואט

Race Director:

Neus Santamaría Sanromà

DPB-0819-ESP/CAT

Timekeeper:



INTERNATIO SERIES


















JOB-1605-ESP/M



Paul Ricard International GT Open Free Practice - 3 -bronze drivers-Frovisional Results by Class



<u> </u>							
CAR 133 TIME 3:40.660 DELETED TRACK LIMITS AT T 10							
CAR 1007 TIME 2:09.612 DELETED TRACK LIMITS AT T 10							
CAR 133 TIME 2:07.256 DELETED TRACK LIMITS AT T 10							
CAR 25 TIME 2:24.851 DELETED TRACK LIMITS AT T 10							
CAR 38 TIME 2:12.424 DELETED TRACK LIMITS AT T 10							
CAR 84 TIME 2:08.086 DELETED TRACK LIMITS AT T 7							
CAR 133 TIME 2:09.450 DELETED TRACK LIMITS AT T 7							
CAR 5 TIME 2:16.337 DELETED TRACK LIMITS AT T 7							
CAR 5 TIME 2:14.945 DELETED TRACK LIMITS AT T 7							
CAR 38 TIME 2:05.844 DELETED TRACK LIMITS AT T 7							
CAR 61 TIME 2:07.486 DELETED TRACK LIMITS AT T 10							
CAR 55 TIME 2:08.232 DELETED TRACK LIMITS AT T 10							
CAR 25 TIME 2:11.894 DELETED TRACK LIMITS AT 10							
CAR 911 TIME 2:20.760 DELETED TRACK LIMITS AT T 10							
CAR 5 TIME 2:15.465 DELETED TRACK LIMITS AT T 7							
CAR 88 TIME 2:07.172 DELETED TRACK LIMITS AT T 10							
CAR 25 TIME 2:06.366 DELETED TRACK LIMITS AT T 7							
CAR 911 TIME 2:04.709 DELETED TRACK LIMITS AT T 7							
CAR 10 TIME 2:10.401 DELETED TRACK LIMITS AT T 7							
CAR 5 TIME 2:16.084 DELETED TRACK LIMITS AT T 7							
CAR 786 TIME 2:05.532 DELETED TRACK LIMITS AT T 10							
CAR 8 TIME 2:11.827 DELETED TRACK LIMITS AT T 7							
CAR 5 TIME 2:14.942 DELETED TRACK LIMITS AT T 7							
CAR 19 TIME 2:06.965 DELETED TRACK LIMITS AT T 10							
CAR 84 TIME 2:06.732 DELETED TRACK LIMITS AT T 10							
CAR 65 TIME 2:03.757 DELETED TRACK LIMITS AT T 10							
CAR 911 TIME 2:05.271 DELETED TRACK LIMITS AT T 10							
CAR 27 TIME 2:05.912 DELETED TRACK LIMITS AT T 10							
CAR 61 TIME 2:07.398 DELETED TRACK LIMITS AT T 10							
CAR 33 TIME 2:06.834 DELETED TRACK LIMITS AT T 10							
CAR 133 TIME 2:05.794 DELETED TRACK LIMITS AT T 10							
CAR 133 TIME 2:13.777 DELETED TRACK LIMITS AT T 10 ***							
CAR 91 TIME 2:22.732 DELETED TRACK LIMITS AT T 10							
CAR 65 TIME 2:03.899 DELETED TRACK LIMITS AT T 10							
CAR 71 TIME 2:07.624 DELETED TRACK LIMITS AT T 10							
	T T 00.000	A · -	0= 400	1.1 2.19	40.07	T 1000	227
Published at:	Track Temp: 36.6 °C	Air Lemp:	27.4 °C	Humidity:	46 %	rack Status:	DRY

Race Director:

Neus Santamaría Sanromà

DPB-0819-ESP/CAT

Timekeeper: Luis García JOB-1605-ESP/M







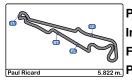












Paul Ricard
International GT Open
Free Practice - 3 -bronze drivers5.822 m.
Provisional Results by Class



CAR 5 TIME 2:30.306 DELETED TRACK LIMITS AT T 10

CAR 65 TIME 2:04.807 DELETED TRACK LIMITS AT T 10

Published at:...... Track Temp: 36.6 °C Air Temp: 27.4 °C Humidity: 46 % Track Status: DRY

Race Director:

Neus Santamaría Sanromà

DPB-0819-ESP/CAT

DPB-0819-ESP/CAT

DPB-0819-ESP/CAT

DPB-0819-ESP/CAT

DPB-0819-ESP/CAT







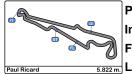














Lap Analysis

raui Ricard		22 III.) = ap 7 111a		_			40					
5		Stanislaw Jedl	iński	Feri	ari 488	GT3 MY 2021	10		Stefan Aust			Ferrari 488 GT3 2020
	AM	Krystian Korze	niowski			Olimp Racing		AM	Jacob Schell			racing one
Lap D	<u>Time</u>	Sector 1	Sector 2	Sector 3	T. Spd	Elapsed	Lap D	<u>Time</u>	Sector 1	Sector 2	Sector 3	T. Spd Elapsed
1	19:10:34.724	19:08:57.234	40.228	<u>57.262</u>	64.4	19:10:34.724	1	19:07:39.682	19:06:03.709	40.659	55.314	142.4 19:07:39.682
2	2:16.922	38.243	40.316	58.363	234.7	19:12:51.646	2	2:09.192	35.600	38.819	54.773	235.2 19:09:48.874
3	2:18.887	38.400	41.840	58.647	234.7	19:15:10.533	3	2:08.206	35.031	38.480	54.695	233.7 19:11:57.080
4	2:21.745	38.101	42.634	1:01.010	234.2	19:17:32.278	4	2:08.156	35.190	38.632	54.334	236.8 19:14:05.236
5	2:18.120	37.819	40.795	59.506	234.7	19:19:50.398	5	2:08.610	35.863	38.375	54.372	236.8 19:16:13.846
6	2:22.043	40.033	43.262	58.748	233.2	19:22:12.441	6	2:07.924	35.045	38.547	54.332	236.3 19:18:21.770
7	2:18.078	37.362	40.957	59.759	234.2	19:24:30.519	7	2:08.232	35.482	38.342	54.408	237.8 19:20:30.002
8	2:17.576	38.154	40.723	58.699	235.8	19:26:48.095	8	2:15.314	P 35.509	38.693	1:01.112	236.3 19:22:45.316
9	2:16.337	37.949	40.090	58.298	233.2	19:29:04.432	9	4:24.074	2:50.107	39.334	54.633	144.5 19:27:09.390
10	2:14.945	37.406	40.097	57.442	236.3	19:31:19.377	10	2:07.514	34.848	<u>38.314</u>	54.352	236.3 19:29:16.904
11	2:15.465	37.769	<u>40.017</u>	57.679	235.8	19:33:34.842	11	2:07.653	34.887	38.378	54.388	235.8 19:31:24.557
12	2:16.084	38.189	40.548	57.347	237.8	19:35:50.926	12	2:11.093	35.012	39.091	56.990	237.3 19:33:35.650
13	2:14.942	37.411	40.096	57.435	235.2	19:38:05.868	13	2:10.401	36.871	39.526	<u>54.004</u>	238.9 19:35:46.051
14	2:30.306 P	37.879	41.350	1:11.077	235.2	19:40:36.174	14	2:07.600	34.944	38.349	54.307	237.8 19:37:53.651
6		Andrés Latorre		Mer	Δ sahas	MG GT3 2023	15	2:07.790	34.840	38.475	54.475	237.3 19:40:01.441
		Andres Laterre	•	Men	eues A	WIO 013 2023	16	2:21.196	P 35.479	40.233	1:05.484	238.4 19:42:22.637
	PROAM	Aaron Walker				GetSpeed	11		Frédéric Jouss	ot		Ferrari 296 GT3
Lap D	<u>Time</u>	Sector 1	Sector 2	Sector 3	T. Spd	Elapsed	11					i eliali 290 G I S
1	19:10:41.051	19:09:05.064	40.379	55.608	133.6	19:10:41.051		PROAM	David Fumane	li		Kessel Racing
2	2:25.760	35.948	53.595	56.217	235.8	19:13:06.811	Lap D	<u>Time</u>	Sector 1	Sector 2	Sector 3	T. Spd Elapsed
3	2:08.813	35.433	38.901	54.479	236.8	19:15:15.624	1	19:10:36.911	19:09:03.354	38.883	54.674	141.7 19:10:36.911
4	2:21.676	35.461	39.188	1:07.027	236.3	19:17:37.300	2	2:12.584	36.327	40.264	55.993	235.8 19:12:49.495
5	2:14.235	35.819	38.846	59.570	235.8	19:19:51.535	3	3:05.604	35.493	38.664	1:51.447	235.2 19:15:55.099
6	3:23.765 P	37.136	39.147	2:07.482	233.2	19:23:15.300	4	2:10.883	36.105	38.927	55.851	233.2 19:18:05.982
7	2:24.924	51.720	38.784	54.420	146.5	19:25:40.224	5	2:09.901	36.262	38.787	54.852	235.2 19:20:15.883
8	2:08.189	35.259	38.702	54.228	234.7	19:27:48.413	6	2:09.991	36.099	38.893	54.999	234.7 19:22:25.874
9	2:08.236	35.678	38.619	<u>53.939</u>	234.7	19:29:56.649	7	2:09.815	35.840	38.357	55.618	235.2 19:24:35.689
10	2:08.005	35.261	38.521	54.223	236.3	19:32:04.654	8	2:10.267	35.609	38.677	55.981	235.8 19:26:45.956
11	2:08.157	35.269	38.335	54.553	235.8	19:34:12.811	9	2:09.353	35.680	39.113	54.560	235.8 19:28:55.309
12	2:07.979	35.528	<u>38.310</u>	54.141	235.2	19:36:20.790	10	2:09.224	35.881	38.795	54.548	235.2 19:31:04.533
13	2:07.877	35.224	38.383	54.270	235.2	19:38:28.667	11	2:08.959	35.555	38.671	54.733	235.8 19:33:13.492
14	2:07.978	35.272	38.436	54.270	235.2	19:40:36.645	12	2:08.211	35.436	38.308	54.467	236.3 19:35:21.703
15		38.137	38.971		204.9		13	2:07.909	35.340	38.387	<u>54.182</u>	236.8 19:37:29.612
<u>Q</u>		Giuseppe Cipr	iani	Lamborgh	ini Hura	can GT3 EVO	14	2:08.180	35.129	38.500	54.551	237.3 19:39:37.792
8		Сіцоорро Сірі	iui ii	Lamborgii			15	2:08.133	35.024	38.480	54.629	236.3 19:41:45.925
	AM				II Bard	ne Rampante	. 16	2:41.811	P 37.460	39.651	1:24.700	236.8 19:44:27.736
Lap D	<u>Time</u>	Sector 1	Sector 2	Sector 3	T. Spd	<u>Elapsed</u>	25		Alessandro Co	771		Ferrari 296 GT3
1	19:07:20.714	19:05:46.957	39.235	54.522	135.1	19:07:20.714	20					
2	2:06.521	35.030	37.894	53.597		19:09:27.235		AM*	Giorgio Sernag			AF Corse
3	2:05.939	34.422	37.853	53.664	237.8	19:11:33.174	Lap D	<u>Time</u>	Sector 1	Sector 2	Sector 3	T. Spd Elapsed
4	2:05.849	34.725	37.919	53.205	236.8	19:13:39.023	1	19:08:47.560	19:07:11.396	40.002	56.162	130.9 19:08:47.560
5	2:07.792	35.116	38.289	54.387	237.3	19:15:46.815	2	2:08.926	35.621	38.625	54.680	234.2 19:10:56.486
6	2:05.346	34.585	37.795	52.966	236.8	19:17:52.161	3	2:07.880	35.260	38.423	54.197	
7	4:42.232 P	34.640	38.091	3:29.501	238.9	19:22:34.393	4	2:07.416	35.035	38.103	54.278	235.8 19:15:11.782
8	2:25.499	50.811	37.979	56.709	132.6	19:24:59.892	5	2:08.061	35.623	<u>38.100</u>	54.338	237.8 19:17:19.843
9	2:06.236	34.958	38.088	53.190	236.3	19:27:06.128	6	2:07.314	35.055	38.214	54.045	237.3 19:19:27.157
10	<u>2:04.732</u>	34.353	<u>37.447</u>	<u>52.932</u>	237.3	19:29:10.860	7	5:03.658	P 34.964	38.457	3:50.237	238.4 19:24:30.815
11	2:06.583	34.168	37.640	54.775	237.3	19:31:17.443	8	2:24.851	52.565	38.468	53.818	144.5 19:26:55.666
12	2:05.055	34.299	37.609	53.147	237.3	19:33:22.498	9	2:06.605	34.733	38.110	53.762	235.2 19:29:02.271
13	2:05.235	34.099	37.745	53.391	238.4	19:35:27.733	10	2:11.894	36.246	41.920	53.728	235.8 19:31:14.165
14	2:11.827	34.803	37.793	59.231	239.4	19:37:39.560	11	2:06.276	34.698	38.233	<u>53.345</u>	235.2 19:33:20.441
15	2:05.610	34.272	37.606	53.732	238.9	19:39:45.170	12	2:06.366	34.606	38.104	53.656	236.3 19:35:26.807
16		34.384	37.629		238.4		13	2:06.779	34.917	38.116	53.746	237.3 19:37:33.586
							14	2:10.119	34.666	38.657	56.796	236.8 19:39:43.705
							15		34.692	38.118		236.3




















Lap Analysis

26		Omar Jackson			Fe	errari 296 GT3	38		Nicolò Rosi			Fe	errari 296 GT3
	PROAM	Axcil Jefferies				racing one		PROAM	Niccolò Schirò			ŀ	Kessel Racing
Lap D	Time	Sector 1	Sector 2	Sector 3	T. Spd	Elapsed	Lap D	Time	Sector 1	Sector 2	Sector 3	T. Spd	Elapsed
1	19:08:52.827	19:07:07.867	43.436	1:01.524		19:08:52.827	1	19:12:21.290	19:10:46.557	39.612	55.121		19:12:21.290
2	2:18.631	38.612	41.296	58.723		19:11:11.458	2	2:08.358	35.208	38.378	54.772	236.8	19:14:29.648
3	2:16.102	37.007	41.407	57.688		19:13:27.560	3	2:07.984	35.451	38.331	54.202		19:16:37.632
4	2:21.350 P		40.596	1:03.903		19:15:48.910	4	2:07.053	34.997	38.203	53.853		19:18:44.685
5	5:10.674	3:34.912	39.920	55.842		19:20:59.584	5	2:06.478	34.794	38.094	53.590		19:20:51.163
6	2:12.413	36.845	39.771	55.797	233.7	19:23:11.997	6	2:06.062	34.717	37.895	53.450	238.4	19:22:57.225
7	2:10.635	36.193	39.081	55.361		19:25:22.632	7	2:06.258	34.821	37.782	53.655		19:25:03.483
8	2:15.906 P		39.801	1:00.504		19:27:38.538	8	2:12.424	34.912	38.224	59.288		19:27:15.907
9	4:03.086	2:29.355	39.229	54.502		19:31:41.624	9	2:06.062	34.722	37.880	53.460		19:29:21.969
10	2:08.952	<u>35.549</u>	38.862	54.541		19:33:50.576	10	2:05.844	34.650	37.803	53.391		19:31:27.813
11	2:09.397	35.789	38.955	54.653		19:35:59.973	11	2:07.386	34.758	37.777	54.851		19:33:35.199
12	2:21.375 P		38.981	1:06.658		19:38:21.348	12	2:08.276	35.786	38.175	54.315		19:35:43.475
			00.001				13	<u>2:05.717</u>	<u>34.525</u>	<u>37.725</u>	53.467		19:37:49.192
27		Marco Pulcini		Ferr	ari 488	GT3 MY 2020	14	2:06.766	34.626	37.976	54.164		19:39:55.958
	PROAM	Eddie Cheever	· III			AF Corse	15	2:18.969 P		38.266	1:05.571		19:42:14.927
Lap D	<u>Time</u>	Sector 1	Sector 2	Sector 3	T. Spd	Elapsed		2.10.000 1			1.00.07 1		
1	19:08:12.366	19:06:39.861	38.382	54.123	143.8	19:08:12.366	54		Dexter Müller			Merced	des AMG GT3
2	2:18.059		2:49.634	1:00.930		19:10:30.425		PROAM	Yannick Mettle	r		(CBRX by SPS
3	2:06.286	34.554	38.025	53.707	234.2	19:12:36.711	Lap D	Time	Sector 1	Sector 2	Sector 3	T. Spd	Elapsed
4	2:06.146	34.470	38.083	53.593		19:14:42.857	1	19:08:15.775	19:06:36.467	40.311	58.997	145.1	19:08:15.775
5	3:33.464 P		46.670	2:09.905		19:18:16.321	2	2:08.835	35.594	38.474	54.767		19:10:24.610
6	2:27.347	51.261	38.081	58.005		19:20:43.668	3	2:08.951	35.439	38.411	55.101		19:12:33.561
7	2:05.072	34.384	37.842	<u>52.846</u>		19:22:48.740	4	2:55.796 P		38.570	1:41.933		19:15:29.357
8	2:05.829	2	2:43.110	53.407		19:24:54.569	5	2:21.689	50.550	37.903	53.236		19:17:51.046
9	2:08.781	34.584	38.234	55.963		19:27:03.350	6	2:06.374	34.864	38.153	53.357		19:19:57.420
10	3:10.489 P		38.016	1:57.865		19:30:13.839	7	2:07.509	35.478	38.225	53.806		19:22:04.929
11	2:24.469	50.874	39.037	54.558		19:32:38.308	8	2:10.954	35.250	39.976	55.728		19:24:15.883
12	2:05.742	34.546	37.869	53.327		19:34:44.050	9	2:06.629	35.029	37.882	53.718		19:26:22.512
13	2:05.677	34.374	37.924	53.379		19:36:49.727	10	2:06.897	34.800	38.111	53.986		19:28:29.409
14	2:05.912	34.420	37.937	53.555		19:38:55.639	11	2:11.241	35.222	38.957	57.062		19:30:40.650
15		34.439	38.390		233.2		12	2:06.558	34.804	38.021	53.733		19:32:47.208
						070 51/00	13	2:06.281	34.890	37.937	53.454		19:34:53.489
33		Miloš Pavlović		Lamborghin	ii Hurac	an GT3 EVO2	14	<u>=.00.20 .</u>	35.219	38.047	00.101	239.4	10.0 1.001 100
	PROAM	Sanporn Jao-J	avanil		Bona	ıldi Motorsport					_		
Lap D	<u>Time</u>	Sector 1	Sector 2	Sector 3	T. Spd	<u>Elapsed</u>	55		Laurent De Me	eus	Feri	ari 488 (GT3 MY 2020
1	19:08:35.628	19:07:00.786	39.514	55.328	144.9	19:08:35.628		PROAM	Jamie Stanley				AF Corse
2	2:10.290	35.189	38.520	56.581	233.2	19:10:45.918	Lap D	<u>Time</u>	Sector 1	Sector 2	Sector 3	T. Spd	Elapsed
3	2:10.537	36.864	38.850	54.823	235.2	19:12:56.455	1	19:07:54.654	19:06:18.132	40.121	56.401	147.1	19:07:54.654
4	2:08.948	35.242	38.794	54.912	235.8	19:15:05.403	2	2:10.556	36.043	39.292	55.221	237.8	19:10:05.210
5	2:06.743	34.760	<u>37.866</u>	54.117	234.7	19:17:12.146	3	2:09.302	35.739	38.922	54.641	238.4	19:12:14.512
6	2:07.585	35.186	38.291	54.108	236.3	19:19:19.731	4	2:08.348	35.415	38.653	54.280	241.6	19:14:22.860
7	2:06.870	<u>34.452</u>	38.135	54.283	235.8	19:21:26.601	5	2:07.631	35.212	38.313	54.106	239.4	19:16:30.491
8	2:07.941	35.103	37.982	54.856	236.3	19:23:34.542	6	3:08.682 P	35.826	39.109	1:53.747	239.4	19:19:39.173
9	2:17.210 P		38.556	1:03.306		19:25:51.752	7	2:38.849	58.098	41.865	58.886		19:22:18.022
10	4:36.366	3:00.255	39.162	56.949	145.9	19:30:28.118	8	2:07.742	35.109	38.103			19:24:25.764
11	2:14.611	34.988	38.807	1:00.816	235.8	19:32:42.729	9	2:14.902	35.151	38.374	1:01.377		19:26:40.666
12	2:08.861	35.157	38.142	55.562		19:34:51.590	10	2:07.879	35.167	38.391	54.321	239.4	19:28:48.545
13	2:07.092	34.945	38.163	53.984		19:36:58.682	11	2:08.232	35.182	38.909	54.141		19:30:56.777
14	2:06.834	34.711	38.286	53.837		19:39:05.516	12	2:07.444	35.141	38.407	53.896		19:33:04.221
15	2:19.888 P		38.818	1:06.138		19:41:25.404	13	2:14.425	38.483	40.787	55.155		19:35:18.646
							14	2:06.320	<u>34.774</u>	<u>38.075</u>	53.471		19:37:24.966
							15	2:07.587	34.876	38.471	54.240	240.5	19:39:32.553
							15 16	2:07.587 2:07.043					19:39:32.553
									34.876 34.777 38.109	38.471 38.392 42.428			




















Lap Analysis

61		Jean-Claude S	aada	Fer	rari 488	GT3 MY 2020	71		Franck Dezote	ux	Fer	rari 488	GT3 MY 202
	AM*	Conrad Grunev	vald			AF Corse		AM					AF Cors
Lap D	<u>Time</u>	Sector 1	Sector 2	Sector 3	T. Spd	Elapsed	Lap D	<u>Time</u>	Sector 1	Sector 2	Sector 3	T. Spd	Elapsed
1	19:07:43.047	19:06:07.816	39.212	56.019	134.1	19:07:43.047	1	19:08:12.034	19:06:35.965	40.377	55.692	147.1	19:08:12.03
2	2:10.176	35.486	38.807	55.883	234.7	19:09:53.223	2	2:11.951	35.720	38.950	57.281	238.4	19:10:23.98
3	2:09.210	35.289	38.450	55.471	236.3	19:12:02.433	3	2:08.806	35.402	38.553	54.851	237.3	19:12:32.7
4	2:08.903	35.103	38.939	54.861	235.8	19:14:11.336	4	2:08.188	35.403	38.277	54.508	238.9	19:14:40.9
5	2:09.522	35.763	38.097	55.662	236.8	19:16:20.858	5	2:12.897	35.350	38.513	59.034	238.9	19:16:53.8
6	2:08.545	35.140	38.276	55.129	237.8	19:18:29.403	6	2:09.133	35.499	38.489	55.145	237.8	19:19:03.0
7	2:08.199	34.871	38.311	55.017	236.3	19:20:37.602	7	2:08.353	35.359	38.394	54.600	237.8	19:21:11.3
8	3:13.960 P	35.259	39.029	1:59.672	238.9	19:23:51.562	8	2:07.804	35.162	38.626	<u>54.016</u>	238.4	19:23:19.1
9	2:26.058	52.327	38.716	55.015	145.1	19:26:17.620	9	2:57.079 F	35.232	38.374	1:43.473	237.3	19:26:16.2
10	2:08.126	35.195	38.516	54.415	236.8	19:28:25.746	10	2:25.589	51.864	39.252	54.473	144.7	19:28:41.8
11	2:07.486	34.951	38.104	54.431	233.7	19:30:33.232	11	<u>2:07.431</u>	34.942	38.253	54.236	237.3	19:30:49.2
12	2:08.058	35.259	38.175	54.624	234.7	19:32:41.290	12	2:08.330	34.957	38.704	54.669	237.8	19:32:57.5
13	2:07.584	35.146	38.201	54.237	236.3	19:34:48.874	13	2:08.376	35.191	38.350	54.835	238.4	19:35:05.9
14	2:07.347	34.872	<u>37.936</u>	54.539	238.9	19:36:56.221	14	2:07.556	35.025	38.297	54.234	238.4	19:37:13.5
15	2:07.398	34.789	38.175	54.434	240.0	19:39:03.619	15	2:07.624	35.117	38.284	54.223	239.4	19:39:21.1
16	2:07.042	35.000	37.979	<u>54.063</u>	235.8	19:41:10.661	16	2:07.580	35.119	<u>38.196</u>	54.265	238.9	19:41:28.7
17		38.735	42.938		239.4		17		36.228	45.356		239.4	
65		Heiko Neuman	n	Mer	cedes A	MG GT3 2020	84		Andrew Gilbert			McLa	ren 720S G
	AM	Timo Rumpfkei	l		Te	eam Motopark		PROAM	Fran Rueda		Altitud	e Racing	by Optimu
Lap D	<u>Time</u>	Sector 1	Sector 2	Sector 3	T. Spd	<u>Elapsed</u>	Lap D	<u>Time</u>	Sector 1	Sector 2	Sector 3	T. Spd	Elapsed
1	19:12:53.755	19:11:21.818	38.080	53.857	150.6	19:12:53.755	1	19:07:30.285	19:05:53.121	40.650	56.514	117.9	19:07:30.2
2	2:11.091	35.840	38.434	56.817	236.3	19:15:04.846	2	2:11.463	36.355	39.264	55.844	233.2	19:09:41.7
3	2:04.656	34.321	37.632	52.703	235.2	19:17:09.502	3	2:09.687	35.760	38.938	54.989	234.2	19:11:51.4
4	2:04.488	34.080	37.560	52.848	236.3	19:19:13.990	4	3:30.341 F	35.970	38.558	2:15.813	234.7	19:15:21.7
5	2:03.860	33.981	37.332	52.547	236.3	19:21:17.850	5	2:23.789	51.761	38.195	53.833	141.9	19:17:45.5
6	2:03.850	33.804	37.671	<u>52.375</u>	236.3	19:23:21.700	6	2:07.361	35.245	38.404	<u>53.712</u>	233.7	19:19:52.9
7	2:03.586	33.785	37.386	52.415	236.8	19:25:25.286	7	2:10.884	36.087	39.184	55.613	234.2	19:22:03.8
8	2:09.717 P	33.778	37.838	58.101	236.8	19:27:35.003	8	2:07.330	35.070	38.345	53.915	233.2	19:24:11.1
9	3:20.270	1:44.596	37.724	57.950	152.1	19:30:55.273	9	2:07.218	35.283	<u>37.925</u>	54.010	234.7	19:26:18.3
10	2:04.598	34.084	37.584	52.930	236.3	19:32:59.871	10	2:08.086	35.203	38.341	54.542	234.7	19:28:26.4
11	2:04.917	33.942	37.550	53.425	236.8	19:35:04.788	11	2:07.240	35.056	38.017	54.167	234.2	19:30:33.6
12	2:03.757	33.827	37.551	52.379	237.8	19:37:08.545	12	2:08.165	35.160	38.306	54.699	234.7	19:32:41.8
13	2:03.899	<u>33.755</u>	<u>37.296</u>	52.848	237.8	19:39:12.444	13	2:09.286	35.144	38.519	55.623	234.2	19:34:51.1
14	2:04.807	33.945	37.672	53.190	237.8	19:41:17.251	14	2:06.732	34.837	38.094	53.801	235.8	19:36:57.8
15	2:16.008 P	34.592	40.728	1:00.688	237.3	19:43:33.259	15	2:07.198	35.072	38.220	53.906	235.8	19:39:05.0
							16		34.941	38.343		235.8	







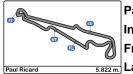














Lap Analysis

	5.8	Lap Ana	iyəiə										
88		Gino Forgione		Ferr	ari 488	GT3 MY 2020	133	}	Murat Ruhi Cul	hadaroglu		Ferrari	488 GT3 Evo
	AM*	Andrea Monter	mini			AF Corse		AM	Emanuele Mar	ia Tabacchi		ŀ	Kessel Racing
Lap D	<u>Time</u>	Sector 1	Sector 2	Sector 3	T. Spd	Elapsed	Lap D	<u>Time</u>	Sector 1	Sector 2	Sector 3	T. Spd	Elapsed
1 '	19:08:11.359	19:06:35.007	40.081	56.271	135.6	19:08:11.359	1	19:07:24.288	19:05:47.584	41.114	55.590	128.8	19:07:24.288
2	2:09.994	35.479	38.935	55.580	236.3	19:10:21.353	2	2:09.693	35.712	39.067	54.914	235.8	19:09:33.981
3	2:10.143	36.348	38.817	54.978	236.3	19:12:31.496	3	2:10.394	35.968	39.190	55.236	235.8	19:11:44.375
4	2:08.737	35.438	38.480	54.819	237.8	19:14:40.233	4	2:10.018	35.982	39.124	54.912	235.2	19:13:54.393
5	2:08.918	35.380	38.399	55.139	236.8	19:16:49.151	5	2:10.586	37.348	38.861	54.377	234.2	19:16:04.979
6	2:08.422	35.240	38.447	54.735	236.3	19:18:57.573	6	2:09.116	35.664	38.877	54.575	235.2	19:18:14.095
7	2:58.005 P	35.057	38.955	1:43.993	237.8	19:21:55.578	7	2:17.028 P	35.936	39.105	1:01.987	235.8	19:20:31.123
8	2:28.500	51.375	39.061	58.064	149.5	19:24:24.078	8	3:40.660	2:05.538	38.649	56.473	130.9	19:24:11.783
9	3:07.641 P	34.957	39.541	1:53.143	236.8	19:27:31.719	9	2:07.256	35.145	38.011	54.100	234.2	19:26:19.039
10	2:28.769	51.301	40.189	57.279	148.9	19:30:00.488	10	2:09.450	34.863	39.195	55.392	234.7	19:28:28.489
11	2:07.581	34.967	38.115	54.499	237.8	19:32:08.069	11	2:06.310	34.895	37.621	53.794	234.2	19:30:34.799
12	2:07.172	34.667	38.225	54.280	238.4	19:34:15.241	12	2:15.323	34.539	39.356	1:01.428	235.2	19:32:50.122
13	2:10.492	34.919	38.794	56.779	237.8	19:36:25.733	13	2:05.794	34.536	37.749	53.509	235.8	19:34:55.916
14	<u>2:06.645</u>	<u>34.605</u>	<u>37.867</u>	<u>54.173</u>	238.4	19:38:32.378	14	2:05.674	34.227	38.039	53.408	237.3	19:37:01.590
15	2:07.667	35.023	38.212	54.432	237.8	19:40:40.045	15	2:13.777	34.489	37.556	1:01.732	235.8	19:39:15.367
16		37.125	40.033		237.8		16	2:05.003	34.241	<u>37.460</u>	<u>53.302</u>	236.3	19:41:20.370
91		Ernst Kirchmay	vr .		Ferrari	488 GT3 Evo	17	2:24.482 P	37.671	41.686	1:05.125	235.8	19:43:44.852
	AM	Philipp Baron		Ta	am Bar	on Motorsport	777	•	Marcin Jedlińsk	ki		Audi F	R8 LMS 2018
Lap D	Time	Sector 1	Sector 2	Sector 3	T. Spd	Elapsed		PROAM	Karol Basz				Olimp Racing
	19:07:17.682	19:05:43.882	39.395	54.405		19:07:17.682	Lap D	Time	Sector 1	Sector 2	Sector 3	T. Spd	Elapsed
2	2:05.095	34.334	37.665	53.096		19:09:22.777	1	19:11:06.388	19:09:32.681	37.986	55.721	119.3	19:11:06.388
3													
	2:05.031	34.205	37.639	53.187		19:11:27.808	2	2:07.106	35.174	38.161	53.771	238.4	19:13:13.494
4	2:08.321	34.205 35.842	37.639 39.149		237.8	19:11:27.808 19:13:36.129	2	2:07.106 2:05.776	35.174 34.748	38.161 37.555	53.771 53.473		19:13:13.494 19:15:19.270
5		35.842		53.187	237.8 235.2							238.9	
	2:08.321	35.842	39.149	53.187 53.330	237.8 235.2 236.3	19:13:36.129	3	2:05.776	34.748	37.555	53.473	238.9 239.4	19:15:19.270
5	2:08.321 3:48.001 P	35.842 34.443	39.149 38.024	53.187 53.330 2:35.534	237.8 235.2 236.3 120.6	19:13:36.129 19:17:24.130	3 4	2:05.776 2:05.904	34.748 34.408	37.555 37.619	53.473 53.877	238.9 239.4 240.5	19:15:19.270 19:17:25.174
5 6	2:08.321 3:48.001 P 2:32.410	35.842 34.443 55.313	39.149 38.024 40.438	53.187 53.330 2:35.534 56.659	237.8 235.2 236.3 120.6 230.7	19:13:36.129 19:17:24.130 19:19:56.540	3 4 5	2:05.776 2:05.904 2:05.900	34.748 34.408 34.338 34.385	37.555 37.619 37.890	53.473 53.877 53.672	238.9 239.4 240.5 240.0	19:15:19.270 19:17:25.174 19:19:31.074
5 6 7	2:08.321 3:48.001 P 2:32.410 2:07.882	35.842 34.443 55.313 35.540	39.149 38.024 40.438 38.526	53.187 53.330 2:35.534 56.659 53.816	237.8 235.2 236.3 120.6 230.7 232.7	19:13:36.129 19:17:24.130 19:19:56.540 19:22:04.422	3 4 5 6	2:05.776 2:05.904 2:05.900 2:05.215	34.748 34.408 34.338 34.385	37.555 37.619 37.890 37.496	53.473 53.877 53.672 53.334	238.9 239.4 240.5 240.0 240.5	19:15:19.270 19:17:25.174 19:19:31.074 19:21:36.289
5 6 7 8	2:08.321 3:48.001 P 2:32.410 2:07.882 2:14.356	35.842 34.443 55.313 35.540 35.291	39.149 38.024 40.438 38.526 38.175	53.187 53.330 2:35.534 56.659 53.816 1:00.890	237.8 235.2 236.3 120.6 230.7 232.7 231.7	19:13:36.129 19:17:24.130 19:19:56.540 19:22:04.422 19:24:18.778	3 4 5 6 7	2:05.776 2:05.904 2:05.900 2:05.215 2:12.725 P	34.748 34.408 34.338 34.385 35.267	37.555 37.619 37.890 37.496 37.832	53.473 53.877 53.672 53.334 59.626	238.9 239.4 240.5 240.0 240.5 142.8	19:15:19.270 19:17:25.174 19:19:31.074 19:21:36.289 19:23:49.014
5 6 7 8 9	2:08.321 3:48.001 P 2:32.410 2:07.882 2:14.356 2:08.970	35.842 34.443 55.313 35.540 35.291 35.495	39.149 38.024 40.438 38.526 38.175 39.072	53.187 53.330 2:35.534 56.659 53.816 1:00.890 54.403	237.8 235.2 236.3 120.6 230.7 232.7 231.7 233.2	19:13:36.129 19:17:24.130 19:19:56.540 19:22:04.422 19:24:18.778 19:26:27.748	3 4 5 6 7 8	2:05.776 2:05.904 2:05.900 2:05.215 2:12.725 P 3:54.928	34.748 34.408 34.338 34.385 35.267 2:20.207	37.555 37.619 37.890 37.496 37.832 41.272	53.473 53.877 53.672 53.334 59.626 53.449	238.9 239.4 240.5 240.0 240.5 142.8 238.9	19:15:19.270 19:17:25.174 19:19:31.074 19:21:36.289 19:23:49.014 19:27:43.942
5 6 7 8 9	2:08.321 3:48.001 P 2:32.410 2:07.882 2:14.356 2:08.970 2:08.443	35.842 34.443 55.313 35.540 35.291 35.495 35.067	39.149 38.024 40.438 38.526 38.175 39.072 38.907	53.187 53.330 2:35.534 56.659 53.816 1:00.890 54.403 54.469	237.8 235.2 236.3 120.6 230.7 232.7 231.7 233.2 232.7	19:13:36.129 19:17:24.130 19:19:56.540 19:22:04.422 19:24:18.778 19:26:27.748 19:28:36.191	3 4 5 6 7 8 9	2:05.776 2:05.904 2:05.900 2:05.215 2:12.725 3:54.928 2:04.665	34.748 34.408 34.338 34.385 35.267 2:20.207 34.159	37.555 37.619 37.890 37.496 37.832 41.272 37.369	53.473 53.877 53.672 53.334 59.626 53.449 53.137	238.9 239.4 240.5 240.0 240.5 142.8 238.9 238.4	19:15:19.270 19:17:25.174 19:19:31.074 19:21:36.289 19:23:49.014 19:27:43.942 19:29:48.607
5 6 7 8 9 10	2:08.321 3:48.001 P 2:32.410 2:07.882 2:14.356 2:08.970 2:08.443 2:08.800	35.842 34.443 55.313 35.540 35.291 35.495 35.067 35.385 35.043	39.149 38.024 40.438 38.526 38.175 39.072 38.907 38.884	53.187 53.330 2:35.534 56.659 53.816 1:00.890 54.403 54.469 54.531 54.015	237.8 235.2 236.3 120.6 230.7 232.7 231.7 233.2 232.7 234.2	19:13:36.129 19:17:24.130 19:19:56.540 19:22:04.422 19:24:18.778 19:26:27.748 19:28:36.191 19:30:44.991	3 4 5 6 7 8 9 10	2:05.776 2:05.904 2:05.900 2:05.215 2:12.725 3:54.928 2:04.665 2:04.985 2:12.720 P	34.748 34.408 34.338 34.385 35.267 2:20.207 34.159 34.128 34.478	37.555 37.619 37.890 37.496 37.832 41.272 37.369 37.590	53.473 53.877 53.672 53.334 59.626 53.449 53.137 53.267 1:00.488	238.9 239.4 240.5 240.0 240.5 142.8 238.9 238.4 238.9	19:15:19.270 19:17:25.174 19:19:31.074 19:21:36.289 19:23:49.014 19:27:43.942 19:29:48.607 19:31:53.592 19:34:06.312
5 6 7 8 9 10 11	2:08.321 3:48.001 P 2:32.410 2:07.882 2:14.356 2:08.970 2:08.443 2:08.800 2:07.566	35.842 34.443 55.313 35.540 35.291 35.495 35.067 35.385 35.043	39.149 38.024 40.438 38.526 38.175 39.072 38.907 38.884 38.508	53.187 53.330 2:35.534 56.659 53.816 1:00.890 54.403 54.469 54.531 54.015 2:38.872	237.8 235.2 236.3 120.6 230.7 232.7 231.7 233.2 232.7 234.2 233.7	19:13:36.129 19:17:24.130 19:19:56.540 19:22:04.422 19:24:18.778 19:26:27.748 19:28:36.191 19:30:44.991 19:32:52.557	3 4 5 6 7 8 9	2:05.776 2:05.904 2:05.900 2:05.215 2:12.725 P 3:54.928 2:04.665 2:04.985 2:12.720 P	34.748 34.408 34.338 34.385 35.267 2:20.207 34.159 34.128 34.478 Kiki Sak Nana	37.555 37.619 37.890 37.496 37.832 41.272 37.369 37.590	53.473 53.877 53.672 53.334 59.626 53.449 53.137 53.267 1:00.488	238.9 239.4 240.5 240.0 240.5 142.8 238.9 238.4 238.9	19:15:19.270 19:17:25.174 19:19:31.074 19:21:36.289 19:23:49.014 19:27:43.942 19:29:48.607 19:31:53.592 19:34:06.312 MG GT3 2023
5 6 7 8 9 10 11 12 13	2:08.321 3:48.001 P 2:32.410 2:07.882 2:14.356 2:08.970 2:08.443 2:08.800 2:07.566 3:53.882 P	35.842 34.443 55.313 35.540 35.291 35.495 35.067 35.385 35.043 35.680	39.149 38.024 40.438 38.526 38.175 39.072 38.907 38.884 38.508 39.330	53.187 53.330 2:35.534 56.659 53.816 1:00.890 54.403 54.469 54.531 54.015 2:38.872	237.8 235.2 236.3 120.6 230.7 232.7 231.7 233.2 232.7 234.2 233.7	19:13:36.129 19:17:24.130 19:19:56.540 19:22:04.422 19:24:18.778 19:26:27.748 19:28:36.191 19:30:44.991 19:32:52.557 19:36:46.439	3 4 5 6 7 8 9 10 11	2:05.776 2:05.904 2:05.900 2:05.215 2:12.725 P 3:54.928 2:04.665 2:12.720 P	34.748 34.408 34.338 34.385 35.267 2:20.207 34.159 34.428 34.478 Kiki Sak Nana Adam Osieka	37.555 37.619 37.890 37.496 37.832 41.272 37.369 37.590 37.754	53.473 53.877 53.672 53.334 59.626 53.449 53.137 53.267 1:00.488	238.9 239.4 240.5 240.0 240.5 142.8 238.9 238.4 238.9	19:15:19.270 19:17:25.174 19:19:31.074 19:21:36.289 19:23:49.014 19:27:43.942 19:29:48.607 19:31:53.592 19:34:06.312 MG GT3 2023 GetSpeed
5 6 7 8 9 10 11 12 13	2:08.321 3:48.001 P 2:32.410 2:07.882 2:14.356 2:08.970 2:08.443 2:08.800 2:07.566 3:53.882 P	35.842 34.443 55.313 35.540 35.291 35.495 35.067 35.385 35.043 35.680 51.159	39.149 38.024 40.438 38.526 38.175 39.072 38.907 38.884 38.508 39.330 38.387	53.187 53.330 2:35.534 56.659 53.816 1:00.890 54.403 54.469 54.531 54.015 2:38.872	237.8 235.2 236.3 120.6 230.7 232.7 231.7 233.2 232.7 234.2 233.7 146.5	19:13:36.129 19:17:24.130 19:19:56.540 19:22:04.422 19:24:18.778 19:26:27.748 19:28:36.191 19:30:44.991 19:32:52.557 19:36:46.439	3 4 5 6 7 8 9 10	2:05.776 2:05.904 2:05.900 2:05.215 2:12.725 P 3:54.928 2:04.665 2:04.985 2:12.720 P	34.748 34.408 34.338 34.385 35.267 2:20.207 34.159 34.128 34.478 Kiki Sak Nana	37.555 37.619 37.890 37.496 37.832 41.272 37.369 37.590	53.473 53.877 53.672 53.334 59.626 53.449 53.137 53.267 1:00.488 Merc	238.9 239.4 240.5 240.0 240.5 142.8 238.9 238.4 238.9 cedes Al	19:15:19.270 19:17:25.174 19:19:31.074 19:21:36.289 19:23:49.014 19:27:43.942 19:29:48.607 19:31:53.592 19:34:06.312 MG GT3 2023 GetSpeed Elapsed
5 6 7 8 9 10 11 12 13	2:08.321 3:48.001 P 2:32.410 2:07.882 2:14.356 2:08.970 2:08.443 2:08.800 2:07.566 3:53.882 P	35.842 34.443 55.313 35.540 35.291 35.495 35.067 35.385 35.043 35.680 51.159	39.149 38.024 40.438 38.526 38.175 39.072 38.907 38.884 38.508 39.330 38.387	53.187 53.330 2:35.534 56.659 53.816 1:00.890 54.403 54.469 54.531 54.015 2:38.872	237.8 235.2 236.3 120.6 230.7 232.7 231.7 233.2 232.7 234.2 233.7 146.5	19:13:36.129 19:17:24.130 19:19:56.540 19:22:04.422 19:24:18.778 19:26:27.748 19:28:36.191 19:30:44.991 19:32:52.557 19:36:46.439	3 4 5 6 7 8 9 10 11 786	2:05.776 2:05.904 2:05.900 2:05.215 2:12.725 2:04.665 2:04.985 2:12.720 P	34.748 34.408 34.338 34.385 35.267 2:20.207 34.159 34.128 34.478 Kiki Sak Nana Adam Osieka Sector 1 19:08:05.695	37.555 37.619 37.890 37.496 37.832 41.272 37.369 37.590 37.754	53.473 53.877 53.672 53.334 59.626 53.439 53.137 53.267 1:00.488 Merco	238.9 239.4 240.5 240.0 240.5 142.8 238.9 238.4 238.9 Deedes Al	19:15:19.270 19:17:25.174 19:19:31.074 19:21:36.289 19:23:49.014 19:27:43.942 19:29:48.607 19:31:53.592 19:34:06.312 MG GT3 2023 GetSpeed Elapsed 19:09:38.571
5 6 7 8 9 10 11 12 13	2:08.321 3:48.001 P 2:32.410 2:07.882 2:14.356 2:08.970 2:08.443 2:08.800 2:07.566 3:53.882 P	35.842 34.443 55.313 35.540 35.291 35.495 35.067 35.385 35.043 35.680 51.159	39.149 38.024 40.438 38.526 38.175 39.072 38.907 38.884 38.508 39.330 38.387	53.187 53.330 2:35.534 56.659 53.816 1:00.890 54.403 54.469 54.531 54.015 2:38.872	237.8 235.2 236.3 120.6 230.7 232.7 231.7 233.2 232.7 234.2 233.7 146.5	19:13:36.129 19:17:24.130 19:19:56.540 19:22:04.422 19:24:18.778 19:26:27.748 19:28:36.191 19:30:44.991 19:32:52.557 19:36:46.439	3 4 5 6 7 8 9 10 11 786	2:05.776 2:05.904 2:05.900 2:05.215 2:12.725 3:54.928 2:04.665 2:04.985 2:12.720 P AM Time 19:09:38.571 2:08.091	34.748 34.408 34.338 34.385 35.267 2:20.207 34.159 34.128 34.478 Kiki Sak Nana Adam Osieka Sector 1 19:08:05.695 35.353	37.555 37.619 37.890 37.496 37.832 41.272 37.369 37.590 37.754 Sector 2 38.565 38.519	53.473 53.877 53.672 53.334 59.626 53.449 53.137 53.267 1:00.488 Merc Sector 3 54.311 54.219	238.9 239.4 240.5 240.0 240.5 142.8 238.9 238.4 238.9 Ceedes Al	19:15:19.270 19:17:25.174 19:19:31.074 19:21:36.289 19:23:49.014 19:27:43.942 19:29:48.607 19:31:53.592 19:34:06.312 MG GT3 2023 GetSpeed Elapsed 19:09:38.571 19:11:46.662
5 6 7 8 9 10 11 12 13	2:08.321 3:48.001 P 2:32.410 2:07.882 2:14.356 2:08.970 2:08.443 2:08.800 2:07.566 3:53.882 P	35.842 34.443 55.313 35.540 35.291 35.495 35.067 35.385 35.043 35.680 51.159	39.149 38.024 40.438 38.526 38.175 39.072 38.907 38.884 38.508 39.330 38.387	53.187 53.330 2:35.534 56.659 53.816 1:00.890 54.403 54.469 54.531 54.015 2:38.872	237.8 235.2 236.3 120.6 230.7 232.7 231.7 233.2 232.7 234.2 233.7 146.5	19:13:36.129 19:17:24.130 19:19:56.540 19:22:04.422 19:24:18.778 19:26:27.748 19:28:36.191 19:30:44.991 19:32:52.557 19:36:46.439	3 4 5 6 7 8 9 10 11 786	2:05.776 2:05.904 2:05.900 2:05.215 2:12.725 3:54.928 2:04.665 2:04.985 2:12.720 P AM Time 19:09:38.571 2:08.091 2:08.163	34.748 34.408 34.338 34.385 35.267 2:20.207 34.159 34.128 34.478 Kiki Sak Nana Adam Osieka Sector 1 19:08:05.695	37.555 37.619 37.890 37.496 37.832 41.272 37.369 37.590 37.754	53.473 53.877 53.672 53.334 59.626 53.449 53.137 53.267 1:00.488 Merc Sector 3 54.311 54.219 54.280	238.9 239.4 240.5 240.0 240.5 142.8 238.9 238.4 238.9 Deedes Al 147.7 233.7 234.7	19:15:19.270 19:17:25.174 19:19:31.074 19:21:36.289 19:23:49.014 19:27:43.942 19:29:48.607 19:31:53.592 19:34:06.312 MG GT3 2023 GetSpeed Elapsed 19:09:38.571 19:11:46.662 19:13:54.825
5 6 7 8 9 10 11 12 13	2:08.321 3:48.001 P 2:32.410 2:07.882 2:14.356 2:08.970 2:08.443 2:08.800 2:07.566 3:53.882 P	35.842 34.443 55.313 35.540 35.291 35.495 35.067 35.385 35.043 35.680 51.159	39.149 38.024 40.438 38.526 38.175 39.072 38.907 38.884 38.508 39.330 38.387	53.187 53.330 2:35.534 56.659 53.816 1:00.890 54.403 54.469 54.531 54.015 2:38.872	237.8 235.2 236.3 120.6 230.7 232.7 231.7 233.2 232.7 234.2 233.7 146.5	19:13:36.129 19:17:24.130 19:19:56.540 19:22:04.422 19:24:18.778 19:26:27.748 19:28:36.191 19:30:44.991 19:32:52.557 19:36:46.439	3 4 5 6 7 8 9 10 11 786	2:05.776 2:05.904 2:05.900 2:05.215 2:12.725 3:54.928 2:04.665 2:04.985 2:12.720 P AM Time 19:09:38.571 2:08.091 2:08.163 2:09.148	34.748 34.408 34.338 34.385 35.267 2:20.207 34.159 34.128 34.478 Kiki Sak Nana Adam Osieka Sector 1 19:08:05.695 35.353 35.342 36.453	37.555 37.619 37.890 37.496 37.832 41.272 37.369 37.590 37.754 Sector 2 38.565 38.519 38.541 38.260	53.473 53.877 53.672 53.334 59.626 53.449 53.137 53.267 1:00.488 Merc Sector 3 54.311 54.219 54.280 54.435	238.9 239.4 240.5 240.0 240.5 142.8 238.9 238.4 238.9 2edes Al 147.7 233.7 234.7	19:15:19.270 19:17:25.174 19:19:31.074 19:21:36.289 19:23:49.014 19:27:43.942 19:31:53.592 19:34:06.312 MG GT3 2023 GetSpeed Elapsed 19:09:38.571 19:11:46.662 19:13:54.825 19:16:03.973
5 6 7 8 9 10 11 12 13	2:08.321 3:48.001 P 2:32.410 2:07.882 2:14.356 2:08.970 2:08.443 2:08.800 2:07.566 3:53.882 P	35.842 34.443 55.313 35.540 35.291 35.495 35.067 35.385 35.043 35.680 51.159	39.149 38.024 40.438 38.526 38.175 39.072 38.907 38.884 38.508 39.330 38.387	53.187 53.330 2:35.534 56.659 53.816 1:00.890 54.403 54.469 54.531 54.015 2:38.872	237.8 235.2 236.3 120.6 230.7 232.7 231.7 233.2 232.7 234.2 233.7 146.5	19:13:36.129 19:17:24.130 19:19:56.540 19:22:04.422 19:24:18.778 19:26:27.748 19:28:36.191 19:30:44.991 19:32:52.557 19:36:46.439	3 4 5 6 7 8 9 10 11 786	2:05.776 2:05.904 2:05.900 2:05.215 2:12.725 3:54.928 2:04.665 2:04.985 2:12.720 P AM Time 19:09:38.571 2:08.091 2:08.163	34.748 34.408 34.338 34.385 35.267 2:20.207 34.159 34.128 34.478 Kiki Sak Nana Adam Osieka Sector 1 19:08:05.695 35.353 35.342	37.555 37.619 37.890 37.496 37.832 41.272 37.369 37.590 37.754 Sector 2 38.565 38.519 38.541	53.473 53.877 53.672 53.334 59.626 53.449 53.137 53.267 1:00.488 Merc Sector 3 54.311 54.219 54.280 54.435 54.034	238.9 239.4 240.5 240.0 240.5 142.8 238.9 238.4 238.9 cedes Al 147.7 233.7 234.7 234.7 234.2	19:15:19.270 19:17:25.174 19:19:31.074 19:21:36.289 19:23:49.014 19:27:43.942 19:29:48.607 19:31:53.592 19:34:06.312 MG GT3 2023 GetSpeed Elapsed 19:09:38.571 19:11:46.662 19:13:54.825 19:16:03.973 19:18:11.933
5 6 7 8 9 10 11 12 13	2:08.321 3:48.001 P 2:32.410 2:07.882 2:14.356 2:08.970 2:08.443 2:08.800 2:07.566 3:53.882 P	35.842 34.443 55.313 35.540 35.291 35.495 35.067 35.385 35.043 35.680 51.159	39.149 38.024 40.438 38.526 38.175 39.072 38.907 38.884 38.508 39.330 38.387	53.187 53.330 2:35.534 56.659 53.816 1:00.890 54.403 54.469 54.531 54.015 2:38.872	237.8 235.2 236.3 120.6 230.7 232.7 231.7 233.2 232.7 234.2 233.7 146.5	19:13:36.129 19:17:24.130 19:19:56.540 19:22:04.422 19:24:18.778 19:26:27.748 19:28:36.191 19:30:44.991 19:32:52.557 19:36:46.439	3 4 5 6 7 8 9 10 11 786	2:05.776 2:05.904 2:05.900 2:05.215 2:12.725 3:54.928 2:04.665 2:04.985 2:12.720 P AM Time 19:09:38.571 2:08.091 2:08.163 2:09.148	34.748 34.408 34.338 34.385 35.267 2:20.207 34.159 34.128 34.478 Kiki Sak Nana Adam Osieka Sector 1 19:08:05.695 35.353 35.342 36.453	37.555 37.619 37.890 37.496 37.832 41.272 37.369 37.590 37.754 Sector 2 38.565 38.519 38.541 38.260	53.473 53.877 53.672 53.334 59.626 53.449 53.137 53.267 1:00.488 Merc Sector 3 54.311 54.219 54.280 54.435 54.034	238.9 239.4 240.5 240.0 240.5 142.8 238.9 238.4 238.9 cedes Al 147.7 233.7 234.7 234.7 234.2	19:15:19.270 19:17:25.174 19:19:31.074 19:21:36.289 19:23:49.014 19:27:43.942 19:31:53.592 19:34:06.312 MG GT3 2023 GetSpeed Elapsed 19:09:38.571 19:11:46.662 19:13:54.825 19:16:03.973









7

8 9

10

11

12

13

14

15

2:07.618

2:31.284

2:06.395

2:05.629

2:05.532

2:05.379

2:05.140

3:19.811 P



35.460

35.447

53.354

34.887

34.349

34.328

34.396

34.164

<u>34.148</u>

38.223

39.013

39.385

37.974

37.981

37.966

37.848

37.898

37.862



53.135



53.935 234.2 19:22:28.452

2:05.351 234.2 19:25:48.263

58.545 142.2 19:28:19.547

53.534 232.7 19:30:25.942

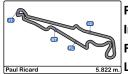
53.299 233.2 19:32:31.571

53.238 233.7 19:34:37.103

<u>53.078</u> 234.7 19:38:47.622

234.7

233.7 19:36:42.482





Lap Analysis

911			Axel Blom		Merc	cedes Al	MG GT3 2023
	PROAM		Steve Jans				GetSpeed
Lap D	<u>Time</u>		Sector 1	Sector 2	Sector 3	T. Spd	Elapsed
1	19:09:21.972		19:07:50.774	38.120	53.078	146.7	19:09:21.972
2	2:05.353		34.528	37.800	53.025	236.8	19:11:27.325
3	2:04.975		34.391	37.752	52.832	237.8	19:13:32.300
4	3:23.084	Р	34.329	38.168	2:10.587	237.3	19:16:55.384
5	2:30.236		53.464	40.511	56.261	147.7	19:19:25.620
6	2:03.233		<u>33.772</u>	37.320	<u>52.141</u>	237.3	19:21:28.853
7	2:13.089		38.230	40.549	54.310	237.8	19:23:41.942
8	2:03.752		33.947	<u>37.295</u>	52.510	237.3	19:25:45.694
9	3:19.337	Ρ	38.835	42.425	1:58.077	231.2	19:29:05.031
10	2:20.760		50.033	37.735	52.992	146.9	19:31:25.791
11	2:06.203		34.312	37.868	54.023	237.8	19:33:31.994
12	2:04.709		34.012	37.729	52.968	237.3	19:35:36.703
13	2:05.271		34.365	37.750	53.156	237.8	19:37:41.974
14	2:11.494		37.342	40.123	54.029	237.8	19:39:53.468
15			34.418	38.013		237.8	
007	7		Jahid Fazal-Ka	arim	Aston Mart	in GT3 A	AMR MY2019
007	AM		Jahid Fazal-Ka Pascal Bachm		Aston Mart		AMR MY2019 eet-Art Racing
007	AM				Aston Mart Sector 3		
	AM		Pascal Bachm	ann		Stre	eet-Art Racing
Lap D	AM <u>Time</u>		Pascal Bachm Sector 1	ann Sector 2	Sector 3	Stre T. Spd 145.9	eet-Art Racing Elapsed
<u>Lap</u> <u>D</u>	Time 19:07:22.401		Pascal Bachm <u>Sector 1</u> 19:05:47.403	Sector 2 39.562	Sector 3 55.436	Stre T. Spd 145.9	eet-Art Racing Elapsed 19:07:22.401
Lap D 1 2	Time 19:07:22.401 2:06.820		Pascal Bachm Sector 1 19:05:47.403 34.975	Sector 2 39.562 37.903	Sector 3 55.436 53.942	Stree T. Spd 145.9 238.4	Elapsed 19:07:22.401 19:09:29.221
Lap D 1 2 3	Time 19:07:22.401 2:06.820 2:07.118		Pascal Bachm Sector 1 19:05:47.403 34.975 34.772	Sector 2 39.562 37.903 38.340	Sector 3 55.436 53.942 54.006	Stree T. Spd 145.9 238.4 238.4	Elapsed 19:07:22.401 19:09:29.221 19:11:36.339
Lap D 1 2 3 4	Time 19:07:22.401 2:06.820 2:07.118 2:06.567	P	Pascal Bachm Sector 1 19:05:47.403 34.975 34.772 34.814	39.562 37.903 38.340 38.089	Sector 3 55.436 53.942 54.006 53.664	T. Spd 145.9 238.4 238.4 238.4	Elapsed 19:07:22.401 19:09:29.221 19:11:36.339 19:13:42.906
Lap D 1 2 3 4 5	Time 19:07:22.401 2:06.820 2:07.118 2:06.567 2:07.568	P	Pascal Bachm Sector 1 19:05:47.403 34.975 34.772 34.814 34.863	39.562 37.903 38.340 38.089 38.293	Sector 3 55.436 53.942 54.006 53.664 54.412	Stree T. Spd 145.9 238.4 238.4 238.4 238.4	Elapsed 19:07:22.401 19:09:29.221 19:11:36.339 19:13:42.906 19:15:50.474
Lap D 1 2 3 4 5 6	Time 19:07:22.401 2:06.820 2:07.118 2:06.567 2:07.568 3:30.763	P	Pascal Bachm Sector 1 19:05:47.403 34.975 34.772 34.814 34.863 34.854	39.562 37.903 38.340 38.089 38.293 37.867	Sector 3 55.436 53.942 54.006 53.664 54.412 2:18.042	Stro T. Spd 145.9 238.4 238.4 238.4 238.4 237.8 114.5	Elapsed 19:07:22.401 19:09:29.221 19:11:36.339 19:13:42.906 19:15:50.474 19:19:21.237
Lap D 1 2 3 4 5 6 7	Time 19:07:22.401 2:06.820 2:07.118 2:06.567 2:07.568 3:30.763 2:32.985	P	Pascal Bachm Sector 1 19:05:47.403 34.975 34.772 34.814 34.863 34.854 56.364	39.562 37.903 38.340 38.089 38.293 37.867 39.720	Sector 3 55.436 53.942 54.006 53.664 54.412 2:18.042 56.901	Stro T. Spd 145.9 238.4 238.4 238.4 238.4 237.8 114.5	Elapsed 19:07:22.401 19:09:29.221 19:11:36.339 19:13:42.906 19:15:50.474 19:19:21.237 19:21:54.222
Lap D 1 2 3 4 5 6 7	Time 19:07:22.401 2:06.820 2:07.118 2:06.567 2:07.568 3:30.763 2:32.085 2:11.343	P	Pascal Bachm Sector 1 19:05:47.403	39.562 37.903 38.340 38.089 38.293 37.867 39.720 39.118	\$ector 3 55.436 53.942 54.006 \$3.664 54.412 2:18.042 56.901 55.955	Stro T. Spd 145.9 238.4 238.4 238.4 237.8 114.5 236.3 236.3	Elapsed 19:07:22.401 19:09:29.221 19:11:36.339 19:13:42.906 19:15:50.474 19:19:21.237 19:21:54.222 19:24:05.565
Lap D 1 2 3 4 5 6 7 8 9	Time 19:07:22.401 2:06.820 2:07.118 2:06.567 2:07.568 3:30.763 2:32.986 2:11.343 2:09.612	P	Pascal Bachm Sector 1 19:05:47.403	39.562 37.903 38.340 38.089 38.293 37.867 39.720 39.118 38.497	Sector 3 55.436 53.942 54.006 53.664 54.412 2:18.042 56.901 55.955 54.993	Stro T. Spd 145.9 238.4 238.4 238.4 237.8 114.5 236.3 237.8	eet-Art Racing Elapsed 19:07:22.401 19:09:29.221 19:11:36.339 19:13:42.906 19:15:50.474 19:19:21.237 19:21:54.222 19:24:05.565 19:26:15.177
Lap D 1 2 3 4 5 6 7 8 9 10	Time 19:07:22.401 2:06.820 2:07.118 2:06.567 2:07.568 3:30.763 2:32.985 2:11.343 2:09.612 2:42.085	P	Pascal Bachm Sector 1 19:05:47.403	39.562 37.903 38.340 38.089 38.293 37.867 39.720 39.118 38.497 1:02.996	Sector 3 55.436 53.942 54.006 53.664 54.412 2:18.042 56.901 55.955 54.993 1:03.576	Stro T. Spd 145.9 238.4 238.4 238.4 237.8 114.5 236.3 237.8 237.8	Elapsed 19:07:22.401 19:09:29.221 19:11:36.339 19:13:42.906 19:15:50.474 19:19:21.237 19:21:54.222 19:24:05.565 19:26:15.177 19:28:57.262
Lap D 1 2 3 4 5 6 7 8 9 10	Time 19:07:22.401 2:06.820 2:07.118 2:06.567 2:07.568 3:30.763 2:32.985 2:11.343 2:09.612 2:42.085 2:09.799	P	Pascal Bachm Sector 1 19:05:47.403 34.975 34.772 34.814 34.863 34.854 56.364 36.270 36.122 35.513 35.971	39.562 37.903 38.340 38.089 38.293 37.867 39.720 39.118 38.497 1:02.996 38.970	Sector 3 55.436 53.942 54.006 53.664 54.412 2:18.042 56.901 55.955 54.993 1:03.576 54.858	Stro T. Spd 145.9 238.4 238.4 238.4 237.8 114.5 236.3 237.8 237.8	Elapsed 19:07:22.401 19:09:29.221 19:11:36.339 19:13:42.906 19:15:50.474 19:19:21.237 19:21:54.222 19:24:05.565 19:26:15.177 19:28:57.262 19:31:07.061
Lap D 1 2 3 4 5 6 7 8 9 10 11	Time 19:07:22.401 2:06.820 2:07.118 2:06.567 2:07.568 3:30.763 2:32.085 2:11.343 2:09.612 2:42.085 2:09.799 2:09.098	P	Pascal Bachm Sector 1 19:05:47.403	39.562 37.903 38.340 38.089 38.293 37.867 39.720 39.118 38.497 1:02.996 38.970 38.618	\$ector 3 55.436 53.942 54.006 \$3.664 54.412 2:18.042 56.901 55.955 54.993 1:03.576 54.858 54.696	Stro T. Spd 145.9 238.4 238.4 238.4 237.8 114.5 236.3 237.8 237.8 237.8 237.8 237.8	eet-Art Racing Elapsed 19:07:22.401 19:09:29.221 19:11:36.339 19:13:42.906 19:15:50.474 19:19:21.237 19:21:54.222 19:24:05.565 19:26:15.177 19:28:57.262 19:33:107.061 19:33:16.159



16



36.689

39.394

240.5



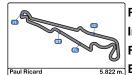












Paul Ricard International GT Open Free Practice - 3 -bronze driversBest Sectors Results



Sector - 1 Sector - 2 Sector - 3 Ideal Lap vs Best Lap Clas Nº Driver Nº Driver Nº Driver Clas Nº Driver **Time** <u>Time</u> **Time** Ideal Lap Best Lap Clas 911 Blom - Jans 37.295 911 Blom - Jans 1 2:03.233 1 65 Neumann - Rumpfkeil 33.755 52.141 911 Blom - Jans 2:03.208 1 2 911 Blom - Jans 33.772 65 Neumann - Rumpfkeil 37.296 65 Neumann - Rumpfkeil 52.375 65 Neumann - Rumpfkeil 2:03.426 2:03.586 3 8 Giuseppe Cipriani 34.099 777 Jedliński - Basz 37.369 27 Pulcini - Cheever III 52.846 3 8 Giuseppe Cipriani 2:04.478 2:04.732 4 4 777 Jedliński - Basz 34.128 8 Giuseppe Cipriani 37.447 8 Giuseppe Cipriani 52.932 777 Jedliński - Basz 2:04.634 2:04.665 5 786 Kiki - Osieka 34.148 133 Cuhadaroglu - Tabacchi 37.460 786 Kiki - Osieka 53.078 5 91 Kirchmayr - Baron 2:04.932 2:05.095 7 6 91 Kirchmayr - Baron 34.197 91 Kirchmayr - Baron 37.639 91 Kirchmayr - Baron 53.096 133 Cuhadaroglu - Tabacchi 2:04.989 2:05.003 7 133 Cuhadaroglu - Tabacchi 34.227 38 Rosi - Schirò 37.725 777 Jedliński - Basz 53.137 7 27 Pulcini - Cheever III 2:05.062 2:05.072 6 8 27 Pulcini - Cheever III 34.374 27 Pulcini - Cheever III 37.842 54 Müller - Mettler 53.236 786 Kiki - Osieka 2:05.074 2:05.140 9 33 Pavlović - Jao-Javanil 34.452 786 Kiki - Osieka 37.848 133 Cuhadaroglu - Tabacchi 53.302 9 38 Rosi - Schirò 2:05.641 2:05.717 9 10 38 Rosi - Schirò 34.525 33 Pavlović - Jao-Javanil 37.866 25 Cozzi - Sernagiotto 53.345 10 54 Müller - Mettler 2:05.918 2:06.281 11 11 88 Forgione - Montermini 34.605 88 Forgione - Montermini 37.867 38 Rosi - Schirò 53.391 11 2:06.051 2:06.276 10 25 Cozzi - Sernagiotto 12 25 Cozzi - Sernagiotto 34.606 007 Fazal-Karim - Bachmann 55 De Meeus - Stanley 12 33 Pavlović - Jao-Javanil 2:06.155 2:07.092 37.867 53.471 13 007 Fazal-Karim - Bachmann 34.772 54 Müller - Mettler 37.882 007 Fazal-Karim - Bachmann 53.664 13 007 Fazal-Karim - Bachmann 2:06.303 2:06.820 14 84 Gilbert - Rueda 2:06.320 14 55 De Meeus - Stanley 34.774 84 Gilbert - Rueda 37.925 53.712 14 55 De Meeus - Stanley 2:06.320 12 2:07.198 15 61 Saada - Grunewald 34.789 61 Saada - Grunewald 37.936 33 Pavlović - Jao-Javanil 53.837 15 84 Gilbert - Rueda 2:06.474 17 16 2:06.645 2:06.645 54 Müller - Mettler 34.800 55 De Meeus - Stanley 38.075 6 Latorre - Walker 53.939 16 88 Forgione - Montermini 13 17 84 Gilbert - Rueda 34.837 25 Cozzi - Sernagiotto 38.100 10 Aust - Schell 54.004 17 61 Saada - Grunewald 2:06.788 2:07.042 15 18 10 Aust - Schell 34.840 71 Franck Dezoteux 71 Franck Dezoteux 18 71 Franck Dezoteux 2:07.154 2:07.431 38.196 54.016 18 19 71 Franck Dezoteux 11 Jousset - Fumanelli 61 Saada - Grunewald 19 10 Aust - Schell 2:07.514 34.942 38.308 54.063 2:07.158 19 20 11 Jousset - Fumanelli 35.024 6 Latorre - Walker 38.310 88 Forgione - Montermini 54.173 20 6 Latorre - Walker 2:07.473 2:07.877 20 21 6 Latorre - Walker 35.224 21 2:07.909 10 Aust - Schell 38.314 11 Jousset - Fumanelli 54.182 11 Jousset - Fumanelli 2:07.514 21 22 2:08.952 26 Jackson - Jefferies 35.549 26 Jackson - Jefferies 38.862 26 Jackson - Jefferies 54.502 22 26 Jackson - Jefferies 2:08.913 22

5 Jedliński - Korzeniowski

40.017



5 Jedliński - Korzeniowski

23



37.362



5 Jedliński - Korzeniowski





57.262

23



5 Jedliński - Korzeniowski






2:16.922

2:14.641

23



Paul Ricard
International GT Open
Free Practice - 3 -bronze driversBest 5 Lap Times



								Best 1		Best 2	<u>.</u>	Best 3		Best 4	<u> </u>	Best :	<u>5</u>
CI Nº Entrant/Team	Nat Driver 1	<u>Nat</u>	Driver 2	<u>Nat</u>	<u>Vehicle</u>	<u>Cat</u>	<u>CI</u>	<u>Time</u>	<u>Lap</u>								
1 911 GetSpeed	Axel Blom	N. N.	Steve Jans	ž	Mercedes AMG GT3 2023	PROAM	1	2:03.233	6	2:03.752	8	2:04.975	3	2:06.203	11	2:11.494	14
2 65 Team Motopark	Heiko Neumann	DEU	Timo Rumpfkeil	DEU	Mercedes AMG GT3 2020	AM	1	2:03.586	7	2:04.598	10	2:04.917	11	2:09.717	8	2:11.091	2
3 777 Olimp Racing	g Marcin Jedliński	₫	Karol Basz	ğ	Audi R8 LMS 2018	PROAM	2	2:04.665	9	2:04.985	10	2:05.215	6	2:05.776	3	2:05.900	5
4 8 II Barone Rampante	≦ Giuseppe Cipriani	Ę			Lamborghini Huracan GT3 EVO	AM	2	2:04.732	10	2:05.055	12	2:05.235	13	2:05.610	15	2:06.236	9
5 133 Kessel Racing	Murat Ruhi Cuhadaroglu	C∙ ₽	Emanuele Maria Tabacchi	₫	Ferrari 488 GT3 Evo	AM	3	2:05.003	16	2:05.674	14	2:05.794	13	2:06.310	11	2:09.116	6
6 27 AF Corse	€ Marco Pulcini	₹	Eddie Cheever III	€	Ferrari 488 GT3 MY 2020	PROAM	3	2:05.072	7	2:05.677	13	2:05.742	12	2:05.829	8	2:06.146	4
7 91 Team Baron Motorsport	₹ Ernst Kirchmayr	TUA	Philipp Baron	TAV	Ferrari 488 GT3 Evo	AM	4	2:05.095	2	2:07.566	12	2:08.321	4	2:08.443	10	2:08.800	11
8 786 GetSpeed	Kiki Sak Nana	¥	Adam Osieka	DEU	Mercedes AMG GT3 2023	AM	5	2:05.140	14	2:05.379	13	2:05.629	11	2:06.395	10	2:07.618	7
9 38 Kessel Racing	🚻 🖔 Nicolò Rosi	 #	Niccolò Schirò	₫	Ferrari 296 GT3	PROAM	4	2:05.717	13	2:06.062	6	2:06.062	9	2:06.258	7	2:06.766	14
10 25 AF Corse	€ Alessandro Cozzi	€	Giorgio Sernagiotto	€	Ferrari 296 GT3	AM*	6	2:06.276	11	2:06.605	9	2:06.779	13	2:07.314	6	2:07.416	4
11 54 CBRX by SPS	B Dexter Müller	품	Yannick Mettler	# H	Mercedes AMG GT3	PROAM	5	2:06.281	13	2:06.374	6	2:06.558	12	2:06.629	9	2:06.897	10
12 55 AF Corse	Laurent De Meeus	BEL	Jamie Stanley	W W W	Ferrari 488 GT3 MY 2020	PROAM	6	2:06.320	14	2:07.043	16	2:07.444	12	2:07.587	15	2:07.631	5
13 88 AF Corse	€ Gino Forgione	₹ ₹	Andrea Montermini	€	Ferrari 488 GT3 MY 2020	AM*	7	2:06.645	14	2:07.581	11	2:07.667	15	2:08.422	6	2:08.737	4
14 007 Street-Art Racing		FRA	Pascal Bachmann	₩	Aston Martin GT3 AMR MY2019	AM	8	2:06.820	2	2:07.118	3	2:07.568	5	2:08.768	13	2:09.098	12
15 61 AF Corse	€ Jean-Claude Saada	nsa	Conrad Grunewald	nsa	Ferrari 488 GT3 MY 2020	AM*	9	2:07.042	16	2:07.584	13	2:08.058	12	2:08.126	10	2:08.545	6
16 33 Bonaldi Motorsport	≦ Miloš Pavlović	88.88	Sanporn Jao-Javanil	¥H.	Lamborghini Huracan GT3 EVO2	PROAM	7	2:07.092	13	2:07.585	6	2:08.861	12	2:10.290	2	2:14.611	11
17 84 Altitude Racing by Optimum Motorsport	Andrew Gilbert	N §	Fran Rueda	ESP	McLaren 720S GT3	PROAM	8	2:07.198	15	2:07.218	9	2:07.240	11	2:07.330	8	2:08.165	12
18 71 AF Corse		FRA			Ferrari 488 GT3 MY 2020	AM	10	2:07.431	11	2:07.556	14	2:07.580	16	2:07.804	8	2:08.188	4
19 10 racing one	Stefan Aust	DEU	Jacob Schell	DEU	Ferrari 488 GT3 2020	AM	11	2:07.514	10	2:07.600	14	2:07.653	11	2:07.790	15	2:08.156	4
20 6 GetSpeed	Andrés Latorre	***	Aaron Walker	OB N	Mercedes AMG GT3 2023	PROAM	9	2:07.877	13	2:07.978	14	2:07.979	12	2:08.005	10	2:08.157	11
21 11 Kessel Racing	Frédéric Jousset	FRA	David Fumanelli	ž.	Ferrari 296 GT3	PROAM	10	2:07.909	13	2:08.133	15	2:08.180	14	2:08.211	12	2:08.959	11
22 26 racing one	∃ Omar Jackson	0 BR	Axcil Jefferies	ZWE	Ferrari 296 GT3	PROAM	11	2:08.952	10	2:09.397	11	2:10.635	7	2:12.413	6	2:15.906	8
23 5 Olimp Racing	g Stanislaw Jedliński	₫	Krystian Korzeniowski	ğ	Ferrari 488 GT3 MY 2021	AM	12	2:16.922	2	2:17.576	8	2:18.120	5	2:18.887	3	2:22.043	6




















Paul Ricard
International GT Open
Free Practice - 3 -bronze driversBest 5 Top Speeds



										<u>Top</u>	<u>1</u>	<u>Top</u>	2	Тор	<u>3</u>	<u>Top</u>	4	<u>Top</u>	<u>5</u>	
<u>CI</u>	Nº Entrant/Team	Na	t Driver 1	Nat	Driver 2	<u>Nat</u>	<u>Vehicle</u>	Cat	CI	Km/h	<u>Lap</u>	Km/h	<u>Lap</u>	Km/h	<u>Lap</u>	Km/h	<u>Lap</u>	Km/h	<u>Lap</u>	Avg
1	38 Kessel Racing	+	Nicolò Rosi	# #	Niccolò Schirò	₹	Ferrari 296 GT3	PROAM	1	242.6	12	240.5	15	240.0	11	239.4	13	239.4	14	240.4
2	55 AF Corse		Laurent De Meeus	펕	Jamie Stanley	GBR	Ferrari 488 GT3 MY 2020	PROAM	2	241.6	4	240.5	12	240.5	15	240.0	14	240.0	16	240.5
3	777 Olimp Racing		☑ Marcin Jedliński	Ž.	Karol Basz	₫	Audi R8 LMS 2018	PROAM	3	240.5	5	240.5	7	240.0	6	239.4	4	238.9	3	239.8
4	007 Street-Art Racing		■ Jahid Fazal-Karim	FR	Pascal Bachmann	CHE	Aston Martin GT3 AMR MY2019	AM	1	240.5	13	240.5	16	240.0	15	238.9	12	238.9	14	239.7
5	61 AF Corse		Jean-Claude Saada	eg S	Conrad Grunewald	es n	Ferrari 488 GT3 MY 2020	AM*	2	240.0	15	239.4	17	238.9	8	238.9	14	237.8	6	239.0
6	8 II Barone Rampante		Giuseppe Cipriani	≦			Lamborghini Huracan GT3 EVO	AM	3	239.4	14	238.9	7	238.9	15	238.4	13	238.4	16	238.8
7	54 CBRX by SPS		B Dexter Müller	# #	Yannick Mettler	픙	Mercedes AMG GT3	PROAM	4	239.4	14	237.8	10	237.3	4	237.3	12	236.8	6	237.7
8	71 AF Corse		Franck Dezoteux	AR A			Ferrari 488 GT3 MY 2020	AM	4	239.4	15	239.4	17	238.9	4	238.9	5	238.9	16	239.1
9	10 racing one		Stefan Aust	DEU	Jacob Schell	DEU	Ferrari 488 GT3 2020	AM	5	238.9	13	238.4	16	237.8	7	237.8	14	237.3	12	238.0
10	25 AF Corse	ш	Alessandro Cozzi	€	Giorgio Sernagiotto	€	Ferrari 296 GT3	AM*	6	238.4	7	237.8	5	237.3	6	237.3	13	236.8	14	237.5
11	88 AF Corse	ш	Gino Forgione	# # #	Andrea Montermini	≦	Ferrari 488 GT3 MY 2020	AM*	7	238.4	12	238.4	14	237.8	4	237.8	7	237.8	11	238.0
12	5 Olimp Racing		g Stanislaw Jedliński	호	Krystian Korzeniowski	₫	Ferrari 488 GT3 MY 2021	AM	8	237.8	12	236.3	10	235.8	8	235.8	11	235.2	13	236.2
13	65 Team Motopark		Heiko Neumann	DEU	Timo Rumpfkeil	DEU	Mercedes AMG GT3 2020	AM	9	237.8	12	237.8	13	237.8	14	237.3	15	236.8	7	237.5
14	91 Team Baron Motorsport		Frnst Kirchmayr	15A	Philipp Baron	- 54 - 54	Ferrari 488 GT3 Evo	AM	10	237.8	3	237.3	15	236.3	5	235.2	2	235.2	4	236.4
15	911 GetSpeed		Axel Blom	ž.	Steve Jans	ž	Mercedes AMG GT3 2023	PROAM	5	237.8	3	237.8	7	237.8	11	237.8	13	237.8	14	237.8
16	11 Kessel Racing		Frédéric Jousset	됳	David Fumanelli	₫	Ferrari 296 GT3	PROAM	6	237.3	14	236.8	13	236.8	16	236.3	12	236.3	15	236.7
17	27 AF Corse		Marco Pulcini	€	Eddie Cheever III	₫	Ferrari 488 GT3 MY 2020	PROAM	7	237.3	2	236.3	4	235.8	8	235.2	10	235.2	13	236.0
18	133 Kessel Racing			C∙ ₽	Emanuele Maria Tabacchi	€	Ferrari 488 GT3 Evo	AM	11	237.3	14	236.3	16	235.8	2	235.8	3	235.8	7	236.2
19	6 GetSpeed		Andrés Latorre	₩	Aaron Walker	ag a g	Mercedes AMG GT3 2023	PROAM	8	236.8	3	236.3	4	236.3	10	235.8	2	235.8	5	236.2
20	33 Bonaldi Motorsport	Ш	≦ Miloš Pavlović	S S S	Sanporn Jao-Javanil	¥	Lamborghini Huracan GT3 EVO2	PROAM	9	236.3	6	236.3	8	236.3	12	236.3	13	236.3	14	236.3
21	84 Altitude Racing by Optimum Motorsport		Andrew Gilbert	R GBR	Fran Rueda	E SP	McLaren 720S GT3	PROAM	10	235.8	14	235.8	15	235.8	16	234.7	4	234.7	9	235.3
22	26 racing one		∃ Omar Jackson	# # # # # # # # # # # # # # # # # # #	Axcil Jefferies	ZWE	Ferrari 296 GT3	PROAM	11	234.7	11	234.7	12	234.2	8	233.7	6	233.7	7	234.2
23	786 GetSpeed		Kiki Sak Nana	₽ ¥	Adam Osieka	DEU	Mercedes AMG GT3 2023	AM	12	234.7	3	234.7	14	234.7	15	234.2	4	234.2	7	234.5







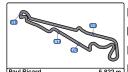














Paul Ricard 5.822 m. Fastest Laps Sequence

<u>Lap</u>	Time of Day	Session Time	Nº Entrant/Team	Nat Driver 1	<u>Nat</u>	Driver 2	<u>Nat</u>	<u>Vehicle</u>	Cat	<u>Time</u>	Km/h
2	19:09:22.777	4:22.777	91 Team Baron Motorsport	₹ Ernst Kirchmayr	TUA	Philipp Baron	TUA	Ferrari 488 GT3 Evo	AM	2:05.095	167.5
3	19:13:32.300	8:32.300	911 GetSpeed	a Axel Blom	Z E	Steve Jans	- PK	Mercedes AMG GT3 2023	PROAM	2:04.975	167.7
6	19:21:28.853	16:28.853	911 GetSpeed	Axel Blom	ž.	Steve Jans	š	Mercedes AMG GT3 2023	PROAM	2:03.233	170.0







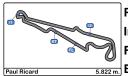












Paul Ricard International GT Open Free Practice - 3 -bronze drivers 5.822 m. Event Best Maximum Speed



Nº Entrant/Team	<u>Nat</u>	Driver 1	<u>Nat</u>	<u>Driver 2</u>	<u>Nat</u>	<u>Vehicle</u>	<u>Cat</u>	Km/h Session
27 AF Corse	€	Marco Pulcini	ĕ	Eddie Cheever III	¥.	Ferrari 488 GT3 MY 2020	PROAM	244.8 Free Practice - 1
777 Olimp Racing	ğ	Marcin Jedliński	Σ	Karol Basz	28	Audi R8 LMS 2018	PROAM	244.3 Free Practice - 1
99 Lionspeed GP	DEC .	Patrick Kolb	DEU	Alfred Renauer	DEU	Porsche 991.2 GT3 R	PRO	243.2 Free Practice - 1
55 AF Corse	Ę	Laurent De Meeus	BEL	Jamie Stanley	BBR BBR	Ferrari 488 GT3 MY 2020	PROAM	243.2 Free Practice - 1
10 racing one	GE GE	Stefan Aust	DEU	Jacob Schell	DEU	Ferrari 488 GT3 2020	AM	242.6 Free Practice - 1
23 Eastalent-Racing	TAV	Simon Reicher	TUA	Christopher Haase	DEU	Audi R8 LMS GT3 Evo II	PRO	242.6 Free Practice - 1
38 Kessel Racing	 #	Nicolò Rosi	# #	Niccolò Schirò	₫	Ferrari 296 GT3	PROAM	242.6 Free Practice - 3 -bronze drivers-
69 Optimum Motorsport	3 8	Samuel De Haan	Ser Ass	Charlie Fagg	Ser.	McLaren 720S GT3	PRO	242.1 Free Practice - 1
17 Team Motopark	DEC DEC	Diego Menchaca	MEX MEX	Marcos Siebert	A ARS	Mercedes AMG GT3 2020	PRO	241.6 Free Practice - 1
11 Kessel Racing	# H	Frédéric Jousset	FRA	David Fumanelli	¥.	Ferrari 296 GT3	PROAM	241.6 Free Practice - 1
20 SPS Automotive Performance	DEC .	Reece Barr	屋	Mikaeel Pitamber	Zy.	Mercedes AMG GT3	PRO	241.6 Free Practice - 1
61 AF Corse	Ę	Jean-Claude Saada	NSA USA	Conrad Grunewald	nsa	Ferrari 488 GT3 MY 2020	AM*	241.0 Free Practice - 1
54 CBRX by SPS	GE OF C	Dexter Müller	# #	Yannick Mettler	₹ 8	Mercedes AMG GT3	PROAM	241.0 Free Practice - 1
88 AF Corse	Ę	Gino Forgione	- H	Andrea Montermini	₹	Ferrari 488 GT3 MY 2020	AM*	240.5 Free Practice - 1
007 Street-Art Racing	BEL	Jahid Fazal-Karim	FR	Pascal Bachmann	붕	Aston Martin GT3 AMR MY2019	AM	240.5 Free Practice - 3 -bronze drivers-
63 Oregon Team	Ę	Pierre Louis Chovet	FRA	Maximilian Paul	DEU	Lamborghini Huracan GT3 EVO2	PRO	240.0 Free Practice - 1
8 Il Barone Rampante	É	Giuseppe Cipriani	₹		<u> </u>	Lamborghini Huracan GT3 EVO	AM	240.0 Free Practice - 1
71 AF Corse	Ę	Franck Dezoteux	FRA			Ferrari 488 GT3 MY 2020	AM	240.0 Free Practice - 1
911 GetSpeed	DEC .	Axel Blom	- E	Steve Jans	ž	Mercedes AMG GT3 2023	PROAM	240.0 Free Practice - 1
6 GetSpeed	DEU	Andrés Latorre	Sus sus	Aaron Walker	SBR SBR	Mercedes AMG GT3 2023	PROAM	239.4 Free Practice - 1
65 Team Motopark	DEC DEC	Heiko Neumann	DEU	Timo Rumpfkeil	DEU	Mercedes AMG GT3 2020	AM	239.4 Free Practice - 1
84 Altitude Racing by Optimum Motorsport	3 × 3	Andrew Gilbert	GBR GBR	Fran Rueda	ESP	McLaren 720S GT3	PROAM	238.9 Free Practice - 1
5 Olimp Racing	ğ	Stanislaw Jedliński	ğ	Krystian Korzeniowski	Z Z	Ferrari 488 GT3 MY 2021	AM	238.9 Free Practice - 1
51 AF Corse	Ę	Nicola Marinangeli	ž.	Riccardo Agostini	₹ E	Ferrari 296 GT3	PRO	238.9 Free Practice - 1
19 Oregon Team	ž	Pietro Perolini	€	Daan Arrow	N NC	Lamborghini Huracan GT3 EVO2	PRO	238.9 Free Practice - 1
91 Team Baron Motorsport	TUA	Ernst Kirchmayr	TUA	Philipp Baron	TUA	Ferrari 488 GT3 Evo	AM	238.9 Free Practice - 1
25 AF Corse	£	Alessandro Cozzi	₹	Giorgio Sernagiotto	£	Ferrari 296 GT3	AM*	238.4 Free Practice - 3 -bronze drivers-
33 Bonaldi Motorsport	Ę	Miloš Pavlović	SR 88	Sanporn Jao-Javanil	₽¥	Lamborghini Huracan GT3 EVO2	PROAM	237.8 Free Practice - 1
26 racing one	DEC DEC	Omar Jackson	# # # # # # # # # # # # # # # # # # #	Axcil Jefferies	ZWE	Ferrari 296 GT3	PROAM	237.3 Free Practice - 1
786 GetSpeed	DEU	Kiki Sak Nana	HA H	Adam Osieka	DEU	Mercedes AMG GT3 2023	AM	237.3 Free Practice - 1
66 Greystone GT		Stewart Proctor	N 8	Lewis Proctor	Ser Ser	McLaren 720S GT3	PROAM	237.3 Free Practice - 1
133 Kessel Racing	F	Murat Ruhi Cuhadaroglu	C• H	Emanuele Maria Tabacchi	£ _	Ferrari 488 GT3 Evo	AM	237.3 Free Practice - 3 -bronze drivers-




















Paul Ricard International GT Open Free Practice - 3 -bronze driversPit Stop Analysis



Andrew Gilbert

		5.822 m.					
6		Andrés Latorre	Э		Mercedes A	MG GT3	2023
	PROAM	Aaron Walker				GetS	peed
N°	In Day Time	In Time	Out Time	Pit Time	T. Pit Time		Diff.
1		19:22:00.451		1:31.859	1:31.859		
8		Giuseppe Cipr	riani	Lam	borghini Hura	ıcan GT3	FVO
O		Опазерре Опр	iaiii	Lam	J		
NO	AM	lu Time	Out Time	Dir Tim -		one Ram	
Nº	In Day Time	In Time	Out Time	Pit Time	T. Pit Time	Handicap	Diff.
_	19:19:57.376	19:19:57.376	19:22:51.215	2:53.839	2:53.839		
10	Ü	Stefan Aust			Ferrari	488 GT3	2020
	AM	Jacob Schell				racin	g one
<u>Nº</u>	In Day Time	In Time	Out Time	Pit Time	T. Pit Time	Handicap	Diff.
1	19:22:36.934	19:22:36.934	19:24:59.020	2:22.086	2:22.086		
2	5	Alessandro Co	ozzi		F	errari 296	GT3
	AM*	Giorgio Serna	aintto			AF (Corse
N°	In Day Time	In Time	Out Time	Pit Time	T. Pit Time		Diff.
	19:21:31.712			3:15.914	3:15.914		
2		Omar Jacksor				errari 296	GT2
ا ک	_				F		
	PROAM	Axcil Jefferies				racing	
Nº	In Day Time	In Time	Out Time	Pit Time	T. Pit Time	Handicap	Diff.
	19:15:41.000			3:06.790	3:06.790		
_	19:27:30.686	19:27:30.686	19:29:33.290	2:02.604	5:09.394		
2	7	Marco Pulcini			Ferrari 488	GT3 MY	2020
	PROAM	Eddie Cheeve	r III			AF (Corse
<u>N°</u>	In Day Time	In Time	Out Time	Pit Time	T. Pit Time	Handicap	Diff.
1	19:17:00.943	19:17:00.943	19:18:33.227	1:32.284	1:32.284		
2	19:29:10.216	19:29:10.216	19:30:30.688	1:20.472	2:52.756		
3	3	Miloš Pavlović	;	Lamb	orghini Hurac	an GT3 E	VO2
	PROAM	Sanporn Jao-	Javanil		Bona	aldi Motor	sport
Nº	In Day Time	In Time	Out Time	Pit Time	T. Pit Time	Handicap	Diff.
1	19:25:43.279	19:25:43.279	19:28:17.485	2:34.206	2:34.206		
5	<u> </u>	Dexter Müller			Merce	des AMG	GT3
J	•						
No	PROAM	Yannick Mettle		Dit Time		CBRX by	
<u>№</u> 1	In Day Time	In Time 19:14:39.809	Out Time 19:15:46 218	Pit Time	T. Pit Time	. напынар	<u>Diff.</u>
_	10.17.00.009	10.17.00.009	10.10.70.210	7.06.700	1.06 400		
<u>'</u>	_	1		1:06.409	1:06.409	OT0 ! " :	0000
٠.	5	Laurent De Me	eeus	1:06.409	1:06.409 Ferrari 488	GT3 MY	2020
	PROAM	Jamie Stanley	,		Ferrari 488	AF (Corse
<u>Nº</u>	PROAM In Day Time	Jamie Stanley In Time	Out Time	Pit Time	Ferrari 488	AF (
<u>N°</u>	PROAM In Day Time 19:18:38.773	Jamie Stanley In Time	Out Time		Ferrari 488	AF (Corse
N°	PROAM In Day Time 19:18:38.773	Jamie Stanley In Time	Out Time 19:19:57.977	Pit Time	Ferrari 488	AF (Diff.
<u>N°</u>	PROAM In Day Time 19:18:38.773	Jamie Stanley In Time 19:18:38.773	Out Time 19:19:57.977 Saada	Pit Time	T. Pit Time 1:19.204	AF (Diff.
<u>№</u> 1	PROAM In Day Time 19:18:38.773	Jamie Stanley In Time 19:18:38.773 Jean-Claude S	Out Time 19:19:57.977 Saada	Pit Time	T. Pit Time 1:19.204	AF (Handicap GT3 MY AF (Diff.
№ 1	PROAM In Day Time 19:18:38.773 AM* In Day Time	Jamie Stanley In Time 19:18:38.773 Jean-Claude S Conrad Grune	Out Time 19:19:57.977 Saada wald Out Time	Pit Time 1:19.204	T. Pit Time 1:19.204 Ferrari 488	AF (Handicap GT3 MY AF (Diff. 2020 Corse
№ 1 6	PROAM In Day Time 19:18:38.773 AM* In Day Time 19:22:46.619	Jamie Stanley In Time 19:18:38.773 Jean-Claude S Conrad Grune In Time	Out Time 19:19:57.977 Saada wald Out Time 19:24:08.573	Pit Time 1:19.204 Pit Time	T. Pit Time 1:19.204 Ferrari 488 T. Pit Time	AF (Handicap GT3 MY AF (Handicap	Diff. 2020 Corse Diff.
№ 1 6	PROAM In Day Time 19:18:38.773 AM* In Day Time 19:22:46.619	Jamie Stanley In Time 19:18:38.773 Jean-Claude S Conrad Grune In Time 19:22:46.619 Heiko Neuman	Out Time 19:19:57.977 Saada wald Out Time 19:24:08.573	Pit Time 1:19.204 Pit Time	T. Pit Time 1:19.204 Ferrari 488 T. Pit Time 1:21.954 Mercedes A	AF (Handicap GT3 MY AF (Handicap MG GT3	2020 Corse Diff. 2020 2020
№° 1 6	PROAM In Day Time 19:18:38.773 AM* In Day Time 19:22:46.619 AM	Jamie Stanley In Time 19:18:38.773 Jean-Claude S Conrad Grune In Time 19:22:46.619 Heiko Neumar Timo Rumpfke	Out Time 19:19:57.977 Saada wald Out Time 19:24:08.573	Pit Time 1:19.204 Pit Time 1:21.954	T. Pit Time 1:19.204 Ferrari 488 T. Pit Time 1:21.954 Mercedes A	AF (Handicap GT3 MY AF (Handicap MG GT3 eam Motor	2020 Corse Diff. 2020 Corse Diff. 2020 opark
№° 1 6 1 6 1 6 1 0 1 0 1 0 1 0 1 0 1 0 1 0	PROAM In Day Time 19:18:38.773 AM* In Day Time 19:22:46.619 AM In Day Time	Jamie Stanley In Time 19:18:38.773 Jean-Claude S Conrad Grune In Time 19:22:46.619 Heiko Neumar Timo Rumpfke	Out Time 19:19:57.977 Saada wald Out Time 19:24:08.573 nn Sil	Pit Time 1:19.204 Pit Time 1:21.954 Pit Time	T. Pit Time 1:19.204 Ferrari 488 T. Pit Time 1:21.954 Mercedes A T. Pit Time	AF (Handicap GT3 MY AF (Handicap MG GT3 eam Motor	2020 Corse Diff. 2020 2020
№ 1 6 1 6 1 6 1	PROAM In Day Time 19:18:38.773 AM* In Day Time 19:22:46.619 AM In Day Time 19:27:26.663	Jamie Stanley In Time 19:18:38.773 Jean-Claude S Conrad Grune In Time 19:22:46.619 Heiko Neuman Timo Rumpfke In Time 19:27:26.663	Out Time 19:19:57.977 Saada wald Out Time 19:24:08.573 nn eil Out Time 19:28:47.000	Pit Time 1:19.204 Pit Time 1:21.954	T. Pit Time 1:19.204 Ferrari 488 T. Pit Time 1:21.954 Mercedes A T. Pit Time 1:20.337	AF (Handicap GT3 MY AF (Handicap MG GT3 eam Moto Handicap	2020 Corse Diff. 2020 Dopark Diff.
№° 1 6 1 6 1 6 1 0 1 0 1 0 1 0 1 0 1 0 1 0	PROAM In Day Time 19:18:38.773 AM* In Day Time 19:22:46.619 AM In Day Time 19:27:26.663	Jamie Stanley In Time 19:18:38.773 Jean-Claude S Conrad Grune In Time 19:22:46.619 Heiko Neumar Timo Rumpfke	Out Time 19:19:57.977 Saada wald Out Time 19:24:08.573 nn eil Out Time 19:28:47.000	Pit Time 1:19.204 Pit Time 1:21.954 Pit Time	T. Pit Time 1:19.204 Ferrari 488 T. Pit Time 1:21.954 Mercedes A T. Pit Time	AF (Handicap GT3 MY AF (Handicap MG GT3 eam Moto Handicap	2020 Corse Diff. 2020 Dopark Diff.
№ 1 6 1 6 1 6 1	PROAM In Day Time 19:18:38.773 AM* In Day Time 19:22:46.619 AM In Day Time 19:27:26.663	Jamie Stanley In Time 19:18:38.773 Jean-Claude S Conrad Grune In Time 19:22:46.619 Heiko Neuman Timo Rumpfke In Time 19:27:26.663	Out Time 19:19:57.977 Saada wald Out Time 19:24:08.573 nn eil Out Time 19:28:47.000	Pit Time 1:19.204 Pit Time 1:21.954 Pit Time	T. Pit Time 1:19.204 Ferrari 488 T. Pit Time 1:21.954 Mercedes A T. Pit Time 1:20.337	AF (Handicap GT3 MY AF (Handicap MG GT3 eam Mote Handicap	2020 Corse Diff. 2020 Dopark Diff.
№ 1 6 1 6 1 6 1	PROAM In Day Time 19:18:38.773 AM* In Day Time 19:22:46.619 AM In Day Time 19:27:26.663	Jamie Stanley In Time 19:18:38.773 Jean-Claude S Conrad Grune In Time 19:22:46.619 Heiko Neuman Timo Rumpfke In Time 19:27:26.663	Out Time 19:19:57.977 Saada wald Out Time 19:24:08.573 nn eil Out Time 19:28:47.000	Pit Time 1:19.204 Pit Time 1:21.954 Pit Time	T. Pit Time 1:19.204 Ferrari 488 T. Pit Time 1:21.954 Mercedes A T. Pit Time 1:20.337	AF (Handicap GT3 MY AF (Handicap MG GT3 eam Moto Handicap GT3 MY AF (2020 Corse Diff. 2020 Dopark Diff. 2020

O	4	Andrew Gilber	ı		IVICLA	1203	, 613
	PROAM	Fran Rueda		Altitude Rad	ing by Optim	um Motor	rsport
<u>N</u> º	In Day Time	In Time	Out Time	Pit Time	T. Pit Time	<u>Handicap</u>	Diff.
_1	19:13:59.696	19:13:59.696	19:15:38.583	1:38.887	1:38.887		
8	8	Gino Forgione			Ferrari 488	GT3 MY	2020
	AM*	Andrea Monte	rmini			AF C	Corse
Nº	In Day Time	In Time	Out Time	Pit Time	T. Pit Time	<u>Handicap</u>	Diff.
1	19:21:06.191	19:21:06.191	19:22:12.467	1:06.276	1:06.276		
2	19:26:31.690	19:26:31.690	19:27:48.567	1:16.877	2:23.153		
9	1	Ernst Kirchma	yr		Ferrar	i 488 GT3	3 Evo
_	AM	Philipp Baron			Team Ba	ron Motor	rsport
<u>N</u> º	In Day Time	<u>In Time</u>	Out Time	Pit Time	T. Pit Time	<u>Handicap</u>	<u>Diff.</u>
1	19:15:42.270	19:15:42.270	19:17:41.904	1:59.634	1:59.634		
2	19:35:01.396	19:35:01.396	19:37:03.722	2:02.326	4:01.960		
1	33	Murat Ruhi Cu	J			i 488 GT3	
	AM	Emanuele Ma				Kessel R	
Nº			Out Time	Pit Time	T. Pit Time	<u>Handicap</u>	Diff.
_	19:20:22.827	19:20:22.827	19:21:59.708	1:36.881	1:36.881		
7	77	Marcin Jedlińs	ski		Audi	R8 LMS	2018
	PROAM	Karol Basz				Olimp R	
Nº			Out Time	Pit Time	T. Pit Time	Handicap	<u>Diff.</u>
_1		19:23:40.686	19:25:34.603	1:53.917	1:53.917		
7	86	Kiki Sak Nana			Mercedes A	MG GT3	2023
_	AM	Adam Osieka					Speed
<u>N</u> °			Out Time	Pit Time	T. Pit Time	<u>Handicap</u>	Diff.
_1	19:24:36.337	19:24:36.337	19:26:05.344	1:29.007	1:29.007		
9	11	Axel Blom			Mercedes A	MG GT3	2023
	PROAM	Steve Jans					Speed
N°	In Day Time	In Time	Out Time	Pit Time	T. Pit Time	<u>Handicap</u>	Diff.
	19:15:38.236			1:33.990	1:33.990		
	19:28:02.448	19:28:02.448	19:29:21.805	1:19.357	2:53.347		
0	07	Jahid Fazal-Ka		Astor	Martin GT3	AMR MY	'2019
	AM	Pascal Bachm				eet-Art R	
Nº	•		Out Time	Pit Time	T. Pit Time	Handicap	Diff.
1	19:17:54.468	19:17:54.468	19:19:39.352	1:44.884	1:44.884		







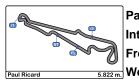




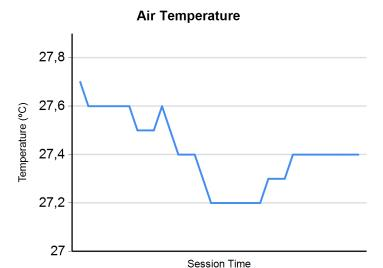


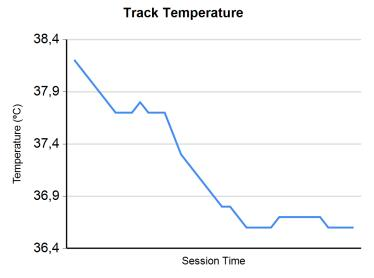


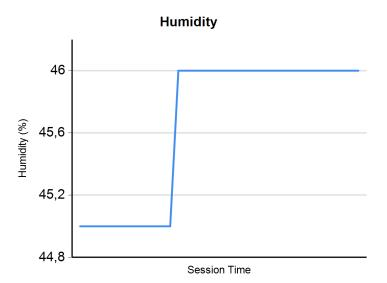
McLaren 720S GT3

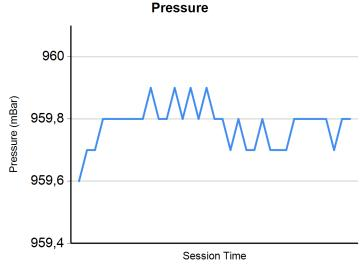


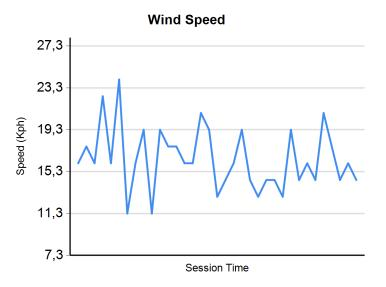


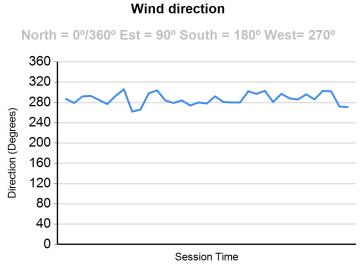






























Paul Ricard International GT Open Free Practice - 1 - 2 - 3



Cls	Nº Entrant/Team	<u>Nat</u>	<u>Driver 1</u>	Nat	Driver 2	Nat	<u>Vehicle</u>	Cat	Cls	<u>Laps</u>	FP1		FP2	FP3	<u>Best</u>	<u>Gap</u>	Interval	Km/h
1	911 GetSpeed		Axel Blom	2	Steve Jans	ž	Mercedes AMG GT3 2023	PROAM	1	60	2:06.224	1 2	:04.774	1 2:03.233 6	2:03.233			170.0
2	65 Team Motopark		Heiko Neumann	=======================================	Timo Rumpfkeil	DEU	Mercedes AMG GT3 2020	AM	1	56	2:05.055	1 2	::04.953	9 2:03.586 7	2:03.586	0.353	0.353	169.5
3	23 Eastalent-Racing		Simon Reicher	T A	Christopher Haase	DEU	Audi R8 LMS GT3 Evo II	PRO	1	45	2:05.340	1 2	:03.819	2	2:03.819	0.586	0.233	169.2
4	777 Olimp Racing		g Marcin Jedliński	2	Karol Basz	og .	Audi R8 LMS 2018	PROAM	2	49	2:05.796	1 2	:03.995	1 2:04.665 9	2:03.995	0.762	0.176	169.0
5	54 CBRX by SPS		Dexter Müller		Yannick Mettler	4	Mercedes AMG GT3	PROAM	3	58	2:04.071	2 2	::04.613	8 2:06.281 1	2:04.071	0.838	0.076	168.9
6	17 Team Motopark		Diego Menchaca	- ® NEX	Marcos Siebert	ARG .	Mercedes AMG GT3 2020	PRO	2	45	2:04.815	2 2	:04.087	2	2:04.087	0.854	0.016	168.9
7	84 Altitude Racing by Optimum Motorsport		Andrew Gilbert		Fran Rueda	ESP	McLaren 720S GT3	PROAM	4	59	2:04.148	1 2	:05.544	3 2:07.198 1	2:04.148	0.915	0.061	168.8
8	19 Oregon Team	Ш	Pietro Perolini	1	Daan Arrow	NLD NLD	Lamborghini Huracan GT3 EVO2	PRO	3	49	2:05.703	5 2	:04.283	8	2:04.283	1.050	0.135	168.6
9	51 AF Corse		≦ Nicola Marinangeli	Ē	Riccardo Agostini	≦	Ferrari 296 GT3	PRO	4	38	2:04.894	9 2	:04.387	1	2:04.387	1.154	0.104	168.4
10	38 Kessel Racing	±	∄ Nicolò Rosi	H	Niccolò Schirò	ž.	Ferrari 296 GT3	PROAM	5	62	2:04.463	2 2	:04.883	1 2:05.717 1	2:04.463	1.230	0.076	168.3
11	11 Kessel Racing	+	Frédéric Jousset	FBA	David Fumanelli	≦	Ferrari 296 GT3	PROAM	6	59	2:04.612	4 2	:04.510	2 2:07.909 1	2:04.510	1.277	0.047	168.3
12	6 GetSpeed		Andrés Latorre	* *	Aaron Walker	S. S	Mercedes AMG GT3 2023	PROAM	7	58	2:06.235	4 2	:04.552	1 2:07.877 1	2:04.552	1.319	0.042	168.2
13	25 AF Corse		Alessandro Cozzi	Ē	Giorgio Sernagiotto	≦	Ferrari 296 GT3	AM*	2	46	2:07.757	8 2	:04.727	1 2:06.276 1	2:04.727	1.494	0.175	168.0
14	8 II Barone Rampante	Ш	Giuseppe Cipriani	É			Lamborghini Huracan GT3 EVO	AM	3	54	2:05.230	1 2	::06.293	1 2:04.732 1	2:04.732	1.499	0.005	168.0
15	69 Optimum Motorsport		Samuel De Haan		Charlie Fagg		McLaren 720S GT3	PRO	5	41	2:04.804	6 2	:04.882	1	2:04.804	1.571	0.072	167.9
16	20 SPS Automotive Performance		Reece Barr	ā	Mikaeel Pitamber	ZA ZA	Mercedes AMG GT3	PRO	6	43	2:05.125	2 2	:04.899	1	2:04.899	1.666	0.095	167.8
17	27 AF Corse		Marco Pulcini	đ	Eddie Cheever III	≦	Ferrari 488 GT3 MY 2020	PROAM	8	55	2:05.238	2 2	:04.938	1 2:05.072 7	2:04.938	1.705	0.039	167.7
18	99 Lionspeed GP		Patrick Kolb		Alfred Renauer	DEU	Porsche 991.2 GT3 R	PRO	7	41	2:05.363	1 2	:04.953	8	2:04.953	1.720	0.015	167.7
19	61 AF Corse	ш	≦ Jean-Claude Saada		Conrad Grunewald	agn agn	Ferrari 488 GT3 MY 2020	AM*	4	57	2:05.950	6 2	:04.980	2 2:07.042 1	2:04.980	1.747	0.027	167.7
20	133 Kessel Racing		Murat Ruhi Cuhadaroglu	C*	Emanuele Maria Tabacchi	≦	Ferrari 488 GT3 Evo	AM	5	56	2:09.208	1 2	::06.153	1 2:05.003 1	2:05.003	1.770	0.023	167.6
21	5 Olimp Racing		☑ Stanislaw Jedliński	2	Krystian Korzeniowski	Po Po	Ferrari 488 GT3 MY 2021	AM	6	53	2:05.008	6 2	::05.143	9 2:16.922 2	2:05.008	1.775	0.005	167.6
22	91 Team Baron Motorsport		Ernst Kirchmayr	Tile	Philipp Baron	TUA	Ferrari 488 GT3 Evo	AM	7	56	2:05.740	1 2	::05.477	1 2:05.095 2	2:05.095	1.862	0.087	167.5
23	63 Oregon Team	ш	Pierre Louis Chovet	di	Maximilian Paul	DEU	Lamborghini Huracan GT3 EVO2	PRO	8	48	2:05.331	1 2	:05.098	2	2:05.098	1.865	0.003	167.5
24	55 AF Corse	ш	E Laurent De Meeus		Jamie Stanley	GBR AND	Ferrari 488 GT3 MY 2020	PROAM	9	54	2:06.401	1 2	:05.102	1 2:06.320 1	2:05.102	1.869	0.004	167.5
25	786 GetSpeed		Kiki Sak Nana	2	Adam Osieka	nen	Mercedes AMG GT3 2023	AM	8	61	2:07.350	1 2	::07.411	1 2:05.140 1	2:05.140	1.907	0.038	167.4
26	88 AF Corse	ш	Gino Forgione	E H	Andrea Montermini	€	Ferrari 488 GT3 MY 2020	AM*	9	55	2:05.994	9 2	:05.629	1 2:06.645 1	2:05.629	2.396	0.489	166.8
27	26 racing one		Omar Jackson		Axcil Jefferies	ZWE	Ferrari 296 GT3	PROAM	10	44	2:06.378	8 2	:06.128	4 2:08.952 1	2:06.128	2.895	0.499	166.1
28	71 AF Corse	ш	Franck Dezoteux	9			Ferrari 488 GT3 MY 2020	AM	10	56	2:06.183	4 2	::08.233	1 2:07.431 1	2:06.183	2.950	0.055	166.1
29	33 Bonaldi Motorsport		≦ Miloš Pavlović	8	Sanporn Jao-Javanil	差	Lamborghini Huracan GT3 EVO2	PROAM	11	54	2:08.845	1 2	:06.344	1 2:07.092 1	2:06.344	3.111	0.161	165.8
30	007 Street-Art Racing		Jahid Fazal-Karim	88	Pascal Bachmann	#5	Aston Martin GT3 AMR MY2019	AM	11	52	2:07.703	9 2	::08.302	3 2:06.820 2	2:06.820	3.587	0.476	165.2
31	66 Greystone GT		Stewart Proctor		Lewis Proctor	S. S	McLaren 720S GT3	PROAM	12	28	2:08.698	3 2	:06.864	4	2:06.864	3.631	0.044	165.2
32	10 racing one		Stefan Aust	Ē	Jacob Schell	DEU	Ferrari 488 GT3 2020	AM	12	60	2:07.664	1 2	:06.943	1 2:07.514 1	2:06.943	3.710	0.079	165.1

* PENALTIES

CAR 19 TIME 2:07.752 DELETED TRACK LIMITS AT T 7

Published at:....

Race Director: Neus Santamaría Sanromà

DPB-0819-ESP/CAT



Luis García



JOB-1605-ESP/M














Paul Picard 3



-	raui Nicaru
	International GT Oper
	Free Practice - 1 - 2 - 3
Paul Ricard 5.822 m.	Combined Results
CAR 25 TIME 2:07.120 DEI	LETED TRACK LIMITS AT T 1
CAR 10 TIME 2:09.192 DEI	LETED TRACK LIMITS AT T7
CAR 84 TIME 2:06.405 DEI	LETED TRACK LIMITS AT T10
CAR 23 TIME 2:09.314 DEI	LETED TRACK LIMITS AT T 1
CAR 55 TIME 2:10.556 DEI	LETED TRACK LIMITS AT T 1

CAR 38 TIME 2:08.901 DELETED TRACK LIMITS AT T 10 CAR 26 TIME 2:06.754 DELETED TRACK LIMITS AT T 10 CAR 25 TIME 2:08.926 DELETED TRACK LIMITS AT T 7 CAR 88 TIME 2:28.240 DELETED TRACK LIMITS AT T 7 CAR 20 TIME 2:07.378 DELETED TRACK LIMITS AT T 10 CAR 26 TIME 2:18.631 DELETED TRACK LIMITS AT T 10 CAR 6 TIME 2:29.924 DELETED TRACK LIMITS AT T 10 CAR 38 TIME 2:06.009 DELETED TRACK LIMITS AT T 10 CAR 911 TIME 2:05.353 DELETED TRACK LIMITS AT T 10 CAR 63 TIME 2:07.569 DELETED TRACK LIMITS AT T 10 CAR 66 TIME 2:06.402 DELETED TRACK LIMITS AT T 10 CAR 91 TIME 2:05.031 DELETED TRACK LIMITS AT T 10 CAR 10 TIME 2:12.763 DELETED TRACK LIMITS AT T 10 CAR 777 TIME 2:04.433 DELETED TRACK LIMITS AT T 10 CAR 8 TIME 2:05.939 DELETED TRACK LIMITS AT T 10

CAR 777 TIME 2:04.741 DELETED TRACK LIMITS AT T 7 CAR 786 TIME 2:07.425 DELETED TRACK LIMITS AT T 10

CAR 84 TIME 2:09.687 DELETED TRACK LIMITS AT T 10 CAR 54 TIME 2:06.902 DELETED TRACK LIMITS AT T 10

CAR 25 TIME 2:06.843 DELETED TRACK LIMITS AT T 10

CAR 54 TIME 2:08.951 DELETED TRACK LIMITS AT 10

CAR 19 TIME 2:06.576 DELETED TRACK LIMITS AT T 10 CAR 17 TIME 2:05.563 DELETED TRACK LIMITS AT T 10

CAR 33 TIME 2:10.537 DELETED TRACK LIMITS AT T 10

CAR 25 TIME 2:09.095 DELETED TRACK LIMITS AT T 10

CAR 19 TIME 2:13.927 DELETED TRACK LIMITS AT T 10

CAR 8 TIME 2:05.849 DELETED TRACK LIMITS AT T 10

CAR 63 TIME 2:06.514 DELETED TRACK LIMITS AT T 10

CAR 26 TIME 2:06.088 DELETED TRACK LIMITS AT T 10

CAR 1007 TIME 2:06.567 DELETED TRACK LIMITS AT T 10

Published at:....

Race Director:

Neus Santamaría Sanromà

DPB-0819-ESP/CAT
























Paul Ricard International GT Open Free Practice - 1 - 2 - 3 5.822 m. Combined Results



CAR 20 TIME 2:17.672 DELETED TRACK LIMITS AT T 10 CAR 20 TIME 2:05.860 DELETED TRACK LIMITS AT T 10 CAR 133 TIME 2:10.018 DELETED TRACK LIMITS AT T 10 CAR 786 TIME 2:27.339 DELETED TRACK LIMITS AT T 7 CAR 6 TIME 2:05.657 DELETED TRACK LIMITS AT T 10 CAR 61 TIME 2:08.903 DELETED TRACK LIMITS AT T 10 CAR 6 TIME 2:07.511 DELETED TRACK LIMITS AT T 7 CAR 63 TIME 2:06.742 DELETED TRACK LIMITS AT T 10 CAR 55 TIME 2:08.348 DELETED TRACK LIMITS AT T 10 CAR 88 TIME 2:12.626 DELETED TRACK LIMITS AT T 7 CAR 66 TIME 2:05.950 DELETED TRACK LIMITS AT T 10 CAR 38 TIME 2:08.358 DELETED TRACK LIMITS AT T 10 CAR 777 TIME 2:04.960 DELETED TRACK LIMITS AT T 7 CAR 99 TIME 2:23.251 DELETED TRACK LIMITS AT T 10 CAR 33 TIME 2:08.948 DELETED TRACK LIMITS AT T 10 CAR 54 TIME 2:07.987 DELETED TRACK LIMITS AT T 7 CAR 777 TIME 2:08.789 DELETED TRACK LIMITS AT T 10 CAR 38 TIME 2:07.984 DELETED TRACK LIMITS AT T 7 CAR 99 TIME 2:33.155 DELETED TRACK LIMITS AT T 7 CAR 786 TIME 2:07.066 DELETED TRACK LIMITS AT T 10 CAR 5 TIME 2:21.745 DELETED TRACK LIMITS AT T 7 CAR 38 TIME 2:08.179 DELETED TRACK LIMITS AT T 7 CAR 65 TIME 2:07.394 DELETED TRACK LIMITS AT T 7 CAR 8 TIME 2:05.346 DELETED TRACK LIMITS AT T 10 CAR 20 TIME 2:22.778 DELETED TRACK LIMITS AT T 7 CAR 11 TIME 2:10.815 DELETED TRACK LIMITS AT T 7 CAR 10 TIME 2:08.610 DELETED TRACK LIMITS AT T 10 CAR 911 TIME 2:07.265 DELETED TRACK LIMITS AT T7 CAR 17 TIME 2:06.953 DELETED TRACK LIMITS AT T 10 CAR 61 TIME 2:09.522 DELETED TRACK LIMITS AT T 10 CAR 777 TIME 2:04.169 DELETED TRACK LIMITS AT T 7 CAR 51 TIME 2:07.142 DELETED TRACK LIMITS AT T 10 CAR 65 TIME 2:04.656 DELETED TRACK LIMITS AT T 10 CAR 88 TIME 2:08.017 DELETED TRACK LIMITS AT T 7 CAR 66 CRASHED TO TYRE BARRIER T7 - DRIVER OK

Published at:....

Neus Santamaría Sanromà Race Director:

DPB-0819-ESP/CAT
























Paul Ricard
International GT Open
Free Practice - 1 - 2 - 3
Combined Results



Paul Ricard 5.822 h	
CAR 33 TIME 2:06.743 DE	ELETED TRACK LIMITS AT T 10
CAR 54 TIME 2:05.862 DE	ELETED TRACK LIMITS AT T 7
CAR 19 TIME 2:05.807 DE	ELETED TRACK LIMITS AT T 10
CAR 84 TIME 2:23.789 DE	ELETED TRACK LIMITS AT T 10
CAR 10 TIME 2:10.174 DE	ELETED TRACK LIMITS AT T 10
CAR 99 TIME 2:06.725 DE	ELETED TRACK LIMITS AT T 10
CAR 71 TIME 2:09.133 DE	ELETED TRACK LIMITS AT T 7
CAR 26 TIME 2:06.996 DE	ELETED TRACK LIMITS AT T 10
CAR 27 TIME 2:06.050 DE	ELETED TRACK LIMITS AT T 10
CAR 10 TIME 2:07.924 DE	ELETED TRACK LIMITS AT T 10
CAR 23 TIME 2:12.063 DE	ELETED TRACK LIMITS AT T 10
CAR 777 TIME 2:03.983 D	DELETED TRACK LIMITS AT T 10
CAR 65 TIME 2:04.488 DE	ELETED TRACK LIMITS AT T 7
CAR 66 TIME 2:09.391 DE	ELETED TRACK LIMITS AT T 10
CAR 84 TIME 2:28.039 DE	ELETED TRACK LIMITS AT T 10
CAR 91 TIME 2:32.410 DE	ELETED TRACK LIMITS AT T 7
CAR 61 TIME 2:06.439 DE	ELETED TRACK LIMITS AT T 10
CAR 10 TIME 2:10.981 DE	ELETED TRACK LIMITS AT T 7
CAR 84 TIME 2:07.361 DE	ELETED TRACK LIMITS AT T 10
CAR 19 TIME 2:06.965 DE	ELETED TRACK LIMITS AT T 10
CAR 91 TIME 2:07.410 DE	ELETED TRACK LIMITS AT T 7
CAR 61 TIME 2:08.199 DE	ELETED TRACK LIMITS AT T 7
CAR 55 TIME 2:10.217 DE	ELETED TRACK LIMITS AT T 10
CAR 1007 TIME 2:42.346	DELETED TRACK LIMITS AT T 10
CAR 38 TIME 2:06.478 DE	ELETED TRACK LIMITS AT T 10
CAR 27 TIME 2:05.966 DE	ELETED TRACK LIMITS AT T 10
CAR 786 TIME 2:31.751 D	DELETED TRACK LIMITS AT T 10
CAR 65 TIME 2:03.860 DE	ELETED TRACK LIMITS AT T 10
CAR 11 TIME 2:05.512 DE	ELETED TRACK LIMITS AT T 10
CAR 17 TIME 2:05.589 DE	ELETED TRACK LIMITS AT T 10
CAR 33 TIME 2:06.870 DE	ELETED TRACK LIMITS AT T 10
CAR 27 TIME 2:05.661 DE	ELETED TRACK LIMITS AT T 10
CAR 61 TIME 2:10.522 DE	ELETED TRACK LIMITS AT T 10
CAR 1007 TIME 2:32.985	DELETED TRACK LIMITS AT T 10
CAR 6 TIME 2:05.874 DEI	LETED TRACK LIMITS AT T 10

Published at:....

Race Director: Neus Santamaría Sanromà

DPB-0819-ESP/CAT






















Paul Ricard
International GT Open
Free Practice - 1 - 2 - 3
5.822 m. Combined Results



CAR 911 TIME 2:05.721 DELETED TRACK LIMITS AT T 10	
CAR 91 TIME 2:07.882 DELETED TRACK LIMITS AT T 10	
CAR 777 TIME 2:05.885 DELETED TRACK LIMITS AT T 10	
CAR 33 TIME 2:09.156 DELETED TRACK LIMITS AT T 10	
CAR 54 TIME 2:07.509 DELETED TRACK LIMITS AT T 10	
CAR 23 TIME 2:06.240 DELETED TRACK LIMITS AT T 10	
CAR 1007 TIME 2:14.408 DELETED TRACK LIMITS AT T 10	
CAR 10 TIME 2:15.314 DELETED TRACK LIMITS AT T 10	
CAR 19 TIME 2:08.062 DELETED TRACK LIMITS AT T 10	
CAR 63 TIME 2:05.723 DELETED TRACK LIMITS AT T 10	
CAR 65 TIME 2:03.850 DELETED TRACK LIMITS AT T 10	
CAR 6 TIME 2:05.377 DELETED TRACK LIMITS AT T 10	
CAR 23 TIME 2:05.801 DELETED TRACK LIMITS AT T 10	
CAR 33 TIME 2:07.941 DELETED TRACK LIMITS AT 10	
CAR 911 TIME 2:06.342 DELETED TRACK LIMITS AT T 10	
CAR 54 TIME 2:04.848 DELETED TRACK LIMITS AT T 10	
CAR 777 TIME 2:12.725 DELETED TRACK LIMITS AT T 10	
CAR 777 TIME 2:04.344 DELETED TRACK LIMITS AT T 10	
CAR 786 TIME 2:06.924 DELETED TRACK LIMITS AT T 10	
CAR 5 TIME 2:18.078 DELETED TRACK LIMITS AT T 7	
CAR 23 TIME 2:06.387 DELETED TRACK LIMITS AT T 10	
CAR 51 TIME 2:27.066 DELETED TRACK LIMITS AT T 10	
CAR 1007 TIME 2:11.343 DELETED TRACK LIMITS AT T 10	
CAR 19 TIME 2:06.193 DELETED TRACK LIMITS AT T 10	
CAR 5 TIME 2:13.296 DELETED TRACK LIMITS AT T 10	
CAR 133 TIME 3:40.660 DELETED TRACK LIMITS AT T 10	
CAR 6 TIME 2:04.987 DELETED TRACK LIMITS AT T 10	
CAR 26 TIME 2:10.252 DELETED TRACK LIMITS AT T 10	
CAR 1007 TIME 2:09.612 DELETED TRACK LIMITS AT T 10	
CAR 911 TIME 2:06.635 DELETED TRACK LIMITS AT T 10	
CAR 27 TIME 2:06.280 DELETED TRACK LIMITS AT T 10	
CAR 133 TIME 2:07.256 DELETED TRACK LIMITS AT T 10	
CAR 25 TIME 2:08.271 DELETED TRACK LIMITS AT T 7	
CAR 6 TIME 2:05.096 DELETED TRACK LIMITS AT T 10	
CAR 25 TIME 2:24.851 DELETED TRACK LIMITS AT T 10	

Published at:....

Race Director: Neus Santamaría Sanromà

DPB-0819-ESP/CAT

Timekeeper: Luis García
JOB-1605-ESP/M




















Paul Ricard
International GT Open
Free Practice - 1 - 2 - 3



5.822 m. Combined Results CAR 17 TIME 2:08.629 DELETED TRACK LIMITS AT T 7 CAR 911 TIME 2:12.534 DELETED TRACK LIMITS AT T 10 CAR 38 TIME 2:12.424 DELETED TRACK LIMITS AT T 10 CAR 91 TIME 2:11.511 DELETED TRACK LIMITS AT T 7 CAR 33 TIME 2:09.589 DELETED TRACK LIMITS AT T 10 CAR 84 TIME 2:08.086 DELETED TRACK LIMITS AT T7 CAR 8 TIME 2:08.855 DELETED TRACK LIMITS AT T 7 CAR 786 TIME 2:06.987 DELETED TRACK LIMITS AT T 10 CAR 133 TIME 2:09.450 DELETED TRACK LIMITS AT T.7 CAR 69 TIME 2:04.510 DELETED TRACK LIMITS AT T 10 CAR 17 TIME 2:04.646 DELETED TRACK LIMITS AT T 10 CAR 5 TIME 2:16.337 DELETED TRACK LIMITS AT T 7 CAR 25 TIME 2:09.505 DELETED TRACK LIMITS AT T 10 CAR 51 TIME 2:06.976 DELETED TRACK LIMITS AT T 10 CAR 5 TIME 2:14.945 DELETED TRACK LIMITS AT T 7 CAR 17 TIME 2:04.678 DELETED TRACK LIMITS AT T 7 CAR 26 TIME 2:09.504 DELETED TRACK LIMITS AT T 10 CAR 38 TIME 2:05.844 DELETED TRACK LIMITS AT T 7 CAR 23 TIME 2:06.063 DELETED TRACK LIMITS AT T 7 CAR 69 TIME 2:08.123 DELETED TRACK LIMITS AT T 10 CAR 61 TIME 2:07.486 DELETED TRACK LIMITS AT T 10 CAR 99 TIME 2:07.353 DELETED TRACK LIMITS AT T 10 CAR 33 TIME 2:08.171 DELETED TRACK LIMITS AT T 10 CAR 55 TIME 2:08.232 DELETED TRACK LIMITS AT T 10 CAR 777 TIME 3:12.766 DELETED TRACK LIMITS AT T7 CAR 63 TIME 2:05.532 DELETED TRACK LIMITS AT T 10 CAR 25 TIME 2:11.894 DELETED TRACK LIMITS AT 10 CAR 8 TIME 2:07.048 DELETED TRACK LIMITS AT T 7 CAR 54 TIME 2:06.484 DELETED TRACK LIMITS AT T 10 CAR 911 TIME 2:20.760 DELETED TRACK LIMITS AT T 10 CAR 91 TIME 2:18.465 DELETED TRACK LIMITS AT T 7 CAR 786 TIME 2:06.771 DELETED TRACK LIMITS AT T 10 CAR 5 TIME 2:15.465 DELETED TRACK LIMITS AT T 7

Published at:....

Race Director: Neus Santamaría Sanromà

CAR 27 TIME 2:22.692 DELETED TRACK LIMITS AT T 7
CAR 777 TIME 2:32.065 DELETED TRACK LIMITS AT T 7

DPB-0819-ESP/CAT











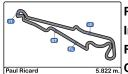












Paul Ricard
International GT Open
Free Practice - 1 - 2 - 3
5.522 m. Combined Results



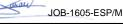
CAR 88 TIME 2:07.172 DELETED TRACK LIMITS AT T 10 CAR 10 TIME 2:15.207 DELETED TRACK LIMITS AT T 7 CAR 38 TIME 2:05.358 DELETED TRACK LIMITS AT T 7 CAR 25 TIME 2:06.366 DELETED TRACK LIMITS AT T 7 CAR 786 TIME 2:09.003 DELETED TRACK LIMITS AT T 10 CAR 10 TIME 2:10.494 DELETED TRACK LIMITS AT T 7 CAR 911 TIME 2:04.709 DELETED TRACK LIMITS AT T 7 CAR 38 TIME 2:05.990 DELETED TRACK LIMITS AT T 10 CAR 61 TIME 2:28.378 DELETED TRACK LIMITS AT T 10 CAR 10 TIME 2:10.401 DELETED TRACK LIMITS AT T 7 CAR 38 TIME 2:05.990 DELETED TRACK LIMITS AT T 10 CAR 11 TIME 2:11.106 DELETED TRACK LIMITS AT T 10 CAR 5 TIME 2:16.084 DELETED TRACK LIMITS AT T 7 CAR 10 TIME 2:08.113 DELETED TRACK LIMITS AT T 10 CAR 33 TIME 2:08.145 DELETED TRACK LIMITS AT T 10 CAR 786 TIME 2:05.532 DELETED TRACK LIMITS AT T 10 CAR 99 TIME 2:05.873 DELETED TRACK LIMITS AT T 10 CAR 38 TIME 2:04.906 DELETED TRACK LIMITS AT T 10 CAR 8 TIME 2:11.827 DELETED TRACK LIMITS AT T 7 CAR 786 TIME 2:08.472 DELETED TRACK LIMITS AT T 10 CAR 27 TIME 2:32.949 DELETED TRACK LIMITS AT T 10 CAR 5 TIME 2:14.942 DELETED TRACK LIMITS AT T 7 CAR 66 TIME 2:06.135 DELETED TRACK LIMITS AT T 10 CAR 786 TIME 2:05.991 DELETED TRACK LIMITS AT T 10 CAR 19 TIME 2:06.965 DELETED TRACK LIMITS AT T 10 CAR 786 TIME 2:11.052 DELETED TRACK LIMITS AT T 10 CAR 71 TIME 2:44.975 DELETED TRACK LIMITS AT T 10 CAR 84 TIME 2:06.732 DELETED TRACK LIMITS AT T 10 CAR 133 TIME 2:07.201 DELETED TRACK LIMITS AT T10 CAR 133 TIME 2:10.645 DELETED TRACK LIMITS AT T 10 CAR 65 TIME 2:03.757 DELETED TRACK LIMITS AT T 10 CAR 71 TIME 2:07.951 DELETED TRACK LIMITS AT T 10 CAR 33 TIME 2:22.946 DELETED TRACK LIMITS AT T 10 CAR 911 TIME 2:05.271 DELETED TRACK LIMITS AT T 10 CAR 33 TIME 2:14.280 DELETED TRACK LIMITS AT T 10

Published at:....

Race Director: Neus Santamaría Sanromà

DPB-0819-ESP/CAT

Timekeeper: Luis García






















Paul Ricard
International GT Open
Free Practice - 1 - 2 - 3



Paul Ricard	5.822 m. Combined Results
CAR 777 TIME 2:08	.850 DELETED TRACK LIMITS AT T 10
CAR 27 TIME 2:05.9	212 DELETED TRACK LIMITS AT T 10
CAR 23 TIME 2:26.2	282 DELETED TRACK LIMITS AT T 10
CAR 51 TIME 2:05.3	312 DELETED TRACK LIMITS AT T 7
CAR 61 TIME 2:07.3	398 DELETED TRACK LIMITS AT T 10
CAR 19 TIME 2:08.4	485 DELETED TRACK LIMITS AT T 10
CAR 69 TIME 2:08.8	319 DELETED TRACK LIMITS AT T 10
CAR 33 TIME 2:06.8	334 DELETED TRACK LIMITS AT T 10
CAR 51 TIME 2:06.0	095 DELETED TRACK LIMITS AT T 10
CAR 91 TIME 2:11.6	554 DELETED TRACK LIMITS AT T 10
CAR 133 TIME 2:05	.794 DELETED TRACK LIMITS AT T 10
CAR 911 TIME 2:23	.193 DELETED TRACK LIMITS AT T 10
CAR 6 TIME 2:05.51	16 DELETED TRACK LIMITS AT T 10
CAR 133 TIME 2:13	.777 DELETED TRACK LIMITS AT T 10 ***
CAR 11 TIME 2:04.8	350 DELETED TRACK LIMITS AT T 10
CAR 25 TIME 2:52.2	293 DELETED TRACK LIMITS AT T 10
CAR 91 TIME 2:22.7	732 DELETED TRACK LIMITS AT T 10
CAR 786 TIME 2:07	.348 DELETED TRACK LIMITS AT T 10
CAR 777 TIME 2:07	.979 DELETED TRACK LIMITS AT T 10
CAR 65 TIME 2:03.8	399 DELETED TRACK LIMITS AT T 10
CAR 133 TIME 2:06	.816 DELETED TRACK LIMITS AT T 10
CAR 84 TIME 2:11.4	146 DELETED TRACK LIMITS AT T 10
CAR 71 TIME 2:07.6	524 DELETED TRACK LIMITS AT T 10
CAR 27 TIME 2:04.9	982 DELETED TRACK LIMITS AT T 10
CAR 5 TIME 2:05.42	27 DELETED TRACK LIMITS AT T 10
CAR 5 TIME 2:30.30	06 DELETED TRACK LIMITS AT T 10
CAR 69 TIME 2:27.5	569 DELETED TRACK LIMITS AT T 10
CAR 777 TIME 2:06	.760 DELETED TRACK LIMITS AT T 10
CAR 65 TIME 2:04.8	307 DELETED TRACK LIMITS AT T 10
CAR 23 TIME 2:06.2	291 DELETED TRACK LIMITS AT T 10
CAR 51 TIME 2:07.3	395 DELETED TRACK LIMITS AT T 10
CAR 20 TIME 2:07.9	985 DELETED TRACK LIMITS AT T 10
CAR 1007 TIME 2:1	5.334 DELETED TRACK LIMITS AT T 10
CAR 11 TIME 2:05.5	553 DELETED TRACK LIMITS AT T 10
CAR 786 TIME 2:25	.281 DELETED TRACK LIMITS AT T 10

Published at:....

Race Director: Neus Santamaría Sanromà

DPB-0819-ESP/CAT
























Paul Ricard
International GT Open
Free Practice - 1 - 2 - 3
Combined Results

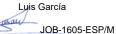


CAR 63 TIME 2:12.807 DELETED TRACK LIMITS AT T 10
CAR 777 TIME 2:14.380 DELETED TRACK LIMITS AT T 7
CAR 786 TIME 2:18.100 DELETED TRACK LIMITS AT T 10
CAR 23 TIME 2:20.696 DELETED TRACK LIMITS AT T 7
CAR 133 TIME 2:07.628 DELETED TRACK LIMITS AT T 10
CAR 8 TIME 2:07.577 DELETED TRACK LIMITS AT T 7
CAR 27 TIME 2:08.878 DELETED TRACK LIMITS AT T 10
CAR 65 TIME 2:11.809 DELETED TRACK LIMITS AT T 10
CAR 99 TIME 2:22.919 DELETED TRACK LIMITS AT T 10
CAR 33 TIME 2:08.925 DELETED TRACK LIMITS AT T 10
CAR 69 TIME 2:04.812 DELETED TRACK LIMITS AT T 10
CAR 133 TIME 2:09.974 DELETED TRACK LIMITS AT T 10
CAR 23 TIME 2:05.504 DELETED TRACK LIMITS AT T 10
CAR 38 TIME 2:08.961 DELETED TRACK LIMITS AT T 10
CAR 26 TIME 2:07.931 DELETED TRACK LIMITS AT T 10
CAR 19 TIME 2:07.029 DELETED TRACK LIMITS AT T 10
CAR 19 TIME 2:05.977 DELETED TRACK LIMITS AT T 10
CAR 27 TIME 2:22.784 DELETED TRACK LIMITS AT T 10
CAR 8 TIME 2:25.830 DELETED TRACK LIMITS AT T 10
CAR 786 TIME 2:07.737 DELETED TRACK LIMITS AT T 10
CAR 911 TIME 2:07.844 DELETED TRACK LIMITS AT T 10
CAR 1007 TIME 2:14.921 DELETED TRACK LIMITS AT T 10
CAR 33 TIME 2:11.697 DELETED TRACK LIMITS AT T 10
CAR 17 TIME 2:04.936 DELETED TRACK LIMITS AT T 10
CAR 11 TIME 2:12.216 DELETED TRACK LIMITS AT T 10
CAR 84 TIME 2:09.675 DELETED TRACK LIMITS AT T 7
CAR 88 TIME 2:06.202 DELETED TRACK LIMITS AT T 10
CAR 84 TIME 2:09.520 DELETED TRACK LIMITS AT T 7
CAR 54 TIME 2:12.876 DELETED TRACK LIMITS AT T 10
CAR 27 TIME 2:04.996 DELETED TRACK LIMITS AT T 10
CAR 786 TIME 2:07.749 DELETED TRACK LIMITS AT T 10
CAR 99 TIME 2:05.436 DELETED TRACK LIMITS AT T 10
CAR 91 TIME 2:25.925 DELETED TRACK LIMITS AT T 10
CAR 25 TIME 2:06.964 DELETED TRACK LIMITS AT T 10
CAR 133 TIME 2:06.504 DELETED TRACK LIMITS AT T 10

Published at:....

Race Director: Neus Santamaría Sanromà

DPB-0819-ESP/CAT









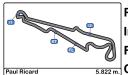












Paul Ricard
International GT Open
Free Practice - 1 - 2 - 3



5.822 m. Combined Results CAR 786 TIME 2:09.255 DELETED TRACK LIMITS AT T 10 CAR 27 TIME 2:04.789 DELETED TRACK LIMITS AT T 10 CAR 51 TIME 2:04.963 DELETED TRACK LIMITS AT T 10 CAR 8 TIME 2:07.150 DELETED TRACK LIMITS AT T 10 CAR 10 TIME 2:07.798 DELETED TRACK LIMITS AT T 10 CAR 911 TIME 2:06.283 DELETED TRACK LIMITS AT T7 CAR 69 TIME 2:04.593 DELETED TRACK LIMITS AT T 10 CAR 5 TIME 2:21.745 DELETED TRACK LIMITS AT T 7 CAR 38 TIME 2:10.476 DELETED TRACK LIMITS AT T 10 CAR 8 TIME 2:06.494 DELETED TRACK LIMITS AT T 7 CAR 25 TIME 2:06.772 DELETED TRACK LIMITS AT T 10 CAR 786 TIME 2:05.626 DELETED TRACK LIMITS AT T 7 CAR 84 TIME 2:08.964 DELETED TRACK LIMITS AT T 10 CAR 65 TIME 2:07.073 DELETED TRACK LIMITS AT T 7 CAR 8 TIME 2:06.017 DELETED TRACK LIMITS AT T 10 CAR 8 TIME 2:10.861 DELETED TRACK LIMITS AT T 7 CAR 51 TIME 2:04.938 DELETED TRACK LIMITS AT T 10 CAR 69 TIME 2:05.189 DELETED TRACK LIMITS AT T 10 CAR 911 TIME 2:05.671 DELETED TRACK LIMITS AT T 10 CAR 26 TIME 2:06.452 DELETED TRACK LIMITS AT T 10 CAR 25 TIME 2:07.330 DELETED TRACK LIMITS AT T 10 CAR 20 TIME 2:07.758 DELETED TRACK LIMITS AT T 10 CAR 69 TIME 2:04.365 DELETED TRACK LIMITS AT T 10 CAR 33 TIME 2:11.565 DELETED TRACK LIMITS AT T 10 CAR 55 TIME 2:07.400 DELETED TRACK LIMITS AT T 10 CAR 17 TIME 2:05.737 DELETED TRACK LIMITS AT T 10 CAR 33 TIME 2:06.840 DELETED TRACK LIMITS AT T 10 CAR 133 TIME 2:07.293 DELETED TRACK LIMITS AT T 10 CAR 786 TIME 2:06.429 DELETED TRACK LIMITS AT T 10 CAR 27 TIME 2:04.788 DELETED TRACK LIMITS AT T 10 CAR 99 TIME 2:26.482 DELETED TRACK LIMITS AT T 10

Published at:....

Race Director: Neus Santamaría Sanromà

CAR 99 TIME 2:05.255 DELETED TRACK LIMITS AT T 10 CAR 61 TIME 2:09.056 DELETED TRACK LIMITS AT T 10 CAR 65 TIME 2:07.528 DELETED TRACK LIMITS AT T 10 CAR 17 TIME 2:04.215 DELETED TRACK LIMITS AT T 10

DPB-0819-ESP/CAT


























Paul Ricard
International GT Open
Free Practice - 1 - 2 - 3
5.522 m. Combined Results



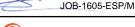
CAR 20 TIME 2:06.783 DELETED TRACK LIMITS AT T 10 CAR 51 TIME 2:04.239 DELETED TRACK LIMITS AT T 10 CAR 911 TIME 2:05.739 DELETED TRACK LIMITS AT T 10 CAR 33 TIME 2:06.062 DELETED TRACK LIMITS AT T 10 CAR 38 TIME 2:10.384 DELETED TRACK LIMITS AT T 10 CAR 786 TIME 2:07.100 DELETED TRACK LIMITS AT T 10 CAR 17 TIME 2:04.684 DELETED TRACK LIMITS AT T 10 CAR 8 TIME 2:06.106 DELETED TRACK LIMITS AT T 10 CAR 10 TIME 2:09.156 DELETED TRACK LIMITS AT T 10 CAR 911 TIME 2:05.822 DELETED TRACK LIMITS AT T 10 CAR 1007 TIME 2:15.517 DELETED TRACK LIMITS AT T 10 CAR 25 TIME 2:06.572 DELETED TRACK LIMITS AT T 10 CAR 777 TIME 2:08.354 DELETED TRACK LIMITS AT T 10 CAR 88 TIME 2:05.128 DELETED TRACK LIMITS AT T 10 CAR 63 TIME 2:12.506 DELETED TRACK LIMITS AT T 10 CAR 91 TIME 2:37.669 DELETED TRACK LIMITS AT T 10 CAR 133 TIME 2:13.545 DELETED TRACK LIMITS AT T 10 CAR 65 TIME 2:05.963 DELETED TRACK LIMITS AT T 10 CAR 99 TIME 2:05.435 DELETED TRACK LIMITS AT T 10 CAR 786 TIME 2:07.425 DELETED TRACK LIMITS AT T 10 CAR 61 TIME 2:13.008 DELETED TRACK LIMITS AT T 10 CAR 20 TIME 2:05.426 DELETED TRACK LIMITS AT T 10 CAR 26 TIME 2:13.779 DELETED TRACK LIMITS AT T 10 CAR 99 TIME 2:06.421 DELETED TRACK LIMITS AT T 10 CAR 20 TIME 2:16.003 DELETED TRACK LIMITS AT T 10 CAR 8 TIME 2:05.621 DELETED TRACK LIMITS AT T 10 CAR 63 TIME 2:07.577 DELETED TRACK LIMITS AT T 7 CAR 17 TIME 2:06.733 DELETED TRACK LIMITS AT T 10 CAR 6 TIME 2:13.105 DELETED TRACK LIMITS AT T 7 CAR 54 TIME 2:07.361 DELETED TRACK LIMITS AT T 10 CAR 23 TIME 2:08.744 DELETED TRACK LIMITS AT T 7 CAR 63 TIME 2:11.687 DELETED TRACK LIMITS AT T 10 CAR 51 TIME 2:08.617 DELETED TRACK LIMITS AT T 7 CAR 19 TIME 2:09.814 DELETED TRACK LIMITS AT T 7 CAR 911 TIME 2:26.086 DELETED TRACK LIMITS AT T 10

Published at:....

Race Director: Neus Santamaría Sanromà

DPB-0819-ESP/CAT

Timekeeper: Luis García






















Paul Ricard en 3



	International GT Ope
	Free Practice - 1 - 2 -
Paul Ricard 5.822 m	Combined Results

CAR 69 TIME 2:08.031 DELETED TRACK LIMITS AT T 10 CAR 91 TIME 2:05.986 DELETED TRACK LIMITS AT T 10 CAR 84 TIME 2:11.303 DELETED TRACK LIMITS AT T 7 CAR 1007 TIME 2:22.072 DELETED TRACK LIMITS AT T 7 CAR 69 TIME 2:06.861 DELETED TRACK LIMITS AT T 7 CAR 51 TIME 2:07.659 DELETED TRACK LIMITS AT T 10 CAR 63 TIME 2:06.409 DELETED TRACK LIMITS AT T 10 CAR 133 TIME 2:10.071 DELETED TRACK LIMITS AT T 10 CAR 20 TIME 2:06.637 DELETED TRACK LIMITS AT T 10 CAR 23 TIME 2:05.310 DELETED TRACK LIMITS AT T 10 CAR 99 TIME 2:08.006 DELETED TRACK LIMITS AT T 10 CAR 911 TIME 2:06.127 DELETED TRACK LIMITS AT T 10 CAR 33 TIME 2:10.515 DELETED TRACK LIMITS AT T 10 CAR 51 TIME 2:07.783 DELETED TRACK LIMITS AT T 10 CAR 63 TIME 2:07.601 DELETED TRACK LIMITS AT T 10 CAR 23 TIME 2:06.473 DELETED TRACK LIMITS AT T 10 CAR 911 TIME 2:06.273 DELETED TRACK LIMITS AT T 10 CAR 69 TIME 2:08.464 DELETED TRACK LIMITS AT T 10 CAR 5 TIME 2:18.685 DELETED TRACK LIMITS AT T 7 CAR 33 TIME 2:10.945 DELETED TRACK LIMITS AT T 7 CAR 17 TIME 2:05.435 DELETED TRACK LIMITS AT T 7 CAR 23 TIME 2:10.118 DELETED TRACK LIMITS AT T 7 CAR 69 TIME 2:06.415 DELETED TRACK LIMITS AT T 7 CAR 84 TIME 2:09.185 DELETED TRACK LIMITS AT T 7 CAR 38 TIME 2:17.076 DELETED TRACK LIMITS AT T 7 CAR 786 TIME 2:08.376 DELETED TRACK LIMITS AT T 7 CAR 10 TIME 2:08.474 DELETED TRACK LIMITS AT T 10 CAR 63 TIME 2:06.225 DELETED TRACK LIMITS AT T 10 CAR 99 TIME 2:09.076 DELETED TRACK LIMITS AT T 10 CAR 63 TIME 2:09.162 DELETED TRACK LIMITS AT T 10 CAR 51 TIME 2:11.940 DELETED TRACK LIMITS AT T 10 CAR 19 TIME 2:09.165 DELETED TRACK LIMITS AT T 10 CAR 66 TIME 2:11.130 DELETED TRACK LIMITS AT T 10 CAR 911 TIME 2:07.591 DELETED TRACK LIMITS AT T 10 CAR 69 TIME 2:09.583 DELETED TRACK LIMITS AT T 10

Published at:....

Race Director: Neus Santamaría Sanromà

DPB-0819-ESP/CAT


























Paul Ricard International GT Open



		Free Practice - 1 - 2 -
	Paul Ricard 5.822 m.	Combined Results
CAR 777 TIME 2:06.277 DELETED TRACK LIMITS AT		
	CAR 10 TIME 2:07.149 DEL	ETED TRACK LIMITS AT T
	OAD 47 TIME 0:04 700 DEL	ETED TO A CIVIL MAITO AT TA

10 10 CAR 17 TIME 2:04.766 DELETED TRACK LIMITS AT T 10 CAR 63 TIME 2:09.270 DELETED TRACK LIMITS AT T 10 CAR 51 TIME 2:06.718 DELETED TRACK LIMITS AT T 10 CAR 19 TIME 2:07.966 DELETED TRACK LIMITS AT T 10 CAR 69 TIME 2:06.023 DELETED TRACK LIMITS AT T 10 CAR 84 TIME 2:08.654 DELETED TRACK LIMITS AT T 10 CAR 71 TIME 2:09.042 DELETED TRACK LIMITS AT T 7 CAR 5 TIME 2:18.874 DELETED TRACK LIMITS AT T 7 CAR 66 TIME 2:09.137 DELETED TRACK LIMITS AT T 7 CAR 23 TIME 2:28.430 DELETED TRACK LIMITS AT T 10 CAR 17 TIME 2:05.546 DELETED TRACK LIMITS AT T 10 CAR 33 TIME 2:10.238 DELETED TRACK LIMITS AT T 10 CAR 51 TIME 2:07.083 DELETED TRACK LIMITS AT T 10 CAR 63 TIME 2:06.284 DELETED TRACK LIMITS AT T 10 CAR 19 TIME 2:07.757 DELETED TRACK LIMITS AT T 10 CAR 23 TIME 2:03.481 DELETED TRACK LIMITS AT T 10 CAR 23 TIME 2:03.057 DELETED TRACK LIMITS AT T 10 CAR 65 TIME 2:04.040 DELETED TRACK LIMITS AT T 10

Published at:....

Race Director: Neus Santamaría Sanromà

DPB-0819-ESP/CAT



















